KASE WEEKLY

January 23–27 2023

KASE NEWS

- TGS Saryarqa excluded from list of audit organizations recognized by KASE at company's initiative.
- KASE launches trades in repo transactions for 14 and 30 days with settlements in US dollars.
- Green international bonds <u>XS2251962903</u> (ASDBe4) of the Asian Development Bank, bonds <u>KZ2C00008019</u> (KFUSb34) of Kazakhstan Sustainability Fund JSC, bonds <u>KZ2C00009199</u> (KZAPb3) of NAC Kazatomprom JSC and bonds <u>KZ2C00003036</u> (CSBNb17) of Kaspi Bank JSC removed from KASE official list due to expiration of circulation.
- Common shares <u>KZ1C00000728</u> (KZBG) of Kazburgaz JSC on the initiative of the issuer, international bonds <u>US465410CA47</u> (IT_01_2602) of the Italian Republic on the initiative of the admittance initiator, bonds <u>KZAE00000015</u> (ALK024_001) of Almaty akimdik were excluded from KASE official list due to their early redemption.
- Trading in common shares <u>US1729674242</u> (C_KZ) of Citigroup Inc., <u>US0255371017</u> (AEP_KZ) of American Electric Power Company, Inc. and <u>US8552441094</u> (SBUX_KZ) of Starbucks Corporation suspended on KASE.
- Trades in common shares US1491231015 (CAT_KZ) of Caterpillar were resumed at KASE.
- Bonds of 10 titles are included in the GS basket without the CCP.
- Bonds KZ2P00009186 (MFKTb3) of MFO "Credit Time" LLP were switched to trading mode in "clean" prices.

ISSUER NEWS AND ANNOUNCEMENTS

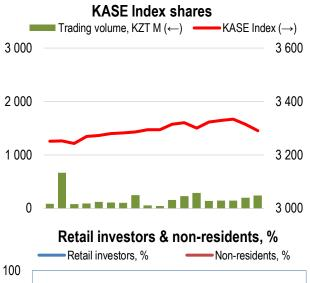
- The Ministry of Finance of Kazakhstan placed on KASE 96.3 mln MEOKAM-24 of issue 87 (<u>KZK200000745</u>, MOM024_0087), 50.9 mln MEUKAM-96 of issue 11 (<u>KZKD00001095</u>, MUM096_0011), 10.0 mln MEUKAM-144 of the ninth issue (<u>KZKD00001178</u>, MUM144_0009) and 10.0 million MEUKAM-240 of the second issue (<u>KZKD00000741</u>, MUM240_0002).
- The Asian Development Bank raised KZT8.9 bn on KASE through subscription by placing "green" international bonds XS2571803019 (ASDBe13) with a yield to maturity of 16.65 % per annum.
- Kazakhstan Sustainability Fund JSC raised KZT20.0 bn on KASE by placing bonds <u>KZ2C00008936</u> (KFUSb47) μ <u>KZ2C00008944</u> (KFUSb48).
- NOSTRUM OIL & GAS PLC announces proposed postponement of the settlement scheme extension date.
- NAC Kazatomprom JSC announces the extension of subsoil use contracts for two subsidiaries.
- NAC Kazatomprom JSC announces its operating results for the fourth quarter and 12 months of 2022.
- KazTransOil JSC announces the fulfillment of planned indicators for oil transportation for 2022.
- NOSTRUM OIL & GAS PLC provides operating results for the year ended 31 December 2022.

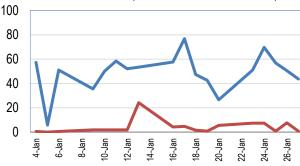
EQUITIES MARKET



27.01.2023			Tr	ends (%
KASE Index		-0,3	1,8	
First class of liquidity	Price		Δ7D	Δ1Ν
Meta Platforms, Inc.	147,60		8,2	23,5
Advanced Micro Devices, Inc.	73,09		6,1	12,7
Apple Inc.	142,57		4,9	7,0
Freedom Holding Corp.	64,70		2,8	11,6
АО "Банк ЦентрКредит"	384,19		2,5	10,7
АО "Казахтелеком"	29 335,00		1,7	3,7
АО "НК "КазМунайГаз"	9 690,00		1,0	2,0
АО "Кселл"	1 740,00		0,6	2,4
АО "Банк ЦентрКредит"	630,99		0,5	- 0,0
АО "НАК "Казатомпром""	14 130,00		0,2	10,1
American Airlines	17,89		0,1	13,2
AO Kaspi.kz	33 350,01		0,0	0,5
AO "KEGOC"	1 615,09	-	0,1	0,9
Ford Motor Company	13,92	-	0,1	- 11,9
АО "КазТрансОйл"	714,90	-	0,7	- 3,4
AO "KM GOLD"	173,20	-	1,0	- 1,0
Yandex N.V.	11 100,00	-	1,8	- 15,9
АО "Баян Сулу"	425,00	-	2,7	42,3
АО "БАСТ"	10 000,00	-	3,1	- 4,8
NOSTRUM OIL & GAS PLC	23,09	-	3,6	- 7,8
АО "Народный банк Казахстана"	122,98	-	3,9	- 3,9
AO "ForteBank"	4,33	-	4,0	19,9
Intel Corporation	27,23	-	5,0	2,9

Note: Index stocks are highlighted in green





On January 18, 2023, Kazakhstan Stock Exchange (KASE) held a press conference on results of the exchange market's operation in 2022.

The total volume of trading on KASE in 2022 amounted to 261.6 trillion tenge having increased by 50.0 %, or 87.2 trillion tenge, relative to 2021.

In 2022 the amount of equity trading on Kazakhstan Stock Exchange made up KZT307.3 bn having decreased by 27.3 % YoY.

The volume of trading in corporate bonds on Kazakhstan Stock Exchange made up KZT2,488.8 bn, having increased by 25.6 % YoY.

In 2022 the volume of trades in government securities (GS) on KASE (excluding the repo market transactions deals) made up KZT6,004.3 bn, increasing by 67.9 % YoY.

The volume of trades in investment funds' securities on Kazakhstan Stock Exchange made up KZT8.8 bn decreasing by 76.8 % YoY.

In 2022, the amount of trading in the foreign currencies spot market of Kazakhstan Stock Exchange made up KZT20,798.1 bn increasing by 33.6 % YoY.

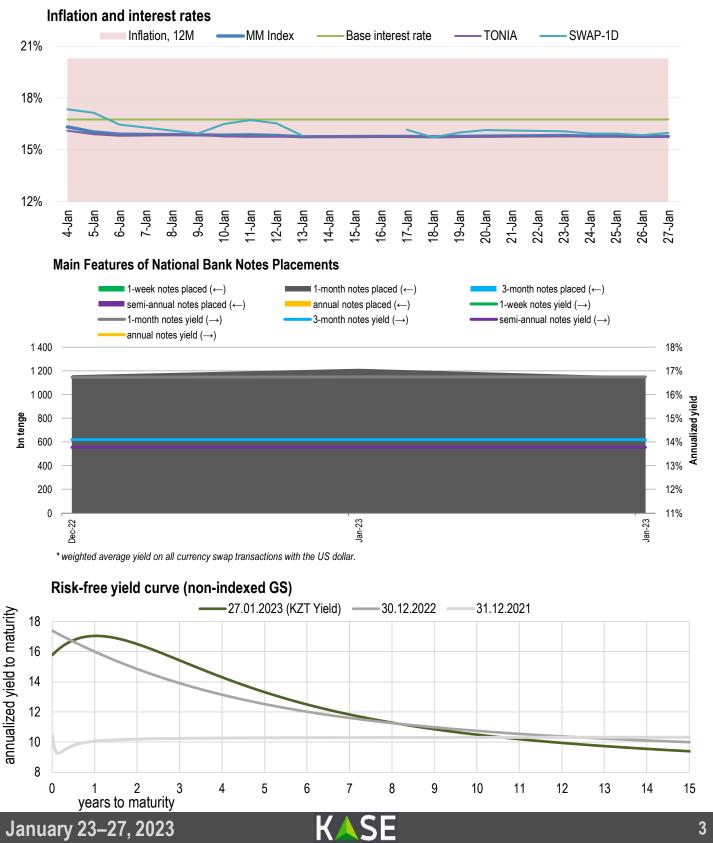
The weighted average KZT/USD exchange rate calculated on all exchange deals for the period from January 5, 2022 to December 31, 2022, made KZT461.75 per US dollar.

In 2022, the volume of trading on the money market of Kazakhstan Stock Exchange, including the repo transactions market and currency swap market, reached KZT231,834.4 bn increasing by 51.9 % YoY.



GLOBAL MARKETS

The yield of one-day REPO transactions with government securities (GS) (TONIA) from January 20 to 27 did not change and amounted to 15.76 % per annum. The rate of borrowing the tenge secured by US dollars for a period of one day (SWAP-1D (USD)) in the period under review decreased from 16.14 % to 15.99 %.



MONEY MARKET

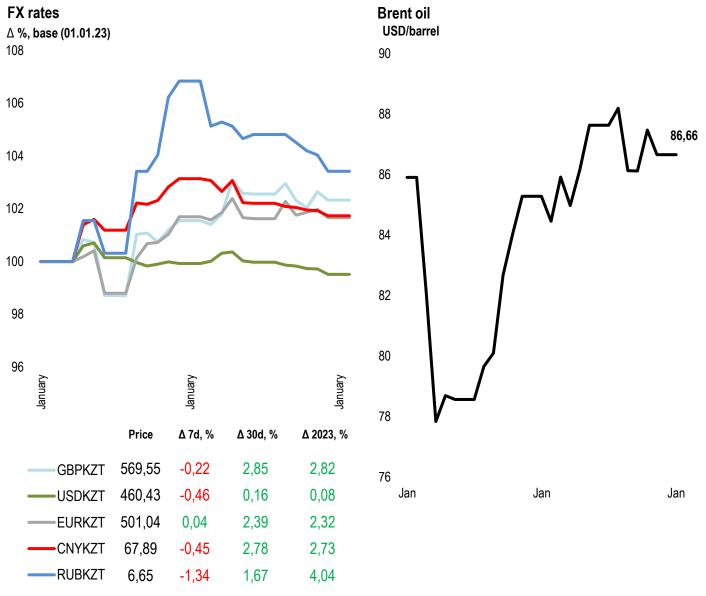
FX MARKET



As a result of trades on January 27, the market rate of the tenge amounted to 460.43 tenge per US dollar, having strengthened by 0.5 % over the week (from 462.55). A number of significant events took place on the foreign exchange market from January 20 to January 27, 2023. Thus, according to the US Department of Commerce, the country's GDP grew over the last three months of 2022 by 2.9 % year on year. At the same time, US Federal Reserve Chairman Jerome Powell singled out the dynamics of wages among the main reasons for the increase in prices for services and a key factor in the inflation forecast. An encouraging sign for the Fed was a sharp slowdown in wage growth in December, with average annual wage growth of 7.3 % compared to 7.6 % in the previous month. The unemployment rate remains at a historically low level of 3.7 %. The above factors led to multidirectional dynamics of currencies in emerging markets.

The dynamics of the exchange rates of developing countries against the US dollar was as follows:

- the Brazilian real strengthened by 1.9 % (from 5.21 to 5.11) against the background of foreign capital inflows in the face of declining yields of developed countries' bonds;
- the Indonesian rupiah strengthened by 0.6 % (from 15,075 to 14,986) amid increased risk appetite among investors;
- the Mexican peso appreciated by 0.5 % (from 18.87 to 18.77) against the background of rising global risk sentiment;
- the Turkish lira weakened by 0.2 % (from 18.77 to 18.81). Governor Sahap Cavcioglu said that the inflation in Turkey should settle at 22.3 % this year and slow down to 8.8 % in 2024;
- the South African rand weakened by 0.4 % (from 17.13 to 17.19), despite the Central Bank's increase in the key rate by 25 b.p. to 7.25 %;
- the Indian rupee weakened by 0.5 % (from 81.13 to 81.52) amid growing demand from importers;
- The Russian ruble weakened by 0.9 % (from 68.83 to 69.46) against the background of the end of the tax period in January.



Note: The chart and the table are based on the official market rates of the NBK. NBK rates may differ from KASE rates.



	QUITIES ARKET	MONEY MARKET			FX	MARKET				OBAL RKETS	•		
Glob	al indices						Commoditie	es market			Januar	y 27, 2023	
Name		Value			end %	Futures	Name		Price		end %		
			7D	1M	1Y	7D		;		7D	1M	1Y	
	S&P 500	4 070,56	2,5	7,6	-5,9	2,4	Oil (Brent)		86,66	-1,1	4,1	-3,0	
	Dow Jones	33 978,08	1,8	3,4	-0,5	1,7	Oil (WTI)		79,68	-2,0	0,9	-8,0	
	RTS MICEX	992,37 2 285,53	<mark>0,0</mark> 0,0	<mark>6,3</mark> 0,0	- <mark>29,1</mark> 0,0	0,3 0,3	Natural gas		3,11	-2,0	-34,0	-50,4	
	Hang Seng	2 205,55 22 688,90	0,0 2,9	0,0 14,0	0,0 -4,7	0,3 3,1	Copper		422,25	-0,7	10,2	-4,5	
	SS CSI 300	4 181,53	0,0	8,0	-9,5	-0,3	lron		871,00	0,0	4,1	12,7	
	Euro Stoxx 50	4 178,01	1,4	9,7	-0,2	1,4	Gold		1 928,04	0,1	6,9	7,6	
	FTSEuroFirst	4 825,50	0,6	7,0	0,6	0,6	Silver		23,62	-1,3	-0,2	4,2	
*	FTSE 100	7 765,15	-0,1	3,6	2,8	-0,2	Wheat		750,00	1,1	-4,5	-3,5	
	KASE	3 290,47	-0,3	1,8	-6,2								
Calendar of economic events							Currency	For	recast	Pr	revious		
30.01	German GDP (<u>QoQ) (Q4)</u>						EUR	0).0 %		0.4 %	
31.01	Manufacturing PMI (Jan)							CNY	4	49.8		47.0	
01.02	2 <u>Consumer Price Index (CPI) (YoY) (Jan)</u>							EUR	9	9.1 %		9.2 %	
01.02	ISM Manufactur	<u>ring PMI (Jan</u>	<u>1)</u>					USD	4	48.0		48.4	
01.02	Fed rate decision	<u>on</u>						USD	4.	.75 %		4.50 %	
02.02	Interest rate dec	cision (Feb)						EUR	3.	.00 %		2.50 %	
03.02	<u>Unemployment</u>	<u>rate (Jan)</u>						USD	3	8.6 %		3.5 %	
N	4h la la								. , ,		B – bill	lions	


Note: the calendar contains the most significant economic events of the current week according to KASE analysts opinion

M – millions K – thousands

Kazakhstan statistics	Value	As of	Previous month
Annual inflation	20,7%	01.02.23	20,3%
Gross international reserves of NBK, USD bn	35,1	01.01.23	34,0
Reserve money, KZT bn	11 874,4	01.01.23	11 719,9
Money supply, KZT bn	34 295,9	01.01.23	32 768,4
Kazakhstan credit ratings	Rating	Date	Previous
S&P Global	BBB-/A-3 negative	02.09.22	BBB-/A-3 stable
Moody's	Baa2/stable	11.08.21	Baa3/positive
Fitch Ratings	BBB/stable	02.12.22	BBB/stable



CONTACT INFORMATION



The information contained therein was gathered by the employees of Kazakhstan Stock Exchange JSC (KASE). KASE does not guarantee the completeness and accuracy of the information contained in this report, as well as its reliability. Neither KASE, nor any of the employees are liable for any direct or indirect loss (damage) arising from the use of this report or information / analysis presented therein. KASE does not assume any responsibility to update this report on a regular basis or notify of all changes that have occurred.

KASE draws investors' attention to the following factors:

- return on investment in financial instruments depends on a variety of market and non-market factors. In particular, the actual income of an investor may change depending on the fluctuations in interest rates, changes in taxation, FX movements, changes in quotations of securities, market indexes, changes in production and financial performance of companies, and other factors.
- 2. previous results do not necessarily affect the future results with the future estimations based on the assumptions that may not materialize. The value of any investment or income may go down and up, as a result the investors might not receive the entire invested amount back. For the investments in non-universally recognized markets, the investors may experience various difficulties, including selling them or obtaining the reliable information about their value or the risks involved.
- 3. report does not take into account the individual financial characteristics and aims of those receiving it.

KASE recommends that the investors independently evaluate the feasibility of certain investments and strategies and encourages the investors to use the services of financial consultants.

KASE reserves all rights for the report. This analytical material can be copied and/or distributed in full or in part upon written permission of KASE.