KASE WEEKLY

June 05 – 09 2023

KASE NEWS

- As of June 8 Private company NGDEM Global Limited granted KASE membership in "stock" and "derivatives" categories.
- AKF Sapa-Audit removed from list of audit organizations recognized by KASE at company's request.
- <u>Bonds</u> of three issues of MFO OnlineKazFinance JSC and bonds <u>KZ2P00009772</u> (MFKMb3) of Microfinance organization "KMF" LLP are included in KASE official list.
- Bonds <u>KZ2C00008001</u> (KFUSb35) of Kazakhstan Sustainability Fund JSC, bonds <u>KZ2C00002012</u> (NRBNb10) of Nurbank JSC, bonds <u>KZ2C00002053</u> (TSBNb15) and <u>KZ2C00002103</u> (TSBNb20) of First Heartland Jusan Bank JSC excluded from KASE official list due to the expiration of circulation.
- Bonds KZMJ00001048 (KSK024_104) of the akimdik of Kostanay region were excluded from the KASE official list due to early redemption.
- Trades in social bonds KZ2C00009769 (MFOKb11) of MFO OnlineKazFinance LLP opened at KASE.
- Trades in one-month futures for the exchange rate of the ruble against tenge (RU_7.23) are opened at KASE.
- Trades in bonds KZ2C00008886 (LOGCb4) of LOGYCOM JSC were suspended at KASE.

ISSUER NEWS AND ANNOUNCEMENTS

- The Ministry of Finance of Kazakhstan placed on KASE 60.1 mln MEUKAM-168 of the fifth issue (<u>KZKD00001111</u>, MUM168_0005), 121.1 mln MEUKAM-108 of issue 14 (<u>KZKD00001236</u>, MUM108_0014), 89.3 mln MEUKAM-96 of issue 13 (<u>KZKD00001202</u>, MUM096_0013), 43.0 mln MEUKAM-84 of issue 18 (<u>KZKD00001137</u>, MUM084_0018), 16.7 mln MEOKAM-60 of issue 52 (<u>KZK200000679</u>, MOM060_0052) and 338.5 mln MEKKAM-12 of issue 154 (<u>KZK100000290</u>, MKM012_0154).
- Kazakhstan Sustainability Fund JSC raised KZT4.9 bn. on KASE by placing bonds KZ2C00008738 (KFUSb43).
- Kazakhstan Housing Company JSC raised KZT39.3 mln on KASE by offering bonds KZ2C00007086 (KZIKb32).
- Kazakhtelecom JSC announces the results of activities for the first quarter of 2023.
- Zhaikmunai says NOSTRUM OIL & GAS PLC filed application for restoration of listing on London Stock Exchange.
- Damu Entrepreneurship Development Fund JSC <u>paid</u> dividends on ordinary shares for 2022.
- ForteBank JSC paid <u>dividends</u> on common shares KZ000A0F4546 (ASBN) for 2022.
- KazTransOil <u>announces</u> approval of tariff for oil storage in tanks for non-residents.

EQUITIES MARKET

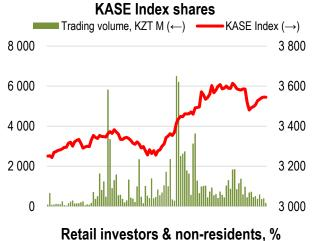
MONEY MARKE1

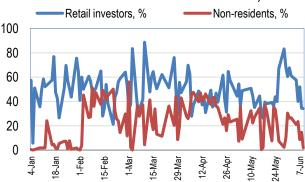
FX MARKET

GLOBAL MARKETS

09.06.2023		Tr	ends (%)
KASE Index	3 545,02	1,1	-1,7
First class of liquidity	Price	Δ7D	Δ 1M
Tesla, Inc.	249,44	23,5	45,0
АО "КазТрансОйл"	846,79	15,2	11,4
Bank of America Corporation	28,96	3,2	4,3
Pfizer Inc.	39,35	3,0	2,2
АО "Казахтелеком"	31 196,99	2,6	0,9
Advanced Micro Devices, Inc.	123,00	2,5	41,5
AT&T Inc.	16,16	2,5	- 10,4
АО "НАК "Казатомпром""	13 055,65	1,9	- 1,5
AO Kaspi.kz	37 179,95	1,3	- 1,2
Ford Motor Company	14,10	0,9	4,4
AO "ForteBank"	3,96	0,3	- 8,8
АО "НК "КазМунайГаз"	10 020,00	0,2	- 0,8
АО "Банк ЦентрКредит"	561,00	0,1	8,9
Freedom Holding Corp.	79,51	0,1	7,2
AO "FACT"	7 750,00	0,0	- 3,1
АО "Кселл"	1 888,88	- 0,0	- 1,7
AO "KM GOLD"	145,89	- 0,1	- 2,2
Intel Corporation	31,50	- 0,1	-
AO "KEGOC"	1 573,03	- 0,3	- 3,3
Apple Inc.	179,50	- 0,3	3,2
АО "Народный банк Казахстана"	148,98	- 0,4	- 6,7
АО "Банк ЦентрКредит"	676,99	- 0,7	- 1,2
PayPal Holdings Inc.	64,00	- 1,5	- 12,0

Note: Index stocks are highlighted in green





Last week, the value of KASE Index increased by 1.1 % to the level of 3,545 points. Most shares of the representative list of KASE Index closed in the green zone. According to the results of the week, the shares of KazTransOil showed the most growth, having grown by 15.2 %, Kazakhtelecom went up 2.6 % and Kazatomprom - 1.9 %.

We remind you that the shareholders of Kazatomprom approved the payment of dividends for 2022 in the amount of 200 bn tenge, and KazTransOil raised the tariff for pumping export oil through main pipelines by 14.9 %.

Kazakhtelecom announced the results of activities for the first quarter of 2023: the net profit of the group of companies in the first quarter amounted to 33.3 bn tenge having increased by 14 % compared to the first quarter of 2022.

Based on the dividend policy and audited financial indicators for 2022, the shareholders of the national company KazMunayGas approved the dividend per ordinary share in the amount of 491.71 tenge. Thus, the amount of dividends will be about 300 bn tenge. For six months from the date of public offering of shares, their value increased by 19.2 %.

The season of publication of annual audit reports of companies whose securities are on KASE official list continues. Kazchrome, the mining company Benkala, Bank RBK, Nurbank, Maten Petroleum, Kaspi neft, Maikuben West, Bayan Sulu, KoZhaN JSC announced the publication of their financial statements and other organizations. According to the report, the net profit of Kazchrome increased over the year by 11.8 % to 486 bn tenge.

Last week Kazakhstan Housing Company raised KZT39.3 mln on KASE by placing 30-year bonds.

Kazakhstan Sustainability Fund placed one issue of bonds in the amount of 4.9 bn tenge with a weighted average yield to maturity of 15.49 % per annum and with a maturity of one year.

Since June 9, annual bonds of the microfinance organization "KMF" in the amount of KZT10 bn. The opening of trades in these bonds will be announced later.

Today KASE opens trading in one-year bonds of three issues of microfinance organization "OnlineKazFinance" for a total of KZT4.5 bn with a monthly coupon of 21 % APR.

The following companies announced the payment of coupon interest on their bonds: Kazakhstan Sustainability Fund, Development Bank of Kazakhstan, Bank CenterCredit, ForteBank, TSSP Group and others.

The following companies, whose bonds are on KASE official list, have published their auditor's reports for the past year: Food Contract Corporation, MetalInvestAtyrau, microfinance organizations Toyota Financial Services Kazakhstan, OnlineKazFinance, Safe Lombard and Birinshi Lombard.

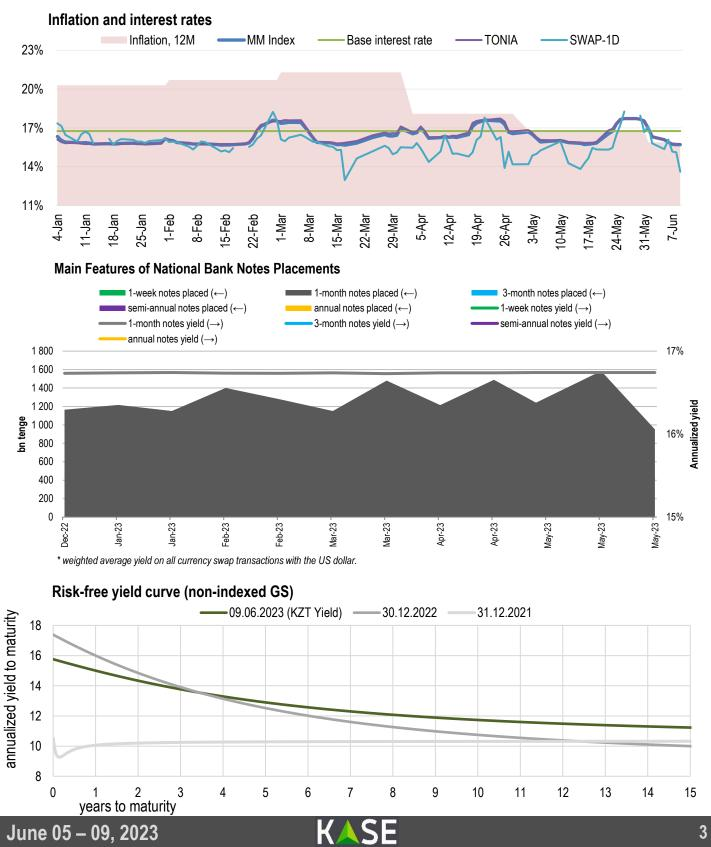
In the government securities market last week, the Ministry of Finance of Kazakhstan placed on KASE six issues of treasury bills for a total of KZT343.4 bn with a maturity of 9 months to 12 years and a yield to maturity of 12-14.8 % per annum.

From the international news: negative data came out on the US economy: the PMI index for the non-manufacturing sector from ISM turned out to be worse than the forecast and the previous value, slightly above the neutral level of 50 points. The number of Americans who applied for unemployment benefits increased from 233 to 261 thousand people – the highest level since 2021. However, this statistics did not have a significant negative impact on stock markets, as participants, based on this statistics, expect an end to the monetary policy tightening cycle. On Wednesday, the Fed will meet, at which the regulator will make a decision on the interest rate. According to the consensus forecast, with a probability of more than 70 %, the rate will be kept at the same level. An interesting fact is the increase in the S&P 500 index by 20 % from the low of October last year, which means the end of the bear market.



GLOBAL MARKETS

On KASE's money market the one-day repo interest rate TONIA, as expected for the first ten days of the month, fell to 15.76 % APR, coming close to the lower boundary of the base rate corridor. The yield of one-day currency swap operations in US dollars continued to decline in the post-tax period, decreasing over the week from 15.95 % to 13.62 % per annum.



EQUITIES MARKET

MONEY MARKET

FX MARKET

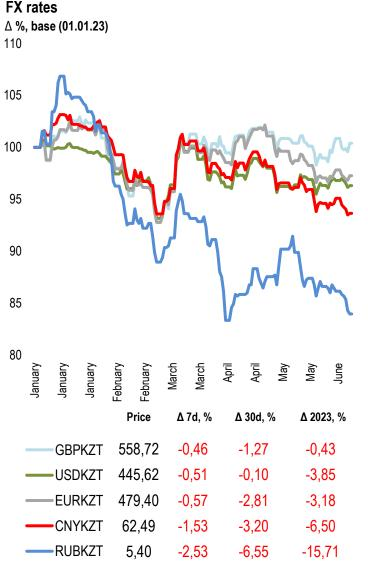


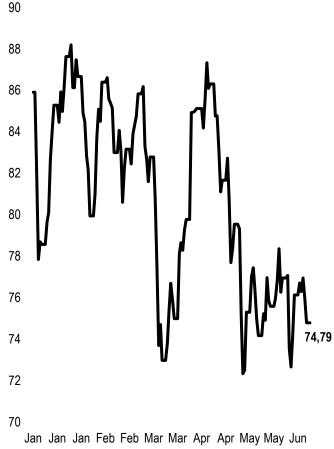
As a result of trades on June 9, the market rate of the tenge amounted to 445.62 tenge per US dollar, having strengthened over the week by 0.5 % (from 447.90). A number of significant events took place on the foreign exchange market from June 2 to June 9, 2023. Thus, according to the US Department of Labor, the number of initial claims for unemployment benefits last week increased by 261 thousand against market expectations of 236 thousand, updating the maximum level since October 2021. Inflation in China in May amounted to 0.2 % y/y, which was in line with expectations.

The above factors led to multidirectional dynamics of currencies in emerging markets. The dynamics of the exchange rates of developing countries against the US dollar was as follows:

- the South African rand gained 3.9 % (from 19.53 to 18.76) amid easing geopolitical tensions and lower blackout levels;
- the Brazilian real appreciated by 1.6 % (from 4.96 to 4.88) amid expectations that the US Federal Reserve is approaching the end of the rate hike cycle;
- the Mexican peso gained 1.6 % (from 17.56 to 17.28) as inflation fell to 5.84 % y/y in May and lower-than-expected industrial production data (0.7 % y/y /g in April at an estimate of 1.3 %);
- the Indonesian rupiah has strengthened by 1 % (from 14994 to 14840) against the background of inflation reaching the upper limit of the target range (4 % y/y in May);
- the Indian rupee slightly weakened by 0.2 % (from 82.31 to 82.46). The Central Bank left the key rate at 6.5 %;
- the Russian ruble weakened by 1.4 % (from 81.5 to 82.64) amid a decrease in export earnings;
- the Turkish lira weakened by 11.9 % (from 20.93 to 23.42) against the background of the appeal of the Ministry of Finance to the central bank regarding the need to reduce interventions in the foreign exchange market.

Brent oil USD/barrel





Note: The chart and the table are based on the official market rates of the NBK. NBK rates may differ from KASE rates.




	UITIES .RKET		ONE` Arki			FX	MARKET				OBAL RKETS	•
Global	lindices						Commoditie	es market				ne 9, 2023
	Name	Value —	7D	Tre 1M	end % 1Y	Futures 7D	Name		Price		nd %	41/
	S&P 500	4 298,86	0,4	3,9	7,0	1,4	Oil (Brent)		74,79	7D -1,8	1M -2,1	<u> </u>
0000	Dow Jones	33 876,78	0,3	1,0	5,0	1,1	Oil (Brent) Oil (WTI)		74,79 70,17	-1,8	-2, 1 -3,3	-39,2 -42,3
F 🔁	RTS	1 032,29	-1,8	-1,9	-14,9	-1,5	Natural gas		2,25	- <u>z</u> ,z 3,8	-3,3 2,9	-42,3 -74,9
	MICEX	2 285,53	0,0	0,0	0,0	-1,5	Copper		2,25 378,90	3,8 1,6	-1,0	-74,9 -13,5
	Hang Seng	19 389,95	2,3		-11,3	2,5	Iron		843,50	3,1	0.2	-15,0
	SS CSI 300 Euro Stoxx 50		-0,7	-4,0 -0,4	- <mark>8,1</mark> 15,2	-0,7 -1,0	Gold		1 961,19	0,7	-3,3	6,1
	FTSEuroFirst	,	-0,8 -0,6	-0,4 -0,7	15,2 7,8	-1,0 -0,5	Silver		24,41	2,8	-3,3	11,9
	FTSE 100		-0,6	-2,3	1,2	-0,3	Wheat		630,25	1.8	0,3	-41,2
	KASE	3 545,02	1,1	-1,7	32,5	-,-	mout		000,20	1,0	0,0	
Calend	dar of economic	; events						Currenc	y For	ecast	P	revious
13.06	Consumer Price	<u>Index (CPI) (</u>	(YoY)	(May)			USD	4	.1 %		4.9 %
14.06	Producer Price I	ndex (PPI) (N	<u>/loM) (</u>	(May)				USD	-0	.1 %		0.2 %
14.06	Fed rate decision	<u>n</u>						USD	5.2	25 %	:	5.25 %
15.06	Industrial Produc	<u>ction (YoY) (N</u>	Лау)					CNY	3.	8 %		5.6 %
15.06	Interest rate dec	<u>sision (June)</u>						EUR	4.0	00 %	;	3.75 %
15.06	<u>Retail Sales (Mo</u>	oM) (May)						USD	-0	.1 %		0.4 %
16.06	Consumer Price	<u>: Index (CPI) (</u>	(YoY)	(May)			EUR	6	.1 %		7.0 %
Note: the	e calendar contains t	the most signifi	icant e	econon	nic evei	nts of the curr	ent week accord	ling to KASE	analysts of	oinion	B – bill M – mil K – tho	

Kazakhstan statistics	Value	As of	Previous month
Annual inflation	15,9%	01.06.23	16,8%
Gross international reserves of NBK, USD bn	35,5	01.06.23	37,6
Reserve money, KZT bn	9 654,0	01.06.23	9 854,4
Money supply, KZT bn	33 644,4	01.05.23	33 902,1
Kazakhstan credit ratings	Rating	Date	Previous
Kazakhstan credit ratings S&P Global	Rating BBB-/A-3 stable	Date 03.03.23	Previous BBB-/A-3 negative

June 05 – 09, 2023



CONTACT INFORMATION



The information contained therein was gathered by the employees of Kazakhstan Stock Exchange JSC (KASE). KASE does not guarantee the completeness and accuracy of the information contained in this report, as well as its reliability. Neither KASE, nor any of the employees are liable for any direct or indirect loss (damage) arising from the use of this report or information / analysis presented therein. KASE does not assume any responsibility to update this report on a regular basis or notify of all changes that have occurred.

KASE draws investors' attention to the following factors:

- return on investment in financial instruments depends on a variety of market and non-market factors. In particular, the actual income of an investor may change depending on the fluctuations in interest rates, changes in taxation, FX movements, changes in quotations of securities, market indexes, changes in production and financial performance of companies, and other factors.
- previous results do not necessarily affect the future results with the future estimations based on the assumptions that may not materialize. The value of any investment or income may go down and up, as a result the investors might not receive the entire invested amount back. For the investments in non-universally recognized markets, the investors may experience various difficulties, including selling them or obtaining the reliable information about their value or the risks involved.
- 3. report does not take into account the individual financial characteristics and aims of those receiving it.

KASE recommends that the investors independently evaluate the feasibility of certain investments and strategies and encourages the investors to use the services of financial consultants.

KASE reserves all rights for the report. This analytical material can be copied and/or distributed in full or in part upon written permission of KASE.