

KASE NEWS

- KASE <u>launched</u> trades in general collateral certificates.
- UD Capital JSC <u>admitted</u> to participate in trades in derivative financial instruments on KASE.
- International bonds <u>XS1263139856</u> (KZ_22_4507) of the Ministry of Finance of the Republic of Kazakhstan, international bonds <u>XS2387059327</u> (IFC_e6) of the International Finance Corporation, bonds <u>KZ2D00008828</u> (EABRb30) of Eurasian Development Bank and shares <u>KZPF00000553</u> (BCClbe) of IUIT "BCC Elite" are included in KASE official list.
- Bonds <u>KZ2P00006877</u> (MFOKb1) of MFO OnlineKazFinance LLP, <u>KZ2C00007508</u> (KFUSb17) of Kazakhstan Sustainability Fund JSC, <u>KZ2C00003986</u> (SNRGb2) of Samruk-Energy JSC are excluded from KASE official list due to the expiration of circulation period.
- Trading in bonds <u>KZ2C00008688</u> (KFUSb38) of Kazakhstan Sustainability Fund JSC, <u>bonds</u> KZ2P00008790 (MFOKb6) and KZ2P00008808 (MFOKb7) of MFO OnlineKazFinance LLP, bonds <u>KZ2D00008828</u> (EABRb30) of Eurasian Development Bank, international bonds <u>XS2387059327</u> (IFC_e6) of the International Financial Corporation and ETF <u>securities</u> of four foreign issuers is opened on KASE.
- Trades in <u>US4781601046</u> (JNJ_KZ) common shares of Johnson & Johnson resumed at KASE.
- Bonds KZ2C00008654 (TMJLb10) of NC Kazakhstan temir zholy JSC transferred to trading mode in "clean" prices.
- Freedom Finance JSC was <u>assigned</u> the status of a market-maker on KASE for securities of six titles.

ISSUER NEWS AND ANNOUNCEMENTS

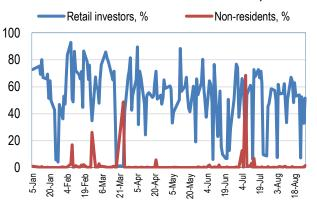
- The Ministry of Finance of Kazakhstan placed on KASE 110.1 mln MEUKAM-120 of issue 17 (<u>KZKD00000899</u>, MUM120_0017), 61.1 mln MEUKAM-120 of issue 14 (<u>KZKD00000782</u>, MUM120_0014) and 560.4 mln MEUKAM-12 of issue 151 (<u>KZK100000274</u>, MKM012_0151).
- The Ministry of Finance of Kazakhstan raised KZT23.1 bn on KASE by placing METIKAM-36 of the first issue (KZKT00000016, MTM036_0001).
- Kazakhstan Sustainability Fund JSC raised KZT8.7 bn on KASE by placing bonds KZ2C00008670 (KFUSb37) with yield to maturity of 15.45 % APR.
- KazTransOil JSC announced financial results for the first half of 2022.
- National Company KazMunayGas JSC announced its financial results for the first half of 2022.
- National managing holding "Baiterek" JSC <u>paid</u> dividends on ordinary shares for 2021.
- Bayan Sulu JSC paid dividends on common shares KZ1C00000165 (BSUL) for 2021.
- Fitch Ratings affirmed Safe-Lombard's long-term issuer default rating at "B-".

27.08.2022			Trends (%)			
KASE Index	3 134,71		1,9		7,9	
First class of liquidity	Price		Δ7D		Δ 1M	
АО "НАК "Казатомпром"	14 550,00		8,4		4,9	
AO Kaspi.kz	28 229,00		5,7		19,0	
Intel Corporation	37,83		4,2	-	3,5	
АО "Народный сберегательный банк Каза»	128,01		2,5		14,8	
Freedom Holding Corp.	58,61		2,3		19,1	
АО "Банк ЦентрКредит"	527,00		0,3		14,3	
AO "KEGOC"	1 590,00	-	0,2	-	0,6	
АО "Казахтелеком"	27 700,00	-	0,7		0,5	
АО "Кселл"	1 660,00	-	1,2		18,6	
Ford Motor Company	15,80	-	1,6		18,2	
AO "ForteBank"	3,70	-	2,1		7,2	
АО "КазТрансОйл"	758,00	-	3,1	-	6,0	
Advanced Micro Devices, Inc.	95,00	-	4,0		9,3	
AO "KM GOLD"	180,00	-	4,3	-	7,6	
NVIDIA Corp.	170,00	-	8,3	-	0,0	

Note: Index stocks are highlighted in green

KASE Index shares ■ Trading volume, KZT M (←) KASE Index (→) 4 500 3 700 4 000 3 500 3 500 3 000 3 300 2 500 3 100 2 000 1 500 2 900 1 000 2 700 500 2 500

Retail investors & non-residents, %



On the Kazakh KASE Index last week showed an increase of 1.9 %. Drivers were shares of Kazatomprom, Kaspi.kz and Halyk Bank.

The companies continue to publish their operating results for the first half of the year. According to the consolidated statements of Kazakhtelecom, provided on August 19, the net profit of the group of companies for 6 months of this year amounted to 50.5 billion tenge compared to 58.1 billion tenge for the same period last year.

Kazatomprom published financial results on 19 August. The company's net profit increased from 58.1 billion tenge in the first half of 2021 to 167.4 billion tenge in the first half of 2022. The nearly threefold increase in net income reflects the significant improvement in the uranium market over the year. On August 24, the Prime Minister of Japan announced the launch of nuclear power plants that had been idle since the Fukushima accident. Under the influence of this positive development, the sector of uranium mining companies closed in positive territory. In particular, the shares of Kazatomprom grew by 6.2 %the next day after this message, and by 8.4% in general over the week.

KazTransOil's net profit, according to the report presented on August 22, decreased 2.1 times over the first half of the year compared to the corresponding period of the last year, which could not but affect the dynamics of the share price. Over the past week, their price fell by 3.1%.

KazMunayGas reported on August 24 that the company's net profit for the first half of the year increased by 5.0 % to 677 billion tenge. This news looks very opportune against the background of the company's planned IPO in the fourth quarter of this year, as well as the increase in oil prices from \$95 to \$100 per barrel against the backdrop of OPEC+'s announced intention to cut production.

Stable companies continue to pay dividends. Shareholders of Kaspi.kz JSC decided to pay dividends for the second quarter at 500 tenge per ordinary share from August 24. Bayan Sulu JSC informed KASE about the payment of dividends on ordinary shares for 2021 on August 26 at 8 tenge per share.

Since August 25, trades in common shares of Johnson & Johnson have been resumed at KASE. The suspension of trading was due to the fixation of the register for payment of dividends on the said shares.

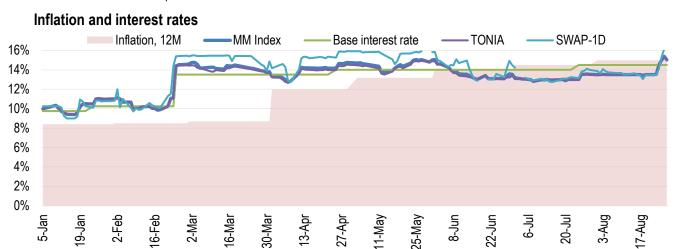
On the same day, Safe-Lombard LLP announced that Fitch Ratings had affirmed its long-term issuer default rating at "B-" with a "Stable" outlook.

On KASE debt market, Kazakhstan Sustainability Fund placed last week one-year bonds in the amount of 8.7 billion tenge with a yield to maturity of 15.45 % per annum. To this, on August 24, the Ministry of Finance added four issues of treasury bills in the amount of 223.9 billion tenge with a yield to maturity of 13.85-15.07 % per annum with a maturity of 1 to 4.5 years.

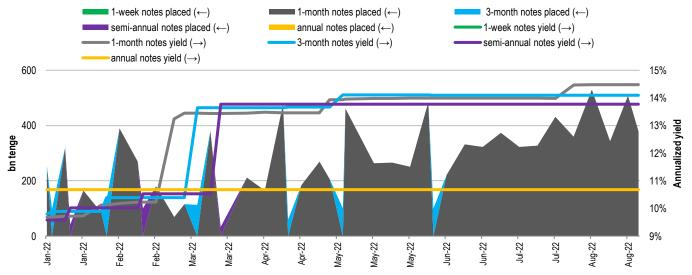
Last week, two-year bonds of Eurasian Development Bank for 50 billion tenge with a coupon of 15 % per annum were included in KASE official list. From August 27, trades in these bonds, as well as three-year bonds of the International Finance Corporation for KZT11 bn with a coupon of 8.5 % per annum, were opened at KASE. Global markets closed last week in the red due to falling on Friday after the speech of the head of the Federal Reserve System. Powell pointed out that at this stage, the fight against inflation is more important than supporting economic growth. That is, the transition to a softer pace of monetary tightening is still being postponed. The dollar index last week was at 20-year highs in the range of 108-109 points, which, in particular, helped the dollar become more expensive than the euro.

China continues to take measures to stimulate the economy in order to level the damage from the numerous lockdowns associated with the coronavirus pandemic and the collapse of the property market. Last Monday, the People's Bank of China lowered its base lending rate from 3.7 % to 3.65 %. And in the middle of the week, the State Council of China announced the allocation of 1 trillion yuan, that is, 146 billion dollars, mainly for infrastructure projects, to which China's stock markets reacted with growth.

The profitability of one-day REPO operations with government securities (GS) (TONIA) from August 22 to 27 increased from 13.50 % to 15.04 % per annum. The rate of borrowing the tenge secured by US dollars for a period of one day (SWAP-1D (USD)) for the period under review increased from 13.49 % to 16.16 % per annum.



Main Features of National Bank Notes Placements



^{*} weighted average yield on all currency swap transactions with the US dollar.

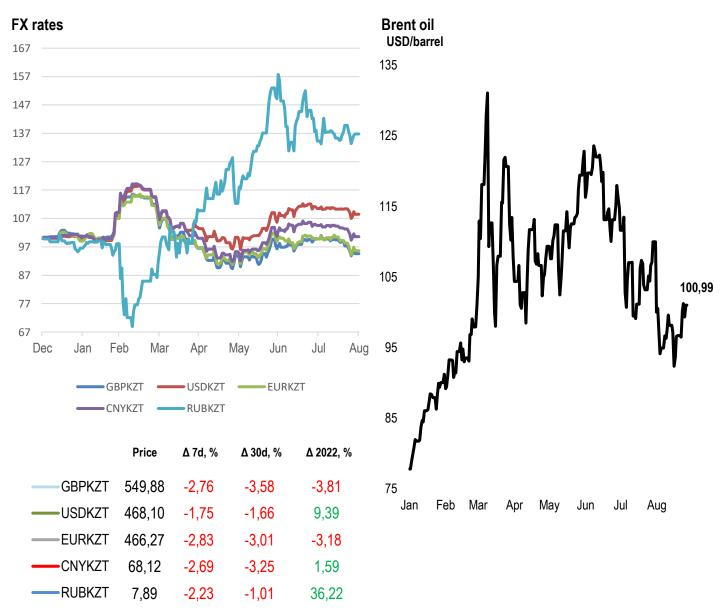
Risk-free yield curve (non-indexed GS)



Based on results of August the tenge strengthened by 1 % to 472.29 tenge per US dollar. The average daily trading volume on Kazakhstan Stock Exchange over the month decreased from \$118.6 million to \$98 million. The total trading volume was \$2.2 billion. The foreign exchange market was balanced in terms of supply and demand. An additional supply-side factor was the "big tax week". Sales of foreign exchange revenues by entities of the quasi-public sector amounted to about USD469.5 million. Quasi-public sector companies independently carry out sales on the foreign exchange market through second-tier banks.

The National Bank did not participate in the foreign exchange market in August: it did not conduct foreign exchange interventions, did not carry out operations to buy or sell foreign currency for pension assets of the UAPF and other funds held in trust, and also did not sell foreign currency to secure transfers from the National Fund to the republican budget. Transfers were provided at the expense of tenge receipts to the National Fund.

In the short run, tenge volatility will depend on changes in the geopolitical situation, expectations of domestic participants and the situation on world markets. The National Bank will continue to adhere to the flexible exchange rate regime, which eliminates the accumulation of imbalances and ensures the safety of gold and foreign exchange reserves.



Note: The chart and the table are based on the official market rates of the NBK. NBK rates may differ from KASE rates.

MONEY MARKET

FX MARKET



Global indices					Commodities r	narket		Augu	ıst 27, 2022
Name	Value -		Trend %	Futures	N1	Dia	Tre	nd %	
	value –	7D	1M 1Y	7D	Name	Price	7D	1M	1Y
S&P 500	4 057,66	-4,0	-0,4 -10,0	-4,1	Oil (Brent)	100,99	4,4	-5,7	38,9
Dow Jones	32 283,40	-4,2	-0,8 -8,9	-4,3	Oil (WTI)	93,06	2,5	-3,5	35,4
RTS	1 183,12	1,1	4,0 -28,9	0,9	Natural gas	9,30	-0,4	14,3	112,7
MICEX	2 285,53	0,0	0,0 0,0	0,9	Copper	369,70	0,9	6,4	-14,4
Hang Seng SS CSI 300	20 170,04 4 107,55	2,0 -1,0	-2,2 -20,6 -2,8 -14,9	1,6 -0,9	lron	793,00	4,5	-2,3	-16,6
Euro Stoxx 50	3 603,68	-3,4	-1,3 -14,0	-3,4	Gold	1 738,14	-0,5	-0,9	-4,4
FTSEuroFirst	4 371,50	-2,3	-0,8 -4,4	-2,3	Silver	18,75	-1,7	-5,6	-22,1
# FTSE 100	7 427,31	-1,6	1,1 3,9	-1,4	Wheat	784,75	4,2	-3,9	9,2
KASE	3 134,71	1,9	7,9 -0,1			,	-,-	-,-	-,-
Calendar of economic	ic events				Cur	rency Fore	cast	P	revious

Calenda	r of economic events	Currency	Forecast	Previous	
30.08	CB Consumer Confidence (Aug)	USD	97.9	95.3	
31.08	Manufacturing PMI (Aug)	CNY	49.2	49.0	
31.08	Consumer Price Index (CPI) (YoY) (Aug)	EUR	9.0 %	8.9 %	
31.08	<u>Crude oil reserves</u>	USD	-1.483M	-3.282M	
01.09	German Manufacturing PMI (Aug)	EUR	49.8	49.8	
01.09	Manufacturing PMI (Aug)	USD	52.0	52.8	
02.09	Unemployment rate (Aug)	USD	3.5 %	3.5 %	

Note: the calendar contains the most significant economic events of the current week according to KASE analysts opinion

3.5 %

B – billions
M – millions
K – thousands

Kazakhstan statistics	Value	As of	Previous month
Annual inflation	15,0%	01.08.22	14,5%
Gross international reserves of NBK, USD bn	32,8	01.08.22	32,0
Reserve money, KZT bn	11 579,1	01.08.22	10 688,8

Money supply, KZT bn	31 396,3	01.08.22	30 423,2
Kazakhstan credit ratings	Rating	Date	Previous
S&P Global	BBB-/A-3 stable	05.03.22	BBB-/stable
Moody's	Baa2/stable	11.08.21	Baa3/positive
Fitch Ratings	BBB/stable	17.06.22	BBB/stable

CONTACT INFORMATION











Address: Republic of Kazakhstan, 050040, Almaty, Baizakov St., 280, Business Center "Almaty Towers"

Tel.: +7 (727) 237 53 00



Corporate website



Contact us



Corporate Events Calendar of KASE listed Companies



The information contained therein was gathered by the employees of Kazakhstan Stock Exchange JSC (KASE). KASE does not guarantee the completeness and accuracy of the information contained in this report, as well as its reliability. Neither KASE, nor any of the employees are liable for any direct or indirect loss (damage) arising from the use of this report or information / analysis presented therein. KASE does not assume any responsibility to update this report on a regular basis or notify of all changes that have occurred.

KASE draws investors' attention to the following factors:

- return on investment in financial instruments depends on a variety of market and non-market factors. In particular, the actual income of an
 investor may change depending on the fluctuations in interest rates, changes in taxation, FX movements, changes in quotations of securities,
 market indexes, changes in production and financial performance of companies, and other factors.
- 2. previous results do not necessarily affect the future results with the future estimations based on the assumptions that may not materialize. The value of any investment or income may go down and up, as a result the investors might not receive the entire invested amount back. For the investments in non-universally recognized markets, the investors may experience various difficulties, including selling them or obtaining the reliable information about their value or the risks involved.
- 3. report does not take into account the individual financial characteristics and aims of those receiving it.

KASE recommends that the investors independently evaluate the feasibility of certain investments and strategies and encourages the investors to use the services of financial consultants.

KASE reserves all rights for the report. This analytical material can be copied and/or distributed in full or in part upon written permission of KASE.