

KASE NEWS

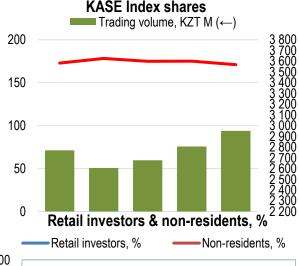
- ASE has formed the lists of securities of the first, second and third liquidity classes for January 2022.
- Amendments to the <u>Rules</u> for Making Settlements on Trades in Foreign Currencies and the <u>Rules</u> for Execution of Exchange Activities were put into effect.
- ▲ Bonds <u>KZ2D00007689</u> (EABRb18) of Eurasian Development Bank and <u>KZ2C00003069</u> (KKGBb11) of Halyk Savings Bank of Kazakhstan JSC were excluded from KASE official list due to the expiration of circulation period.
- ▲ Bonds KZMJ00000966 (TKK008_096) of the local executive body of Turkestan region and KZAJ00000051 (ALK022_005) of the local executive body of the city of Almaty were excluded from KASE official list due to their early redemption.
- Trades in units RU000A100S25 (RU_UKFFib) of IUIT "Industry of the Future" were opened on KASE.
- ▲ Freedom Finance JSC was <u>assigned</u> the status of a market-maker on KASE for bonds KZ2C00006344 (TCOMb1) and KZ2C00006880 (TCOMb2) of Transtelecom JSC.
- ▲ Freedom Finance JSC was <u>assigned</u> the status of a market-maker on KASE for shares RU000A100S25 (RU_UKFFib) of IUIT "Industry of the Future".

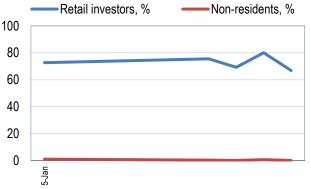
ISSUER NEWS AND ANNOUNCEMENTS

- ▲ The Ministry of Finance of Kazakhstan raised KZT6.1bn on KASE by placing MEUKAM-096 of issue 12 (KZKD00001160, MUM096_0012) and MEUKAM-096 of issue 11 (KZKD00001095, MUM096_0011).
- ▲ SWF "Samruk-Kazyna" JSC announced that Fitch Ratings affirmed the company's ratings.
- ▲ Kazakhtelecom JSC paid guaranteed dividends on preferred shares KZ0009094645 (KZTKp) for 2021.
- A Halyk Finance announced the receipt of a license for banking transactions in national and foreign currencies.
- KEGOC announced the alienation of the 100% stake in the Settlement and Financial Center for Support of Renewable Energy LLP into state ownership.
- "Agrarian Credit Corporation" JSC began to own 100% of the shares of "Fund for Financial Support of Agriculture" JSC.
- Asian Development Bank announced its intention to carry out early redemption of international bonds XS1937714597 (ASDBe1).

14.01.2022	Trends (%)		
KASE Index	3 568,02	-1,2	
First class of liquidity	Price	Δ 1M	
KazTransOil	1 073,0	-1,7	
Kazakhtelecom	35 507,0	-1,1	
Halyk Savings Bank of Kazakhstan	164,0	-11,1	
KEGOC	1 859,0	-0,5	
Bank CenterCredit	397,0	4,5	
Kcell	1 602,1	-0,5	
NAC Kazatomprom	16 400,0	1,2	
Freedom Holding Corp. (USD)	23,3	17,4	
Gazprom	2 188,0	7,3	
Sberbank	1 695,0	-0,3	
Bank of America (USD)	48,5	11,1	
Aeroflot	399,0	2,9	
VTB Bank	0,3	7,7	
Kazakhtelecom (pref.)	24 757,3	-1,0	
Kaspi.kz	52 750,0	-7,4	
Rostelecom	530,0	2,3	
Apple Inc. (USD)	172,1	-1,7	
Bank CenterCredit (pref.)	397,0	4,5	
Ford Motor Company (USD)	0,0		
AltynGold	900,0	-13,5	
Novolipetsk Steel	1 420,0	0,9	
Intel Corporation (USD)	10 000,0	0,0	
Pfizer (USD)	55,5	1,7	

Note: Index stocks are highlighted in green





The political situation continues to negatively affect almost all leading Kazakh issuers in foreign markets.

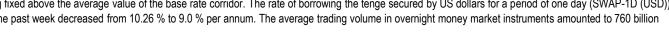
Leading Kazakh public companies show indistinct dynamics at auctions in London. Thus, the shares of the fintech Kaspi.kz are still stagnating after a strong fall in quotations due to protests in Kazakhstan. Moreover, the company reported that the company and its co-founders would transfer 10 billion tenge or 7.7% of net profit in the 3rd quarter of 2021 to the public social fund "Kazakhstan Khalkyna".

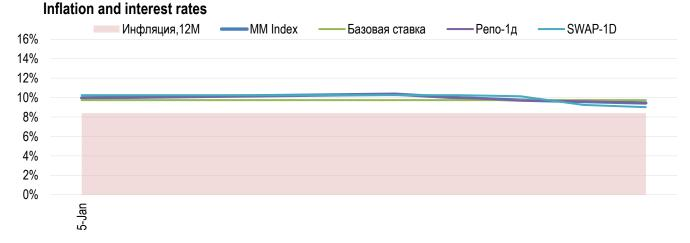
Similarly, Halyk Bank is also under pressure on the London Stock Exchange and is currently showing a drawdown of 2.62%.

On the contrary, the flagship of the global uranium industry, Kazatomprom, shows positive dynamics, mainly due to the leading role of Kazakhstan in uranium production and reserves.

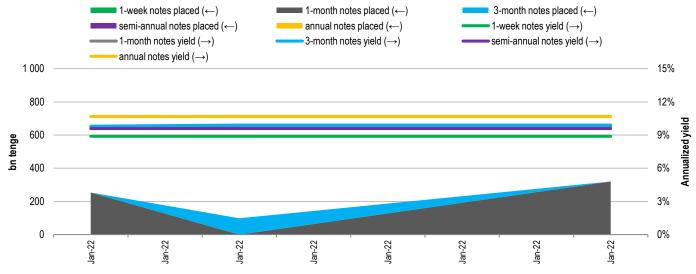
3

The yield of one-day REPO transactions with government securities (GS) (TONIA) from January 5 to 14 decreased from 9.97 % to 9.47 % per annum, having fixed above the average value of the base rate corridor. The rate of borrowing the tenge secured by US dollars for a period of one day (SWAP-1D (USD)) over the past week decreased from 10.26 % to 9.0 % per annum. The average trading volume in overnight money market instruments amounted to 760 billion tenge.



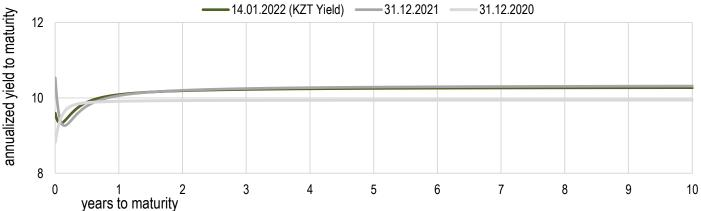


Main Features of National Bank Notes Placements



^{*} weighted average yield on all currency swap transactions with the US dollar.

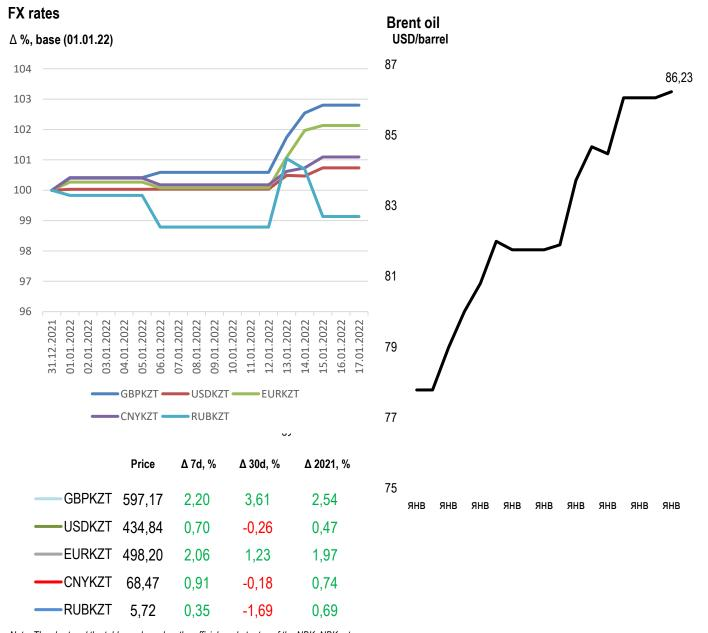
Risk-free yield curve (non-indexed GS)



The key events in the external foreign exchange market from January 7 to 14, 2022 were the news that the US published a report on the consumer price index, where the December figure registered the highest base inflation in almost forty years. Against this background, the US dollar index DXY fell to a two-month low, while Treasury bond yields showed growth. The situation on the oil market is showing positive dynamics, oil prices have exceeded \$86 per barrel.

The exchange rates of developing countries in the reporting period showed the following dynamics: the national currencies of India, Mexico, Indonesia, South Africa, Brazil and Turkey strengthened by 0.2% -2.5%, while the national currency of Russia weakened by 1.1%.

As a result of trades on January 14, the market exchange rate of the tenge was at the level of 434.84 tenge per US dollar, having weakened by 0.7% since the beginning of the week (from 431.81).



Note: The chart and the table are based on the official market rates of the NBK. NBK rates may differ from KASE rates.



	/		/					
Global indices				Commodities marke	4		lanuar	y 14, 2022
Name	Value	Trend %	Futures	Commodities marke	ι	Tue		y 14, 2022
S&P 500 ⁻	4 662,85 -0 ,		-0,3	Name	Price	ire 7D	nd % 1M	1Y
Dow Jones	35 911,81 -0 ,	9 0,0 15,9	-0,9	Oil (Brent)	86,06	5,3	16,5	52,5
RTS	1 485,86 -3 ,	8 -3,6 -1,0	-5,4	Oil (WTI)	83,82	6,2	18,3	56,5
MICEX	2 285,53 0,	0 0,0 0,0	-5,4	` '	•			
Ang Seng	24 383,32 3,		3,9	Natural gas	4,26	8,8	12,1	59,9
SS CSI 300	4 726,73 -2,		-2,1	Copper	442,05	0,2	5,8	20,6
	4 272,19 -0,		-0,7	Iron	721,50	3,1	7,9	-37,4
(A) (A)	, ,			Gold	1 817,94	1,2	2,3	-1,5
- I IOLUIOI II3t	4 835,50 0,		0,4	Silver	22,92	2,3	6,6	-11,2
FTSE 100	7 542,95 0,		0,9	Wheat	741,50	-2,2	-1,9	10,7
KASE	3 568,02 #H//				,	-,-	-,-	,
Economic calendar				Currency	Foreca	ast	Pre	evious

17.01	Martin Luther King Day	USD		
17.01	GDP (y/y) (4 qtr.)	CNY		4.9%
19.01	Number of building permits issued (Dec)	USD	1.710M	1.717M
20.01	Consumer price index (CPI) (y/y) (Dec)	EUR	5.0%	5.0%
20.01	Sales in the secondary housing market (Dec)	USD	6.44M	6.46M
21.01	Retail sales volume (m/m) (Dec)	GBP	0.8%	1.4%

B - billions

Note: the calendar contains the most significant economic events of the	M – millions K – thousands		
Kazakhstan statistics	Value	As of	December 2021
Annual inflation	8.4%	01.01.22	8.7%
Gross international reserves of NBK, USD bn	34,4	01.01.22	35,5

Ainidai iinidiidii	0.4 /0	01.01.22	0.7 70
Gross international reserves of NBK, USD bn	34,4	01.01.22	35,5
Reserve money, KZT bn	10 957,7	01.01.22	10 476,2
Money supply, KZT bn	28 695,9	01.12.21	28 695,9

Kazakhstan credit ratings	Rating	Date	Previous
S&P Global	BBB-/A-3- stable	09/08/21	BBB- stable
Moody's	Baa2 stable	08/11/21	Baa3 positive

BBB stable

08/13/21

FitchRatings

BBB stable

CONTACT INFORMATION











Address: Republic of Kazakhstan, 050040, Almaty, Baizakov St., 280, Business Center "Almaty Towers"

Tel.: +7 (727) 237 53 00



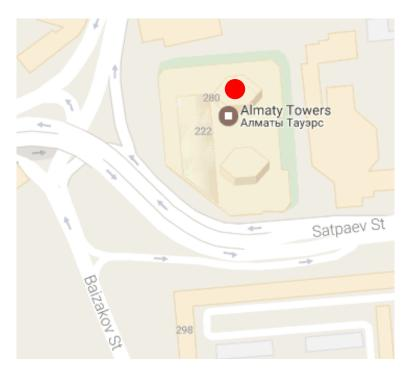
Corporate website



Contact us



Corporate Events Calendar of KASE listed Companies



The information contained therein was gathered by the employees of Kazakhstan Stock Exchange JSC (KASE). KASE does not guarantee the completeness and accuracy of the information contained in this report, as well as its reliability. Neither KASE, nor any of the employees are liable for any direct or indirect loss (damage) arising from the use of this report or information / analysis presented therein. KASE does not assume any responsibility to update this report on a regular basis or notify of all changes that have occurred.

KASE draws investors' attention to the following factors:

- 1. return on investment in financial instruments depends on a variety of market and non-market factors. In particular, the actual income of an investor may change depending on the fluctuations in interest rates, changes in taxation, FX movements, changes in quotations of securities, market indexes, changes in production and financial performance of companies, and other factors;
- 2. previous results do not necessarily affect the future results with the future estimations based on the assumptions that may not materialize. The value of any investment or income may go down and up, as a result the investors might not receive the entire invested amount back. For the investments in non-universally recognized markets, the investors may experience various difficulties, including selling them or obtaining the reliable information about their value or the risks involved;
- 3. report does not take into account the individual financial characteristics and aims of those receiving it.

KASE recommends that the investors independently evaluate the feasibility of certain investments and strategies and encourages the investors to use the services of financial consultants.

KASE reserves all rights for the report. This analytical material can be copied and/or distributed in full or in part upon written permission of KASE