

KASE NEWS

- ▲ First Heartland Securities JSC was granted KASE membership in the derivatives category.
- ▲ Trades in bonds <u>KZ2P00007362</u> (THLZb4) of TechnoLeasing LLP and <u>KZ2C00006369</u> (LZGRb1) of Leasing Group JSC were opened on KASE.
- ▲ Common shares KZAL) of KAZAKHALTYN Mining-Metallurgical Concern JSC were excluded from KASE official list at the initiative of their issuer and KZ1C00001304 (IRPM) of Irtysh-Polymetal JSC at the initiative of their issuer.
- BCC Invest JSC relinquished its market-maker status on KASE for bonds KZ2D00005949 (NCOMb1) of Fincraft Group LLP.
- ▲ BCC Invest JSC was <u>assigned</u> the market-maker status on KASE for bonds KZ2C00004133 (JSBNb1) of "Otbasy bank" house construction savings bank JSC.
- ▲ Common shares KZ1C00000546 (IDAI) of Investment House "Astana-Invest" JSC were <u>admitted</u> to circulation on KASE in the sector "Unlisted securities".

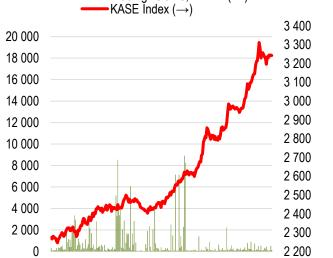
ISSUER NEWS AND ANNOUNCEMENTS

- ▲ The Ministry of Finance of Kazakhstan raised KZT10.6 bn on KASE by placing MEUKAM-084 of issue 18 (KZKD00001137, MUM084_0018) and MEUKAM-084 of issue 17 (KZKD00000881, MUM084_0017).
- "Otbasy bank" house construction savings bank JSC <u>raised</u> KZT30.2 mln on KASE by placing bonds KZ2C00004133 (JSBNb1) at 10.80 % per annum.
- ANNOUNCEMENT: On May 17, a conference of Halyk Savings Bank of Kazakhstan JSC will be held to announce financial results for the first quarter of 2021.
- Halyk Finance JSC <u>announces</u> a teleconference for potential Kazakh investors within the framework of a possible issue of Eurobonds of Development Bank of Kazakhstan JSC.
- ▲ Development Bank of Kazakhstan JSC announces the results of offering two new issues of Eurobonds.
- ▲ Kaspi.kz JSC reported financial results for the first quarter of 2021 in English.
- ▲ KAZ Minerals PLC <u>provided</u> information in English on the acceptance by shareholders of an offer to buy back 266,730,147 ordinary shares of GB00B0HZPV38 (GB_KZMS).
- ▲ KAZ Minerals PLC <u>provided</u> information in English on the planned delisting of common shares GB00B0HZPV38 (GB_KZMS) on the LSE and KASE on May 11, 2021 and the general meeting of shareholders on May 12, 2021.
- KAZ Minerals PLC has provided its production report for the first quarter of 2021 in English.
- ▲ NOSTRUM OIL & GAS PLC announces its 2020 operating results and operating results for the first quarter of 2021.
- Kcell JSC reported financial results for January-March 2021.

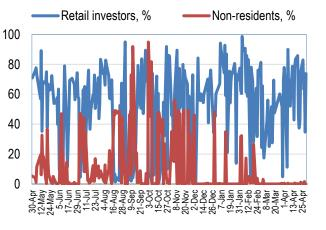
30.04.2021		Trends (%)			
KASE Index	3 242,81	0,2	4,2		
First class of liquidity	Price	∆ 7d	Δ1m		
Halyk Savings Bank of Kazakhstan	153,0	4,2	1,3		
Bank of America Corporation	17 409,9	4,1	7,0		
KAZ Minerals	4 500,0	4,0	-8,3		
Sberbank Russia	1 720,6	3,9	4,1		
VTB Bank	0,3	3,6	31,8		
Freedom Holding Corp.	21 592,1	3,5	-1,6		
Gazprom	1 340,6	1,7	3,9		
KEGOC	1 739,1	1,1	4,5		
KazTransOil	1 130,0	0,9	1,8		
Kcell	2 541,0	0,2	6,5		
Kazakhtelecom, preferred shares	15 461,0	-0,9	18,9		
Bank CenterCredit	232,2	-1,0	-2,0		
Aeroflot	425,0	-1,1	-1,2		
Kazakhtelecom	30 000,0	-2,6	11,5		
NAC Kazatomprom	12 098,0	-3,2	14,7		
Material advisor to also and health Public at the source					

Note: Index stocks are highlighted in green

KASE Index shares ■ Trading volume, KZT M (←)



Retail investors & non-residents, %



KASE index grew by 0.2% – to 3,242.81 points. The largest number of deals among index shares was made with ordinary shares of Halyk Bank – 2,235 deals (45.1% of the total share). The largest trading volume fell on securities of KazTransOil – KZT323.1 mln (35.9% of the total share).

KAZ Minerals shares gained 4% ahead of the delisting. KAZ Minerals Group announced production results for the first quarter of 2021: the copper production decreased by 3.3% YoY – to 72.4 thousand tons; the gold production decreased by 28% to 39.9 thousand ounces; the silver production – by 3.8% to 763 thousand ounces. 67.8 thousand tons of copper were sold, which is lower than the volume produced by the company. The report notes that the decline in sales was caused by delays in deliveries at the Chinese-Kazakh border in connection with COVID-19.

Copper prices, meanwhile, on the London Metal Exchange (LME) reached 10-year highs – \$9.75 thousand per ton. Copper's current momentum has been fueled by the global economic recovery, Biden's infrastructure plan, which focuses in particular on electric vehicles and green energy, and the economic boom in China.

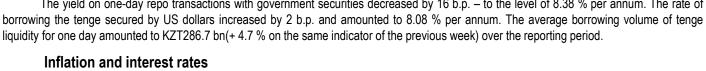
Meanwhile, shareholders of Kazakhstan Electricity Grid Operating Company (KEGOC) at the Annual General Meeting (AGM) of shareholders decided to distribute KZT19.5 bn on payment of dividends for the second half of 2020 at KZT75.01 per share. Thus, dividends for the second half of 2020 increased 1.5 times YoY. For the first half of 2020, KZT20 bn were distributed as dividends. Shareholders decided to allocate KZT39.5 bn, or 74% of KEGOC's net income for 2020, on payment of dividends. The remaining amount of KZT13.9 bn, will be retained by KEGOC for development. Dividends will be paid start from May 12, 2021, the list of shareholders who will receive dividends will be published on May 11. KEGOC shares gained 1.1%.

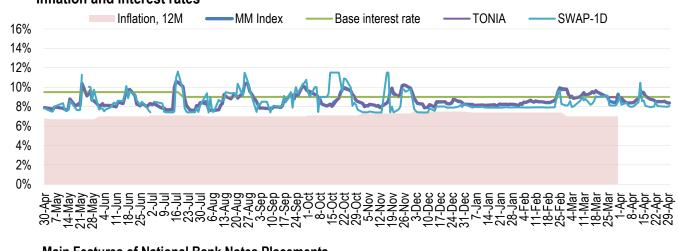
The market value of Kcell increased by 0.2%. Shares of the mobile operator rose against the background of the release of financial statements for the first quarter of 2021, according to which the company's net income under IFRS increased by 33.8%, to KZT7.5 bn. Kcell's Chief Executive Officer Yuri Kharlamov, quoted in the announcement, noted that EBITDA, excluding one-off items, showed a remarkable 21.3% growth due to significant revenue growth and "ongoing efforts to optimize costs". In addition, he stressed that ARPU (average revenue per user) increased by 4.5%, which was facilitated by the "improved quality of the subscriber base". In addition, in the first three months of 2021, Kcell practically completed the first stage of the implementation of the network integration project with the Kazakhtelecom JSC group.

The main outsider of the trading week were shares of Kazatomprom, which lost 3.2%. Meanwhile, NYMEX uranium futures traded below \$30 a pound in April after Cameco announced plans to resume production at the Cigar Lake uranium mine after operations were suspended in December last year due to the COVID-19 outbreak in the region.

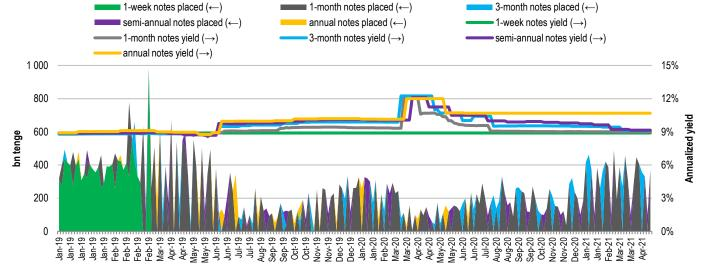
3

The yield on one-day repo transactions with government securities decreased by 16 b.p. - to the level of 8.38 % per annum. The rate of borrowing the tenge secured by US dollars increased by 2 b.p. and amounted to 8.08 % per annum. The average borrowing volume of tenge



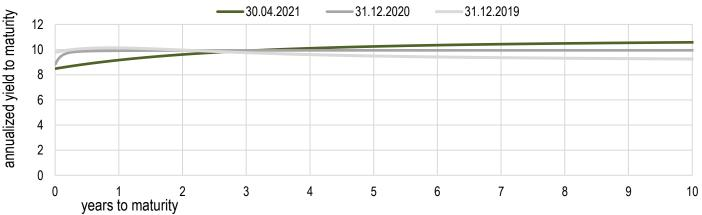


Main Features of National Bank Notes Placements



^{*} weighted average yield on all currency swap transactions with the US dollar.

Risk-free yield curve (non-indexed GS)



The exchange rate of the US dollar against the tenge decreased by KZT1.98 (0.5%) – to KZT428.75. The total trading volume amounted to \$530 million (+ 9.5% on the same indicator of the previous week). The total number of deals for purchase and sale of the US dollar amounted to 1,331 (+97 on the same indicator of the previous week). The maximum price was KZT430.25 per US dollar, the minimum – KZT427.40.

The tenge strengthened against the US dollar for almost the entire week, however, it slightly corrected in Friday trading. The tenge was appreciating amid rising oil prices, which, in turn, rose on signals of demand recovery.

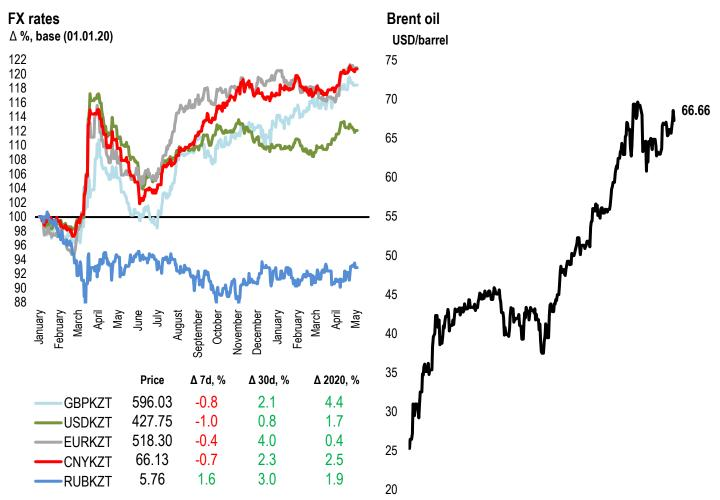
Oil quotes switched to growth after the OPEC+ technical committee raised its outlook for demand. Experts from the OPEC+ technical committee on Monday raised their outlook for oil demand growth in 2021 to 6 million barrels per day (bpd) from 5.6 million bpd expected in March. At the same time, the technical committee warned that the difficult epidemiological situation in India, Japan and Brazil could limit the increase in oil demand.

In addition, the oil market was supported by optimism about global demand. Thus, the indicator of demand for petroleum products in the United States rose to a maximum in more than two months, according to Bloomberg. Investors also expect that fuel consumption in China may increase, taking into account the upcoming long weekend, during which traditionally Chinese residents are actively traveling.

Meanwhile, Goldman Sachs expects "the sharpest jump in oil demand ever" in the next six months – by 5.2 million barrels per day (b/d). Goldman predicts a 13.5% rise in commodity prices over the next six months amid the lifting of coronavirus restrictions, faster vaccinations, low interest rates and a weakening dollar. At the same time, analysts note that the easing of restrictions on international travel in May will lead to a recovery in demand for aviation fuel by 1.5 million b/d.

The price of July Brent oil futures on the London ICE Futures exchange on Friday closed at \$66.66 per barrel (+ 0.8%). The exchange rate of the US dollar against the Russian ruble on the Moscow Exchange made up 75.2073 rubles (+ 0.3%).

The value of the Russian ruble increased by KZT0.0227 (0.4%) – to KZT5.7400. The Chinese yuan fell in price by KZT0.0717 (0.1%) – to KZT66.3329. The euro has risen in price by KZT3.53 (0.7%) – up to KZT518.76.



Note: The chart and the table are based on the official market rates of the NBK. NBK rates may differ from KASE rates.

Apr-20 Jun-20 Aug-20 Oct-20 Dec-20 Feb-21 Apr-21

05/07

Kazakhstan statistics

Reserve money, KZT bn

Money supply, KZT bn

S&P Global

Moody's

FitchRatings

April 26-30, 2021

Annual inflation

Unemployment level (Apr)

Gross international reserves of NBK, USD bn

Кредитные рейтинги Казахстана

MONEY

FX MARKET

GLOBAL ,

<u> </u>	MARKET	M	ARK	ET _						MAR	KETS	
Global indices Commodit				Commodition	es market				30.04.2021			
Name		Value -		Tre	nd %	Futures Name			Price	Trend %		
		v alue –	7d	1m	1y	7d	INAIIIE		Filce	7d	1m	1y
	S&P 500	4 181,17	0,0	5,2	43,6	0,1	Oil (Brent)		67,25	1,7	5,8	166,1
	Dow Jones	33 874,85	-0,5	2,7	39,1	-0,5	Oil (WTI)		63,58	2,3	7,5	237,5
	RTS	1 485,03	-1,8	0,5	32,0	-1,6	Natural gas		2,93	7,4	12,4	50,4
	MICEX	2 285,53	0,0	0,0	0,0	-1,6	Copper		447,90	3,3	12,1	90,3
*:	Hang Seng	28 724,88	-1,2	1,2	16,6	-1,8	Iron		1 235,00	1,0	5,2	78,7
	SS CSI 300	5 123,49	-0,2	1,5	30,9	0,0	Gold		1 769,13	-0,5	3,6	4,9
····	Euro Stoxx 50	3 974,74	-1,0	1,4	35,8	-0,7	Silver		25,85	-0,9	5,4	73,5
4	FTSEuroFirst	4 369,00	0,0	1,6	27,1	-0,1	Wheat		742,50	4,5	20,1	40,2
#	FTSE 100	6 969,81	0,5	3,8	18,1	0,5						
	KASE	3 242,81	0,2	4,2	42,5							
Economic calendar					Currency	Fore	Forecast Previo		evious			
05/0	04 Manufact	Manufacturing PMI (Apr)						RUB	5		51.1	
05/0	05 Crude oil	reserves						USD	-2.1	91M	C	.090M
05/0	06 PMI in se	rvice sector	(Apr)					GBP	60	60.1 60.4		60.1
05/0	Decision	Decision on interest rate (May)					GBP	0.10%		(0.10%	
05/0	06 Number o	Number of initial claims for unemployment benefits						USD	54	540K		553K

Economi	c calendar	Currency	Forecast	Previous
05/04	Manufacturing PMI (Apr)	RUB		51.1
05/05	Crude oil reserves	USD	-2.191M	0.090M
05/06	PMI in service sector (Apr)	GBP	60.1	60.1

Note: the calendar contains the most significant economic events of the current week according to KASE analysts opinion

USD

Value

7.0%

34,674

9,173.8

25,392

BBB-/A-3- stable

Baa3 positive

BBB stable

Rating

5.8%

As of

04/01/21

02/01/21

01/01/21

01/01/21

Date

03/06/21

02/17/21

02/20/21

6.0%

Beginning 2020

5.6%

35,638

8,652.5

20,875.8

Previous

BBB- stable

Baa3 positive

BBB stable

5

B - billions

M - millions K - thousands

CONTACT INFORMATION











Address: Republic of Kazakhstan, 050040, Almaty, Baizakov St., 280, Business Center "Almaty Towers"

Tel.: +7 (727) 237 53 00



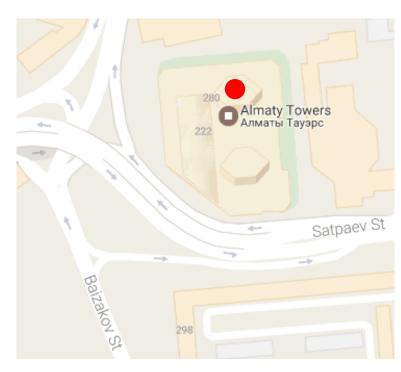
Corporate website



Contact us



Corporate Events Calendar of KASE listed Companies



The information contained therein was gathered by the employees of Kazakhstan Stock Exchange JSC (KASE). KASE does not guarantee the completeness and accuracy of the information contained in this report, as well as its reliability. Neither KASE, nor any of the employees are liable for any direct or indirect loss (damage) arising from the use of this report or information / analysis presented therein. KASE does not assume any responsibility to update this report on a regular basis or notify of all changes that have occurred.

KASE draws investors' attention to the following factors:

- 1. return on investment in financial instruments depends on a variety of market and non-market factors. In particular, the actual income of an investor may change depending on the fluctuations in interest rates, changes in taxation, FX movements, changes in quotations of securities, market indexes, changes in production and financial performance of companies, and other factors;
- 2. previous results do not necessarily affect the future results with the future estimations based on the assumptions that may not materialize. The value of any investment or income may go down and up, as a result the investors might not receive the entire invested amount back. For the investments in non-universally recognized markets, the investors may experience various difficulties, including selling them or obtaining the reliable information about their value or the risks involved;
- 3. report does not take into account the individual financial characteristics and aims of those receiving it.

KASE recommends that the investors independently evaluate the feasibility of certain investments and strategies and encourages the investors to use the services of financial consultants.

KASE reserves all rights for the report. This analytical material can be copied and/or distributed in full or in part upon written permission of KASE