

KASE NEWS

- ▲ KASE <u>held</u> an online press briefing on the results of the exchange market for January 2021.
- ▲ Trades were opened on KASE in bonds <u>KZ2C00007300</u> (KFUSb8) of Kazakhstan Sustainability Fund JSC, <u>KZ2P00007206</u> (MFRFb1) of MFO "R-Finance" LLP, <u>KZ2C00007011</u> (IDFRb2) of Industrial Development Fund JSC, international bonds US91282CAV37 (US 06 118107R and US944) of US Treasury Department.
- ▲ Trades in common shares <u>KZ000A0ETF32</u> (ATFB) of ATFBank JSC and <u>securities</u> of AsiaCredit Bank JSC were suspended on KASE.
- ▲ AsiaCredit Bank <u>was excluded</u> from participation in trades on KASE and stripped of the status of a clearing participant.
- ▲ International bonds XS1940060046 (IFC_e3) of the International Finance Corporation were excluded from KASE official list due to the expiration of the circulation period, <u>bonds</u> KZ2C00005973 (BTDVb1) and KZ2C00006179 (BTDVb2) of Kazakhstan Housing Company JSC due to their cancellation, international bonds XS0918291151 (ECTRe1) of Eastcomtrans LLP due to their early repayment.
- ▲ Common shares KZ1C00003821 (ZHLT) of Zhaltyrbulak JSC <u>are included</u> in the "shares" sector of KASE alternative market.
- ▲ Bonds KZ2C00007318 (KFUSb9) of Kazakhstan Sustainability Fund JSC are included in the <u>List T+</u> and the Collateral List T+, in the GS basket with the CCP and the NBRK basket with the CCP.
- ▲ International bonds XS2294363416 (ASDBe6) of Asian Development Bank <u>were included</u> in the sector "Securities of International Financial Organizations" of KASE official list.
- ▲ Raiffeisenbank JSC <u>was admitted</u> to foreign members of KASE in the "currency" category.

ISSUER NEWS AND ANNOUNCEMENTS

- ▲ The Ministry of Finance of Kazakhstan raised KZT86.3 bn on KASE by placing MEUKAM-096 of issue 11 (KZKD00001095), MEUKAM-240 of the first issue (KZKD00000550) and MEKKAM-12 of issue 149 (KZK100000258).
- ▲ MFO "R-Finance" LLP raised KZT200.7 mln on KASE by placing bonds KZ2P00007206 (MFRFb1).
- ▲ National managing holding "Baiterek" JSC redeemed on KASE 40.0 million of its bonds <u>KZ2C00006088</u> (BTRKb2) and 25.0 mln of its bonds <u>KZ2C00006203</u> (BTRKb3).
- ▲ <u>Kazakhstan</u> Sustainability Fund JSC raised KZT38.5 bn on KASE by placing bonds <u>KZ2C00007300</u> (KFUSb8) and KZ2C00007326 (KFUSb10).
- ▲ Kcell JSC reported its financial results for 2020.
- ▲ KAZ Minerals PLC <u>provided</u> information in English on the increase in the offer to shareholders of the company from NOVA RESOURCES B.V.
- ▲ Freedom Holding Corp. announced financial results for the third quarter of fiscal year 2021.

Тренды (%)

EQUITIES

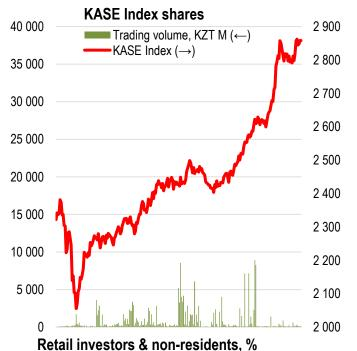
MARKET

12.02.2021



IL.VL.LVL I		i perigoi (70)		
Индекс KASE	2 858,41	0,0	1,9	
Первый класс ликвидности	Цена	∆7д	∆1м	
Freedom Holding Corp.	24 699,0	18,7	16,7	
Газпром	1 250,0	2,5	-2,3	
НАК Казатомпром	8 061,0	2,0	-0,5	
КазТрансОйл	1 002,5	1,3	-2,1	
KAZ Minerals	4 518,0	1,2	16,1	
Аэрофлот	399,0	0,8	-5,0	
Народный банк	138,0	0,7	7,6	
Bank of America Corporation	13 860,7	0,7	0,4	
Казахтелеком, прив. акции	13 000,0	0,4	1,0	
Банк ВТБ	0,2	0,0	0,0	
KEGOC	1 684,9	-0,4	-0,8	
Сбербанк	1 487,1	-1,8	-4,6	
Банк ЦентрКредит	207,1	-1,8	-3,9	
Kcell	2 510,0	-2,0	-11,6	
Казахтелеком	26 720,0	-2,8	1,2	

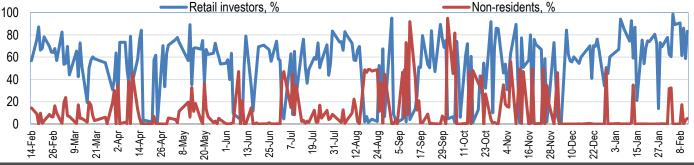
Note: Index stocks are highlighted in green



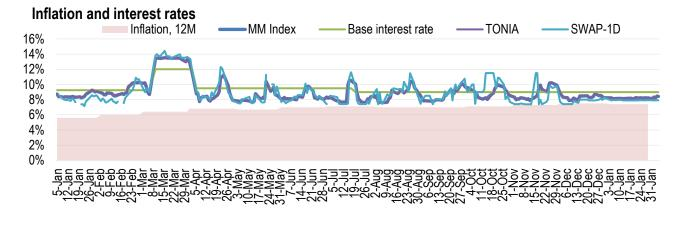
KASE Index rose by 0.02 % to 2,858.41 points. The largest number of deals among index shares was made with ordinary shares of Halyk Bank – 977 deals (27.9% of the total portion). The largest trading volume also fell on the securities of Halyk Bank -KZT336.2 mln (47.7% of the total portion).

The leaders of growth were stocks of Kazatomprom, which went up in price by 2 %. The nuclear stocks were supported by the news that Cameco has decided to postpone the re-commissioning of Cigar Lake, the world's largest uranium mine, indefinitely. The company said its production start date was dependent on its ability to maintain secure and stable operating protocols. We remind you that Cameco has suspended operations at the mine due to the outbreak of coronavirus in the region. Against the background of this news, VTB Capital retained its "buy" recommendation with a 12-month target price of \$24 per share. On the LSE, meanwhile, the company's GDRs increased by 7.1% - to \$20.4, which is equivalent to KZT8,519.04 per share at the official exchange rate of the National Bank on February 12. Meanwhile, NYMEX uranium futures are trading at \$29 a pound, down from the four-year high of \$34 a pound seen in May 2020.

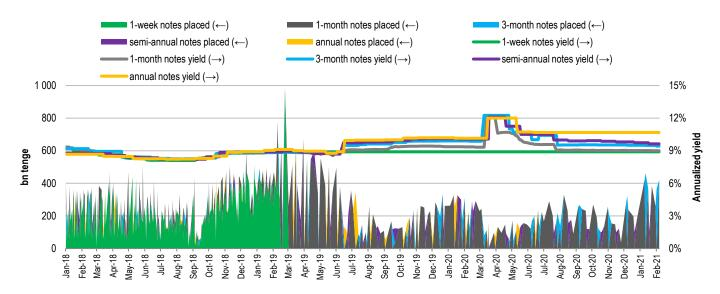
Kcell shares declined by 2% over the week after the release of the financial report for 2020. The telecom operator in the past year increased its net income 1.8 times under IFRS - to KZT17.6 bn, while the number of subscribers decreased by 2.7% to 8.055 million subscribers. Net sales increased by 11.5% amounting to KZT174.7 bn. Mobile phone sales in 2020 grew by 81.4% compared with 2019, with an increase of 75.5% in the fourth guarter. The company notes that the release of the iPhone 12 was an additional stimulus for growth in mobile phone sales in Q4, which led to an increase in Kcell's overall share of the mobile phone market. Revenue from services increased by 1.8% to KZT140.1 bn. In addition, on February 9, the company announced that an extraordinary general meeting of shareholders of Kcell JSC will be held on February 26, the agenda of which will include the only issue "On the election of members of the Board of Directors of Kcell JSC". Against this background, shares of the parent company of Kcell - Kazakhtelecom - also decreased by 3%, becoming the main outsiders of the trading week.



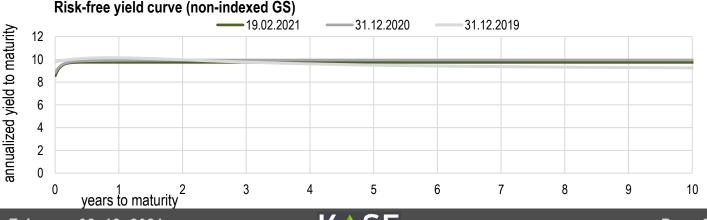
The yield on one-day repo transactions with government securities increased by 9 b.p. to the level of 8.56% per annum. The rate of borrowing the tenge secured by US dollars increased by 2 b.p. amounting to 7.93% per annum. The total volume of borrowing the tenge liquidity for one day amounted to KZT2.1 trln (+ 16.7% on the same indicator of the previous week) over the week.



Main Features of National Bank Notes Placements



^{*} weighted average yield on all currency swap transactions with the US dollar.





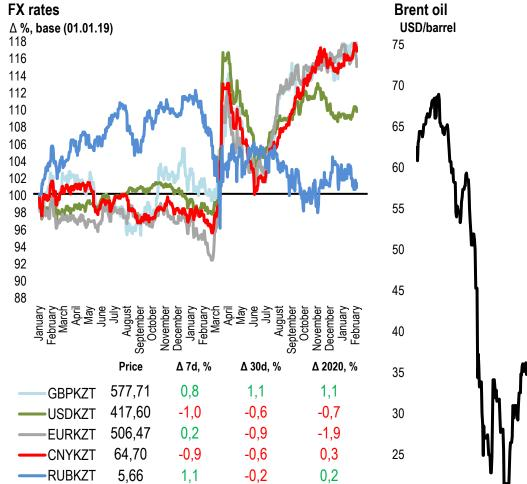
The exchange rate of the US dollar against the tenge decreased by KZT1.63 (0.4%) to KZT418.86. The total trading volume amounted to \$ 460.7 million (-24.5% to the same indicator of the previous week). The total number of deals for purchase and sale of the US dollar amounted to 1,432 (-301 on the same indicator of the previous week). The maximum price was KZT419.50 per US dollar, the minimum was KZT417.15.

The tenge was supported by the rise in oil prices in the first half of the week. Brent crude traded above \$60 a barrel amid strong demand from China despite new coronavirus outbreaks in the country. Bloomberg reports that as of February 5, the maximum number of tankers carrying a total of 250 million barrels of oil were heading for Chinese ports in six months. Oil prices are also supported by the limitation of the production volume by Saudi Arabia in February-March in excess of its quota, while the limitation of production by other OPEC+ countries continued.

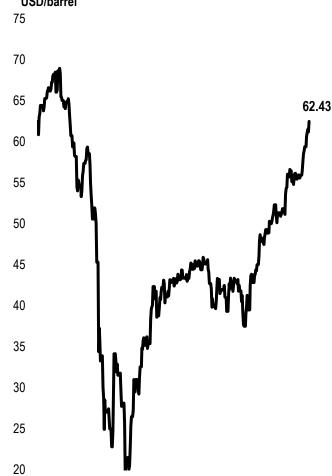
On Friday, after strengthening for 8 days in a row, the tenge weakened slightly against the background of oil prices correction. Oil prices decreased during Friday's trading amid deteriorating forecasts about demand for "black gold". Updated forecasts from the IEA and OPEC have raised concerns about the outlook for oil demand. In 2021, OPEC expects an increase in oil consumption by 5.8 mln bpd, which is 100 thousand bpd less than the forecast of the previous month, to 96.05 mln bpd. Meanwhile, the IEA has lowered its forecast for global oil demand in 2021 by 100,000 bpd to 5.4 mln bpd. Global demand will hit 96.4 mln bpd this year, recovering about 60% of the losses claimed by the pandemic in 2020, according to the agency's report.

The price of March Brent oil futures on the London ICE Futures exchange on Friday closed at \$62.43 per barrel (+5.2%). The exchange rate of the US dollar against the Russian ruble on the Moscow Exchange amounted to 73.7114 rubles (-1.3%).

The value of the Russian ruble increased by KZT0.0849 (1.5%) to KZT5.6729. The Chinese yuan rose in price by KZT0.0833 (0.1%) to KZT65.0833.



Note: The chart and the table are based on the official market rates of the NBK. NBK rates may differ from KASE rates.



Dec-19 Feb-20 Apr-20 Jun-20 Aug-20 Oct-20 Dec-20 Feb-21

18.02

18.02

19.02

19.02

19.02

benefits

Crude oil reserves

PMI services

Kazakhstan statistics

Reserve money, KZT bn

Money supply, KZT bn

S&P Global

Moody's

Kazakhstan credit ratings

FitchRatings

February 08-12, 2021

Annual inflation

Manufacturing PMI Germany (Feb)

FRS monetary policy report

Gross international reserves of NBK, USD bn

USD

USD

EUR

GBP

USD

Value

7.1%

31,561

8,428.3

22,438.2

Rating

BBB- stable

Baa3 stable

BBB stable

KASE

765K

-2.429M

56.5

As of

08/01/20

06/01/20

06/01/20

06/01/20

Date

09/10/18

07/26/17

09/28/18

848K

-6.644M

57.1

39.5

B - billions

M - millions K - thousands

Beginning 2019

5.3%

30,927

5,995.7

20,813.4

Previous

Page 5

BBB- stable

Baa3 stable

BBB stable



ı	MARKET) IMC	ONE	Y IVI <i>F</i>	AKKEI	F.	X MARKE I	GLC	JBAL	MAKI	KEIST
Globa	al indices					(Commodities market		12.02	.2021	
Name		Value –	Trend %		Futures	es Name	Price	Trend %			
			7d	1m	1y	7d	Name	FIICE	7d	1m	1 <u>y</u>
	S&P 500	3 934,83	1,2	3,3	16,6	1,3	Oil (Brent)	62,43	5,2	11,4	10,8
	Dow Jones	31 458,40	1,0	1,3	6,9	1,1 (Oil (WTI)	59,47	4,6	12,4	15,7
	RTS	1 461,99	2,1	-1,7	-5,3	2,1 1	Natural gas	2,91	1,7	6,8	59,5
	MICEX	2 285,53	0,0	0,0	0,0	2,1 (Copper	378,80	4,5	4,7	45,0
	Hang Seng	30 173,57	3,0	6,9	8,8	3,0 I	ron	1 155,00	0,0	1,1	75,0
	SS CSI 300	5 807,72	5,9	4,1	46,7	5,6 (Gold	1 824,23	0,6	-1,2	15,7
••••	Euro Stoxx 50	3 695,61	1,1	2,2	-3,9	1,2 \$	Silver	27,33	1,1	6,9	55,1
•	FTSEuroFirst	4 077,00	1,3	0,8	-9,8	1,3 \	Nheat	636,75	-0,7	-3,6	17,0
	FTSE 100	6 589,79	1,5	-2,3	-11,6	1,4					
	KASE	2 858,41	0,0	1,9	23,1						
Economic calendar						Currency	Forecast		ļ	Previous	
Publication of the minutes of the ECB meeting on monetary policy							ng on EUR				
1Ω	Number o	f initial a	pplica	ation	s for u	unemploy	yment	76	5K		0.10k/

Note: the calendar contains the most significant economic events of the current week according to KASE analysts opinion

CONTACT INFORMATION











Address: Republic of Kazakhstan, 050040, Almaty, Baizakov St., 280, Business Center "Almaty Towers"

Tel.: +7 (727) 237 53 00



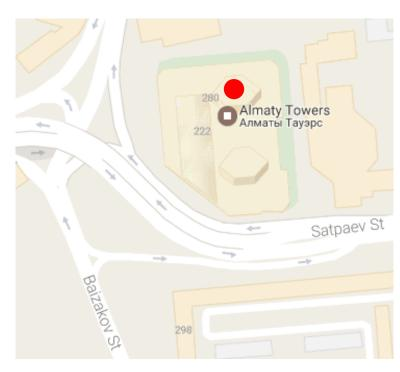
Corporate website



Contact us



Corporate Events Calendar of KASE listed Companies



The information contained therein was gathered by the employees of Kazakhstan Stock Exchange JSC (KASE). KASE does not guarantee the completeness and accuracy of the information contained in this report, as well as its reliability. Neither KASE, nor any of the employees are liable for any direct or indirect loss (damage) arising from the use of this report or information / analysis presented therein. KASE does not assume any responsibility to update this report on a regular basis or notify of all changes that have occurred.

KASE draws investors' attention to the following factors:

- 1. return on investment in financial instruments depends on a variety of market and non-market factors. In particular, the actual income of an investor may change depending on the fluctuations in interest rates, changes in taxation, FX movements, changes in quotations of securities, market indexes, changes in production and financial performance of companies, and other factors;
- 2. previous results do not necessarily affect the future results with the future estimations based on the assumptions that may not materialize. The value of any investment or income may go down and up, as a result the investors might not receive the entire invested amount back. For the investments in non-universally recognized markets, the investors may experience various difficulties, including selling them or obtaining the reliable information about their value or the risks involved;
- 3. report does not take into account the individual financial characteristics and aims of those receiving it.

KASE recommends that the investors independently evaluate the feasibility of certain investments and strategies and encourages the investors to use the services of financial consultants.

KASE reserves all rights for the report. This analytical material can be copied and/or distributed in full or in part upon written permission of KASE