

### **KASE NEWS**

- ▲ KASE's Board of Directors <u>made a decision</u> to offer 119,000 common shares KZ1C00001213 (KASE) taking into account the exercise by the Exchange's shareholders of the preemptive purchase right.
- ▲ ForteFinance JSC was admitted to KASE members in the "stock" and "derivatives" categories.
- <u>Amendments</u> to the Listing Rules and the Rules for determining the amounts, terms and procedure for payment of listing fees, <u>amendments</u> to the Rules for cash settlements on deals with the central counterparty in the stock market, <u>amendments</u> to the Rules for execution of exchange activities and the <u>Policy</u> of sustainable development of Kazakhstan Stock Exchange JSC were put into effect.
- ▲ Bonds KZ2D00006913 (SBERb12) of SB Sberbank of Russia JSC <u>were included</u> in KASE official list under the category "bonds" of the main market.
- ▲ Halyk Finance JSC <u>waived</u> the status of a market-maker on KASE for international bonds XS0274618247 (ATFBe7) of ATFBank JSC.
- ▲ Trades in bonds <a href="KZ2C00006906">KZ2C00006906</a> (KFUSb1) of Kazakhstan Sustainability Fund JSC, <a href="KZ2C00006823">KZ2C00006823</a> (BTDVb7) of Mortgage Organization "Kazakhstan Mortgage Company" JSC were opened on KASE.
- ▲ Bonds KZ2C00006906 (KFUSb1) of Kazakhstan Sustainability Fund JSC are included in the <u>List T+ and Collateral</u> <u>List T+</u>, in the <u>GS basket without the CCP</u>, in the <u>GS basket with the CCP</u> and in the <u>NBRK basket with the CCP</u>.
- ▲ Common shares KZ1C00000629 (CAHO) of CHINATOWN JSC were admitted to the "Non-listing securities" sector.
- ▲ Trades in international bonds XS0925015074, US46639UAA34 (KMGZe6) and XS1595713279, US48667QAM78 (KMGZe10) of National Company "KazMunayGas" JSC <u>have been suspended</u>.

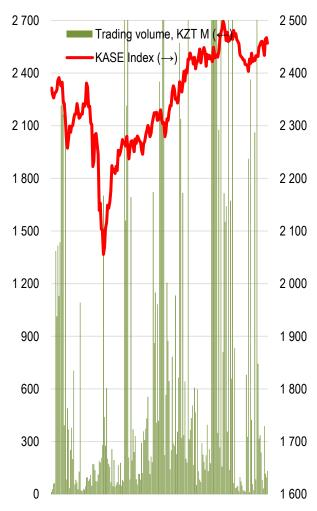
## **ISSUER NEWS AND ANNOUNCEMENTS**

- ▲ The Ministry of Finance of Kazakhstan raised KZT183.6 bn on KASE by placing MEUKAM-216 of the first issue (KZKD00000972), MEUKAM-120 of issue 17 (KZKD00000899), MEUKAM-144 of the first issue (KZKD00000261), MEUKAM-096 of issue 11 (KZKD00001095), MEUKAM -108 of issue 11 (KZKD00000816), MEUKAM-216 of the second issue (KZKD00001079), MEUKAM-084 of issue 17 (KZKD00000881), MEUKAM-108 of issue 13 (KZKD00001087).
- ▲ Wholesale and retail trade venture JSC raised KZT3.4 bn on KASE by placing bonds <u>KZ2C00004539</u> (ORPTb1) with a yield of 10.4900 % per annum and <u>KZ2C00006187</u> (ORPTb2) with a yield of 10.5000 % per annum.
- ▲ Kazakhstan Sustainability Fund JSC raised KZT9.7 bn on KASE by placing bonds KZ2C00006948 (KFUSb2) with a yield to maturity of 10.8800 % per annum.
- ▲ KazTransOil JSC reported on the results of production activities for nine months of 2020.
- ▲ Tethys Petroleum Limited <u>provided</u> results of operations for nine months of 2020.
- ▲ KAZ Minerals PLC <u>provided</u> recommendations to shareholders on the acquisition of shares by NOVA RESOURCES B.V.
- ▲ NC KazMunayGas JSC <u>announced</u> the results of meetings and tender offers in respect of bonds XS0925015074, US46639UAA34 (KMGZe6) and XS1595713279, US48667QAM78 (KMGZe10).

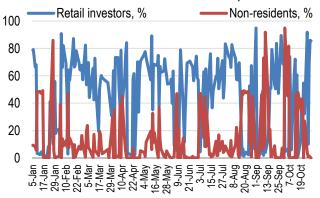
According to the results of the week, KASE index went down by 0.1 % to 2,456.92 points. The largest number of deals among index stocks during the week was made with common shares of KAZ Minerals – 455 deals. The largest volume of trades fell on securities of Kcell –

KZT305.0 mln. (39.8 % of the total volume over the week).

#### **KASE Index shares**



### Retail investors & non-residents, %



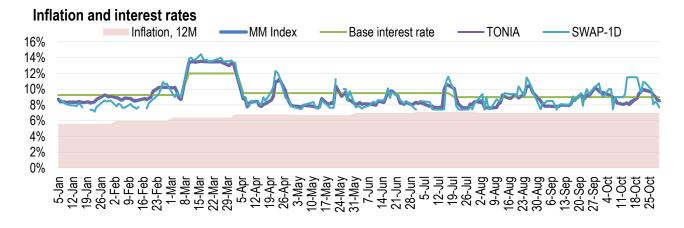
/					
30.10.2020		Trends (%)			
KASE Index	2 456,93	0,4	1,3		
First class of liquidity	Price	∆ 7d	Δ 1m		
KAZ Minerals	3 271,0	6,3	14,0		
Kcell	2 720,0	0,9	5,4		
Bank CenterCredit	218,0	0,9	-2,9		
Kazakhtelecom, preferred shares	12 350,0	0,0	2,5		
Halyk Savings Bank of Kazakhstai	109,2	-0,1	-6,7		
KazTransOil	800,0	-0,3	-0,1		
Sberbank Russia	1 200,0	-1,0	-4,0		
Kazakhtelecom	25 112,0	-1,3	0,5		
Aeroflot	364,9	-1,4	-12,3		
NAC Kazatomprom	6 050,0	-1,6	-1,6		
KEGOC	1 676,6	-2,8	-2,2		
Bank of America Corporation	10 282,2	-3,5	-1,3		
Freedom Holding Corp.	12 013,0	-4,2	15,6		
Gazprom	890,2	-4,3	-14,4		
VTB Bank	0,2	-5,0	0,0		
A.1					

Note: Index stocks are highlighted in green

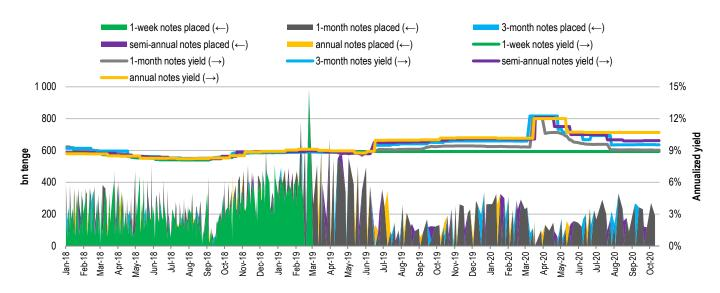
Under pressure from external factors, such as the introduction of new quarantine measures to curb the growth rate of COVID-19 infection and lower prices of risky assets, KASE Index closed in the "red zone". Only two companies managed to demonstrate growth. The growth leaders were stocks of KAZ Minerals, which gained 5.5 % on the background of the news about the desire of two largest co-owners of the company, Vladimir Kim and Oleg Novachuk, who together own 39.4% of KAZ Minerals, to buy out shares of minority shareholders. The offer was made to minority shareholders through Nova Resources B.V., which offers £6.4 per share of KAZ Minerals, which corresponds to a capitalization of the entire company of £3 billion and represents a 12.1 % premium to the closing price on October 27. In the company making the offer, Kim and Novachuk own 63.5% and 36.5 %, respectively. To fund the buyout, Nova Resources is securing a loan from VTB Bank. The company's quotations increased by 5.5 % - up to KZT3,271.00. Meanwhile, shares of KAZ Minerals on the London Stock Exchange (LSE) at the close of trading on KASE traded at a price of GBP6.28 (KZT3,530.87 at the exchange rate of the National Bank as of October 30). At the official exchange rate of the British pound to the tenge on Friday, the quotes of KAZ Minerals shares on KASE showed an 8 % growth potential to the level equivalent to 628 pence.

Also, this week, KAZ Minerals provided production results for nine months of 2020. According to the company, copper production in January-September 2020 decreased by 0.2% and amounted to 230 thousand tons. On the contrary, gold and silver production increased by 9.7% and 5.8%, respectively. As the company notes, in the third quarter, COVID-19 did not have a significant impact on the activities and sales of the group, but in the fourth quarter the risk of new restrictions remains. Total copper sales decreased by 1.8% to 228.3 thousand tons. The company explains that the decline was caused by shipment times – deliveries to customers continued with minor delays due to COVID-19 restrictions on the Chinese-Kazakh border. Gold sales also decreased by 5.6% to 159.3 thousand ounces.

The yield on one-day repo transactions with government securities decreased by 116 b.p. over the week. to the level of 8.6% per annum. The rate of borrowing the tenge secured by US dollars decreased by 316 bp. to the level of 7.68% per annum. The average volume of borrowing the tenge liquidity for one day amounted to KZT263.5 billion (+3.6% on the same indicator of the previous week) during the week).



#### **Main Features of National Bank Notes Placements**



<sup>\*</sup> weighted average yield on all currency swap transactions with the US dollar.

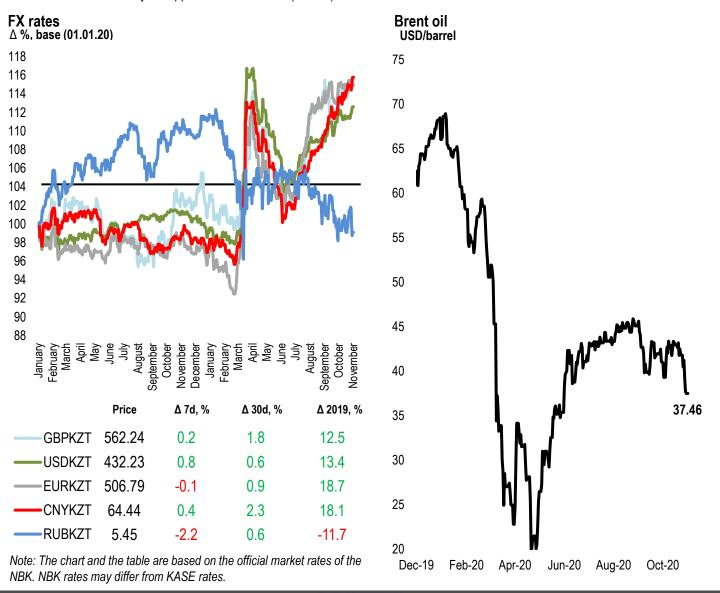


According to the results of the week, the US dollar exchange rate against the tenge increased by KZT4.73 (+ 1.1%) to KZT432.64. The total trading volume over the week amounted to USD974.85 mln (+149.0% on the same indicator of last week). The total number of US dollar purchase and sale deals amounted to 1,966 (+796 on the previous week). The maximum price was KZT433.00 per US dollar, the minimum – KZT428.50.

The tenge depreciated against the US dollar over the week against the background of investors getting rid of risky assets and falling oil prices. Oil ends October with the highest decline since May and the second consecutive month-long decline. Investor concerns about the energy demand are on the rise due to the spreading of COVID-19 infections, which negatively affects oil prices. Market pressure is also coming from the steady increase in oil production in Libya. The state oil company of Libya, the National Oil Corp. (NOC), plans to increase production to over 1 million barrels a day within four weeks. Currently, NOC production is 560 thousand bpd. In addition, the market is under pressure from uncertainty about the results of the US presidential elections, which will be held next week. Meanwhile, data from the US Department of Energy released on Wednesday showed an increase in oil reserves in the country over the week ended October 23, by 4.3 million barrels. In France, meanwhile, a partial lockdown will be introduced from Friday, which will last at least until December.

The cost of January Brent futures on the London stock exchange ICE Futures by 15:30 o'clock, Nur-Sultan time, on Friday increased by 0.5% – to USD38.46 per barrel. The exchange rate of the US dollar against the Russian ruble on the Moscow Exchange had grown by 0.03 % by that time – to RUB78.8928.

The value of the Russian ruble decreased by KZT0.1408 (-2.5%) to KZT5.4688. The euro rose in price by KZT4.30 (+ 0.9%) to KZT506.00. The Chinese yuan appreciated KZT0.5926 (+ 0.9%) to KZT64.7473.



## **IONEY MARKET**

## FX MARKE

## GLOBAL MARKETS



MAR	KET	) MO	NEY	MARK	ΞΤ	<b>FX</b>	MAR	KET	MARKETS		7m	
Global indices							Comm	odities market		30.10	.2020	
N	lame	Value -		Trend		Futures	. 1	Name	Price		end %	
	500		7d		<u>1y</u>	7d			37,46	7d -7,4	1m -8,5	1y -37,8
00000	Jones	3 269,96 26 501,60	-3,9 -4,3	-2,8 <b>7</b> -4,6 -2	,7 0		Oil (Bre	,	35,79		-0,5 -11,0	-37,6 -33,9
RTS		1 066,60	-7,4	-9,5 -25			Natural	,	3,35	10,9	•	27,4
MICI	EX	2 285,53	0,0	•	,0		Coppe	•	304,75	-1,4	0,5	15,5
	g Seng	24 107,42	-3,3	2,8 -10	,4	-3,1	Iron		859,00		-10,6	27,4
_	CSI 300	4 695,33	0,1	2,4 20		•	Gold		1 878,81	-1,2		24,2
	Stoxx 50	2 958,21	-4,7	-7,4 -17	•	•	Silver		23,65		•	30,9
	EuroFirst	3 303,00	-4,0	-6,3 -22	•	•	Wheat		598,50	-3,5	3,5	17,6
W FIS	E 100	5 577,27 2 456,93	-3,7 0,4	-4,9 -23 1,3 9	,1 ,2	-4,5						
		2,450,95	0,4	1,5 9	,∠				_		_	
Econom	ic calendar							Currency	Forec	ast	Р	revious
11/03	US presiden	ntial elections						USD				
11/04	US: crude o	il reserves						USD			4,32	20M
11/05	Russia							RUB			53,7	7
11/05	Great Britair	n: decision or	the ir	nterest ra	te			GBP	0,10%		0,10	)%
11/05	US: Number	r of initial clai	ms foi	unemplo	oymen	nt benefi	ts	USD	733K		751	K
11/05	Fed Interest	Rate Decision	on					USD			0,25	5%
11/06	US: unemplo	oyment level	(Oct)					USD	7,6%		7,99	%
Note: the o	calendar contains	s the most signii	ficant e	conomic ev	ents of	the curre	nt week a	according to KASE	analysts opi	inion	M – m	illions nillions nousands
Kazakhs	tan statistics	S						Value	As	of	Begin	ning 2019
Annual ir	nflation							7.1%	08/01	/20		5.3%
Gross int	ernational res	serves of NBI	K, USE	) bn				31,561	06/01	/20		30,927
Reserve	money, KZT l	bn						8,428.3	06/01	/20		5,995.7
Money s	upply, KZT bn	1						22,438.2	06/01	/20		20,813.4
Kazakhs	tan credit rat	tings						Rating	Da	te		Previous
S&P	Global							BBB- stable	09/1	0/18	BBB-	stable
Mo	ODY'S							Baa3 stable	07/2	6/17	Baa3	stable
Fite	<mark>h</mark> Rating	S						BBB stable	09/2	8/18	BBB	stable
					111	AC	T T					

# **CONTACT INFORMATION**











**Address:** Republic of Kazakhstan, 050040, Almaty, Baizakov St., 280, Business Center "Almaty Towers"

**Tel.:** 8 (727) 237 53 00



Corporate website



Contact us



Corporate Events Calendar of KASE listed Companies



The information contained therein was gathered by the employees of Kazakhstan Stock Exchange JSC (KASE). KASE does not guarantee the completeness and accuracy of the information contained in this report, as well as its reliability. Neither KASE, nor any of the employees are liable for any direct or indirect loss (damage) arising from the use of this report or information / analysis presented therein. KASE does not assume any responsibility to update this report on a regular basis or notify of all changes that have occurred.

KASE draws investors' attention to the following factors:

- 1. return on investment in financial instruments depends on a variety of market and non-market factors. In particular, the actual income of an investor may change depending on the fluctuations in interest rates, changes in taxation, FX movements, changes in quotations of securities, market indexes, changes in production and financial performance of companies, and other factors;
- previous results do not necessarily affect the future results with the future estimations based on the assumptions that may not materialize.
  The value of any investment or income may go down and up, as a result the investors might not receive the entire invested amount back. For the investments in non-universally recognized markets, the investors may experience various difficulties, including selling them or obtaining the reliable information about their value or the risks involved;
- 3. report does not take into account the individual financial characteristics and aims of those receiving it.

KASE recommends that the investors independently evaluate the feasibility of certain investments and strategies and encourages the investors to use the services of financial consultants.

KASE reserves all rights for the report. This analytical material can be copied and/or distributed in full or in part upon written permission of KASE