

## **KASE NEWS**

- ▲ KASE <u>changed</u> parameters of shares included in KASE Index representative list.
- ▲ The lists of securities of the first, second and third classes of liquidity for June 2020 formed.
- ▲ Bonds KZMJ00000834 (VKK024\_083) of local executive authority of East Kazakhstan region included in the Government Securities sector.
- Four issues of Baiterek Development's bonds included in the "bonds" category of KASE Official List's main market.
- ▲ International bonds XS0220743776 (BRKZe3) of the Development Bank of Kazakhstan, bonds KZ2C00002046 (TSBNb14) and KZ2C00002079 (TSBNb17) of First Heartland Jýsan Bank delisted from KASE Official List due to maturity.
- ▲ Trading in Bank RBK's bonds KZ2C00006013 (INBNb8) and ATFBank's bonds KZ2C00003135 (ATFBb15) suspended.
- ▲ Trading in bonds KZ2C00006500 (SKENb3) of SevKazEnergo opens in KASE secondary market sector.
- ▲ KASE Board of Directors approves <u>Regulations</u> on Clearing Members, the <u>Procedure</u> for Execution of Securities Transactions without Central Counterparty and Settlements (gross settlements) and amendments to the <u>Regulations</u> on Methods of Trading in the ASTS+ Trading and Clearing System.

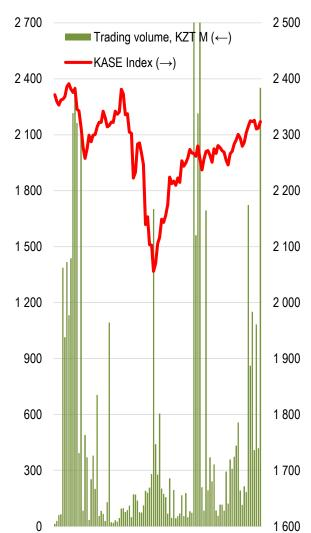
## **ISSUER NEWS AND ANNOUNCEMENTS**

- ▲ Kazakhstan's Ministry of Finance raised KZT60.1 bn on KASE by placing the 18th issue of MEUKAM-120 (KZKD00000907) with weighted average yield to maturity of 10.7620 % APR, the 148th issue of MEKKAM-12 (KZK100000241) with weighted average yield of 10.7189 % APR and the first issue of MEUKAM-144 (KZKD00000261) with weighted average yield to maturity of 10.8854 % APR.
- ▲ BAST places on KASE 14,820 ordinary shares KZ1C00001015 (BAST) for the amount of KZT200.1 mln.
- ▲ Local administration of East Kazakhstan region <u>raised</u> KZT5.0 bn on KASE placing two-year bonds KZMJ00000834 (VKK024\_083).
- ▲ RG Brands <u>bought</u> back 339,352 pieces of its ordinary shares KZ1C00000496 (RGBR) for the amount of KZT464.1 mln on KASE.
- ▲ Kazakhstan Sustainability Fund raised KZT9.4 bn on KASE by placing bonds <u>KZ2C00006476</u> (BASPb7) with weighted average yield of 11.3450 % APR and bonds <u>KZ2C00006484</u> (BASPb8) with weighted average yield of 11.3181 % APR.
- ▲ National Atomic Company Kazatomprom <u>comments</u> on secondary offering of ordinary shares KZ1C00001619 (KZAP) and GDR US63253R2013 (KZAPd\_US).
- ▲ National Company Kazakhstan Temir Zholy <u>announces</u> results of tender offer in respect of international bonds XS0799658637 (TMJLe1).

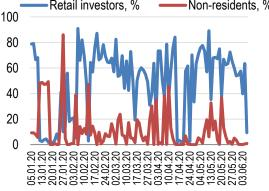
Based on the results of the week, KASE Index decreased by 0.1% to the level of 2,323 points.

Only 2 components of the index basket showed positive results for the week.

### KASE Index shares







05.06.2020		Trends (%)		
KASE Index	2 323.36	-0.1	2.0	
First class of liquidity	Price	∆ 7d	Δ1m	
Halyk Savings Bank of Kazakhstan	116.8	11.2	21.2	
Aeroflot	505.0	9.3	15.4	
Bank of America Corporation	10 849.0	6.5	9.5	
VTB Bank	0.2	6.3	4.8	
Sberbank Russia	1 236.0	5.5	8.2	
Gazprom	1 187.9	2.5	1.5	
NAC Kazatomprom	5 700.0	1.0	-8.6	
Freedom Holding Corp.	6 910.0	0.7	-4.1	
Bank CenterCredit	236.0	-0.8	-0.3	
KAZ Minerals	2 250.0	-1.1	3.2	
KEGOC	1 735.0	-1.4	5.8	
Kazakhtelecom	26 799.0	-2.5	1.9	
Kazakhtelecom, preferred shares	12 700.0	-3.8	-9.3	
Kcell	2 470.0	-4.1	-4.6	
KazTransOil	809.0	-7.7	-7.9	

Note: Index stocks are highlighted in green

The best dynamics was demonstrated by stocks of Halyk Bank, which went up by 11.2% due to the strengthening of the tenge, the recovery of industry financial indices, the growth of securities' quotations on the London Stock Exchange, as well as against the background of the news of possible dividend payments in the second half of 2020 according to the results of 2019. In addition, on June 1, financial indicators for the first quarter of this year were presented, according to which the bank's net income under the IFRS increased by 8.8% YoY. The worst dynamics based on results of the week was shown by KazTransOil shares, which decreased in value by 7.7% to KZT809 after payout of dividends for 2019. In addition, the results of the January-March 2020 financial statements presented during the week, which indicate that the consolidated net income of the company decreased by 26% YoY, could serve as a reduction factor.

Last week, there were several offerings of government and corporate securities.

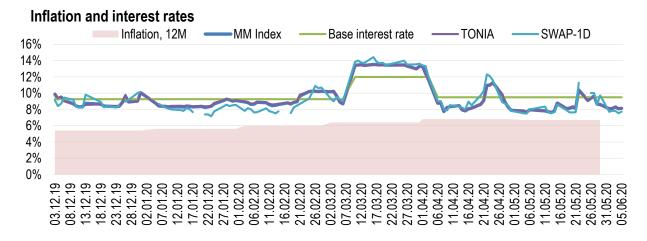
The Ministry of Finance of Kazakhstan raised KZT3.1 bn on KASE on June 1, placing MEUKAM-120 of issue 18 for 7.1 years with a weighted average yield to maturity of 10.7620 % per annum. On June 3, short-term securities MEKKAM-12 of issue 148 were placed in the amount of KZT47.6 bn with an average weighted yield of 10.7189 % per annum. On June 5, the financial authority raised KZT9.4 bn, placing MEUKAM-144 of the first issue with a weighted average yield to maturity of 10.8854 % per annum for 7.1 years.

The akimdik of East Kazakhstan region raised KZT5.0 bn on KASE on June 2 by placing two-year bonds VKK024\_083. On the same day, BAST JSC placed 14,820 ordinary shares of BAST in KASE's trading system in the amount of KZT200.1 mln.

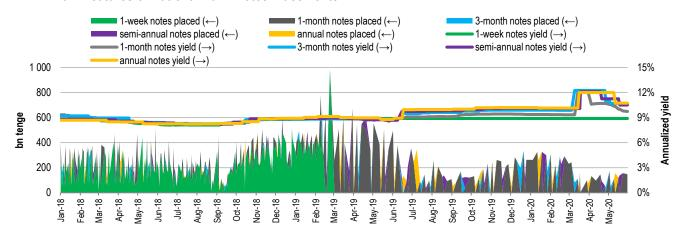
On June 5, Kazakhstan Sustainability Fund JSC raised KZT4.6 bn on KASE by placing bonds BASPb7 with a weighted average yield of 11.3450 % per annum for 4.8 years. On the same day, the financial institution raised KZT4.8 bn by placing bonds BASPb8 with a weighted average yield of 11.3181 % per annum for a period of 2.7 years.



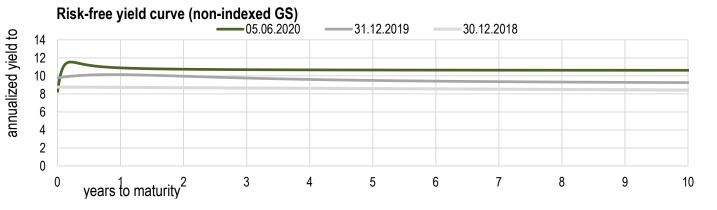
The yield of one-day repo transactions with government securities decreased by 37 basis points over the week to 8.2% per annum. The borrowing rate for tenge secured by US dollars decreased by 201 basis points to 7.7% per annum. The average amount of raised tenge liquidity in the week amounted to KZT366.8 bn.



#### Main Features of National Bank Notes Placements



<sup>\*</sup> weighted average yield on all currency swap transactions with the US dollar.



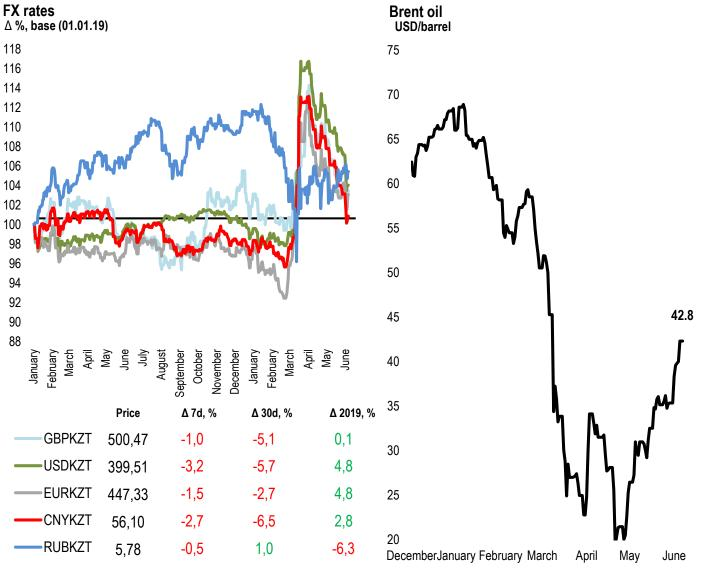
**USDKZT** – according to the results of the week, the average weighted rate of the tenge appreciated against the US dollar by KZTR11.88 to KZT399.67.

The national currency is strengthening following oil prices rising on the eve of the OPEC+ summit, at which countries might agree to extend the current levels of production. Russia and Saudi Arabia managed to reach a preliminary agreement on extending the current level of oil production until August of this year, but if some countries fail to comply with their obligations, the deal could fail. Kazakhstan will also take part in the OPEC+ summit, which is scheduled for June 6 in a video conference format. As of 15:30, Nur-Sultan time, the Brent futures with delivery in August is trading at \$40.95 per barrel, which is by 17% more than last Friday's close.

**EURKZT** – the euro depreciated against the tenge by KZT3.50 to KZT448.90.

**RUBKZT** – the Russian ruble weakened against the tenge by KZT0.01 to KZT5.82.

**CNYKZT** – the tenge strengthened against the yuan by KZT1.37 to KZT56.50.



Note: The chart and the table are based on the official market rates of the NBK. NBK rates may differ from KASE rates.



		/									
Global indice	es						Commodities market		05.06	.2020	
Nan	ne	Value -			nd %	Futures	Name	Price		nd %	·
			7d	1m	1y	7d			7d	1m	1 <u>y</u>
S&P 50 Dow Jo		3 193.93 27 110.98	4.9 6.8	12.1 14.6	12.3 5.4	4.8 6.7	Oil	42.30 39.55	19.7 11.4	42.3 64.9	-31.4 -24.8
RTS	JIIG3	1 285.78	5.4	15.7	-2.6	5.5	Natural gas	39.55 1.78	-3.6	-8.3	-24.0 -23.3
MICEX	,	2 285.53	0.0	0.0	0.0	5.5	Copper	255.55	5.4	8.6	-3.6
Amg S		24 770.41	7.9	2.6	-8.1	8.5	Iron	795.00	2.4	17.0	-0.9
SS CS		4 001.25	3.5	1.7	12.2	4.0	Gold	1 685.06	-2.6	0.0	25.8
	toxx 50	3 384.29	11.0	19.0	1.4	11.0	Silver	17.48	-5.5	16.6	17.3
FTSEu		3 851.00 6 484.30	9.8 6.7	14.5 10.8	-5.5 -10.7	9.7 7.0	Wheat	515.25	-1.1	-1.8	1.0
• KASE	100	2 323.36	-0.1	2.0	6.6	1.0					
10.02		2 020.00	0.1	2.0	0.0						
Economic c	alendar						Currency	Forec	ast	F	Previous
	esident of the	ECB Laga	arde w	/ill hol	d a spe	ech	EUR				
09.06 Ge	Germany's trade balance (Apr)						EUR	10,0B		12,8B	
09.06 GE	0.06 GDP (qt./qt.) (1 qt.)						EUR	-3,8%		-3,8%	
09.06 Au	9.06 Auction for offering of 10-year treasury notes									0,700%	
10.06 Decision on the Fed rate						USD	0,25%		0,25%		
11.06 International reserves of the Central Bank (USD)						RUB			563,9B		
12.06 GE	OP (y/y)						GBP	-22,3	3%		-5,7%
Note: the calendar contains the most significant economic events of the current week according to KASE analysts opinion  M – millions K – thousands											
Kazakhstan	statistics						Value	As o	f	Begir	ning 2019
Annual inflation					6,7%	01.06.20		5,3 %			
Gross international reserves of NBK, USD bn					30 557	01.05.	20		30 927		
Reserve money, KZT bn					8 284,2	01.05.20		5 995,7			
Money supply, KZT bn						22 222,6	01.05.	20		20 813,4	
Kazakhstan credit ratings				Rating	Da	te		Previous			
S&P GI	lobal						BBB- stable	10.09	9.18	BBB	- stable
Moor	oy's						Baa3 stable	26.07	7.17	Baa	3 stable
Fitch	Ratings						BBB stable	28.09	9.18	BBB	stable

# **CONTACT INFORMATION**











**Address:** Republic of Kazakhstan, 050040, Almaty, Baizakov St., 280, Business Center "Almaty Towers"

**Tel.:** 8 (727) 237 53 00



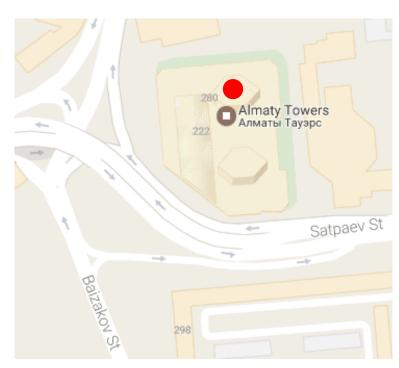
Corporate website



Contact us



Corporate Events Calendar of KASE listed Companies



The information contained therein was gathered by the employees of Kazakhstan Stock Exchange JSC (KASE). KASE does not guarantee the completeness and accuracy of the information contained in this report, as well as its reliability. Neither KASE, nor any of the employees are liable for any direct or indirect loss (damage) arising from the use of this report or information / analysis presented therein. KASE does not assume any responsibility to update this report on a regular basis or notify of all changes that have occurred.

KASE draws investors' attention to the following factors:

- return on investment in financial instruments depends on a variety of market and non-market factors. In particular, the actual income of an
  investor may change depending on the fluctuations in interest rates, changes in taxation, FX movements, changes in quotations of securities,
  market indexes, changes in production and financial performance of companies, and other factors;
- 2. previous results do not necessarily affect the future results with the future estimations based on the assumptions that may not materialize. The value of any investment or income may go down and up, as a result the investors might not receive the entire invested amount back. For the investments in non-universally recognized markets, the investors may experience various difficulties, including selling them or obtaining the reliable information about their value or the risks involved;
- 3. report does not take into account the individual financial characteristics and aims of those receiving it.

KASE recommends that the investors independently evaluate the feasibility of certain investments and strategies and encourages the investors to use the services of financial consultants.

KASE reserves all rights for the report. This analytical material can be copied and/or distributed in full or in part upon written permission of KASE