

KASE NEWS

- ▲ KASE <u>summarized</u> the results of 2018.
- ▲ KASE has <u>composed</u> lists of shares and depository receipts of the first, second and third classes of liquidity for June July 2019.
- ▲ KASE has <u>composed</u> lists of securities of investment funds of first, second and third classes of liquidity for June July 2019.
- ▲ Kazakhstan Stock Exchange <u>announced</u> decisions of the Annual General Meeting of Shareholders held on May 30, 2019.
- ▲ Bonds of five issues will be included in KASE_BM* series of indexes' universe as of June 01.
- ▲ Freedom Finance admitted to KASE membership under "foreign exchange" category.
- ▲ Trading in new instruments on CS auto repo currency market opens on KASE on May 28, 2019.

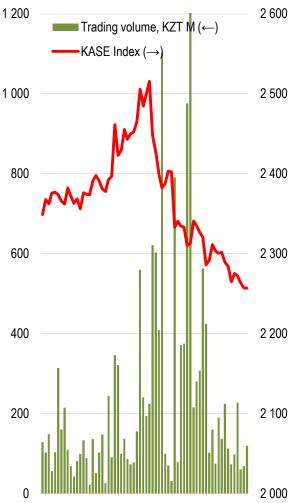
ISSUER NEWS AND ANNOUNCEMENTS

- ▲ Kazakhstan's Ministry of Finance <u>raised</u> KZT25.7 bn on KASE selling 25-year bonds at 8.84 % APR on May 27. Period of maturity is 19.6 years.
- ▲ The Eurasian Development Bank raised a total of KZT50.0 bn on KASE on May 27 having offered three issues of five-year bonds (<u>EABRK270524 1</u>, <u>EABRK270524 2</u>, <u>EABRK270524 3</u>) at 9.5% APR.
- Administrations of <u>Atyrau</u>, <u>Almaty</u>, <u>Kyzylorda</u>, <u>West Kazakhstan</u> and <u>Zhambyl</u> regions and the city of <u>Nur-Sultan</u> raised a total of KZT13.0 bn on KASE having offered bonds at 0.35% APR.
- ▲ Baspana Mortgage Organization <u>raised</u> KZT7.0 bn on KASE on May 29 selling bonds (BASPb3) at 9.3101 % APR.
- ▲ Almatytemir bought back 204,972,918 pieces of its bonds (ALTMb1) worth KZT211.6 mln on May 29.
- ▲ Kazakhtelecom <u>paid</u> dividends on ordinary shares of KZT781.06 per share for 2018 and extra dividends on preferred shares of KZT481.06 per share for 2018.
- ▲ Shareholders of KazTransOil <u>approved</u> annual financial statements and decided to pay dividends on ordinary shares for 2018.
- ▲ The Eurasian Development Bank <u>reported</u> that Moody's Investors Service has assigned Baa1 rating to three issues of the bank's bonds.
- ▲ Kcell <u>reported</u> the results of the annual general meeting of shareholders held on May 29, 2019.

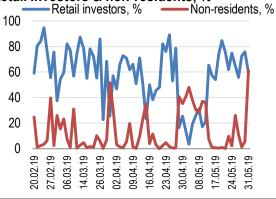


KASE Index slightly declined by 0.4% to 2,256.68 points by the end of the week. Shares the representative list. except for Kazakhtelecom's stocks, closed the week with a change within one percent.

KASE Index shares



Retail investors & non-residents, %



31.05.2019	Trends (%)			
KASE Index	2 256,68	-0,4	-3,3	
First class of liquidity	Price	∆ 7d	Δ 1m	
Kazakhtelecom (pref.)	13 081,0	3,0	1,6	
Gazprom (Russia)	1 246,0	2,1	25,9	
Sberbank (Russia)	1 374,0	1,3	4,8	
NAC Kazatomprom JSC	5 700,0	1,0	1,1	
Halyk Bank	107,4	0,4	2,2	
Kcell	1 951,0	0,4	-0,8	
KEGOC	1 607,0	0,0	-1,9	
KAZ Minerals	2 560,0	0,0	-20,7	
CenterCredit Bank	239,8	-0,1	2,5	
KazTransOil	1 175,0	-0,8	-6,3	
Kazakhtelecom	26 790,0	-2,1	4,0	
Aeroflot (Russia)	528,6	-2,3	-6,9	
NOSTRUM OIL & GAS PLC	376,0	-3,6	-18,9	
Bank of America	10 281,2	-3,9	-5,2	

Note: Index stocks are highlighted in green

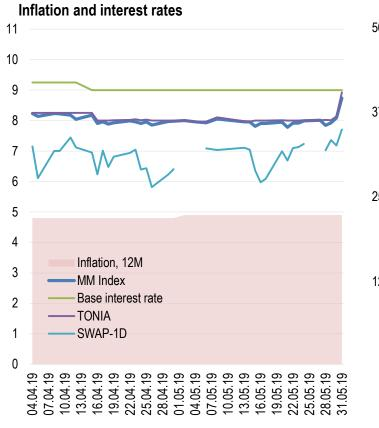
Kazakhtelecom's shares contributed the most to the negative trend of the KASE Index, which fell by 2.1% to KZT26,790.0 during the week. The company reported that it completed payment of dividends on its ordinary shares for the total amount of KZT8.4 bn or KZT781.06 per ordinary share. The company also paid extra dividends on preferred shares worth KZT0.15 bn or KZT481.06 per share.

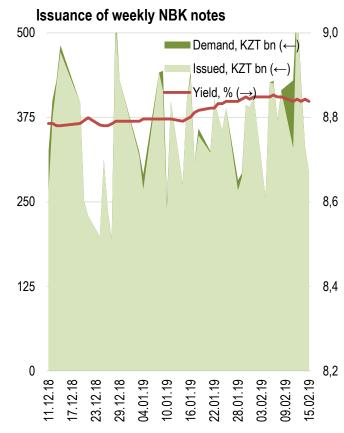
On May 28, 2019, the Annual General Meeting of shareholders of KazTransOil decided to pay dividends on ordinary shares of KazTransOil for 2018 and approved a dividend of KZT104.00 per ordinary share for 2018. Net income of 2018 in the amount of KZT38.5 bn and part of retained earnings of previous years in the amount of KZT1.5 bn will be used to pay dividends on ordinary shares.



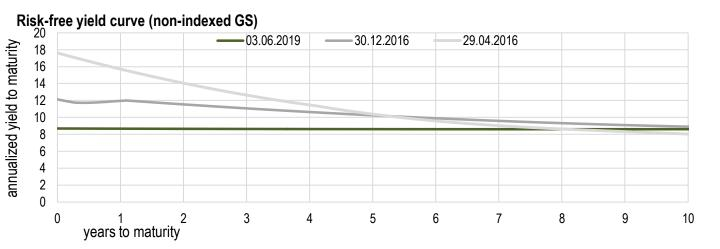
Short-term borrowing rates on the money market have grown. The yield of one-day currency swaps rose by 47 b.p. to 7.70% APR over the week. The yield of one-day repo transactions with government securities increased by 91 b.p. to 8.92% APR.

The National Bank placed 28-day notes for the amount of KZT347.1 bn at 8.54% APR on Monday, May 27. The demand for short-term instruments exceeded the supply by 71%.





* From February 18, NBK has stopped the auctions of weekly notes

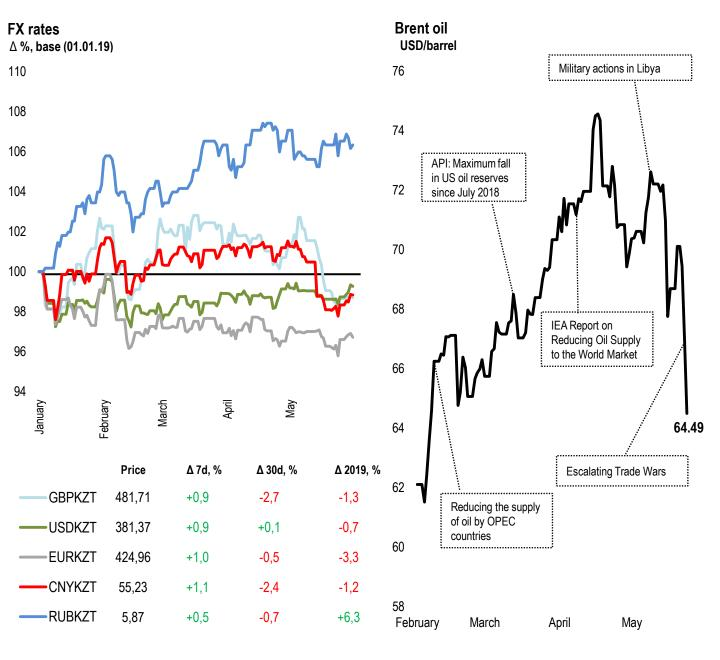


Weighted average dollar rate grew by KZT3.20 to KZT382.56 at the trading volume of US \$524.0 mln.

The national currency was gradually losing ground to the US dollar during the week after the completion of the exporters' tax period, which traditionally acted as a local factor of support. Brent crude oil prices falling below US \$70 were additional incentive of the downward trend. By the end of the week, oil accelerated its fall to the February lows amid weak decline in U.S. stock of raw materials as well as Donald Trump's negative rhetoric on escalating trade wars.

The exchange rate of the ruble dropped by KZT0.0168 to KZT5.8540 at the trading volume of RUB171.8 mln. The yuan exchange rate with settlements T+0 rose by KZT0.4105 to KZT54.1900.

The price of one euro on KASE rose by KZT5.23 to KZT426.83 per unit of currency.



Note: The chart and the table are based on the official market rates of the NBK. NBK rates may differ from KASE rates.

EQUITIES MARKET	MONE	MONEY MARKET		FX MARK	GLOBAL MARKET					
Global indices						Commoditie	s market		31.05	.2019
Name	Value -	7d	Tren 1m	1v	Futures 7d	Name		Price	Tre 7d	nd % 1m
S&P 500	2 752,06	-2,6	-5,9	1 <u>y</u> 1,7	-2,8	Oil		64,49		-10,7
Dow Jones	24 815,04	-3,0	-6,1	1,6	-3,1	-		53,50		-15,9
RTS	1 287,09	0,6	3,1	10,7	0,7	Natural gas		2,45	-5,5	-6,3
MICEX	2 285,53	0,0	0,0	0,0	0,7	Copper		264,00	-2,5	-5,8
Hang Seng	26 901,09	-1,7	•	11,7	-2,2	Iron		36,00	3,3	17,3
SS CSI 300	3 629,79	1,0	•	-4,5	0,8	Gold	13	305,58	1,6	2,3
Euro Stoxx 50	3 280,43	-2,1	-6,7	-3,7	-1,8	Silver	,	14,57	0,3	-0,5
FTSEuroFirst FTSE 100	4 015,50	-1,9 1.6	-5,1	-4,7	-1,9 1.5	Wheat	5	503,00	2,8	18,4
KASE	7 161,71 2 256,68	-1,6 -0,4		-6,7 -9,8	-1,5					
		0, .	0,0	0,0		•				
Economic calendar						Currency	Forecast		Previo	us
03.06 Caixin Manufac	turing PMI (M	lay)				CNY	50.0		50.2	
04.06 ISM Manufactu	ring PMI (May	y)				USD	53.0		52.8	
04.06 CPI (YoY) (May	')					EUR	1.3%		1.7%	
04.06 FED Chair Pow	el Speaks					USD				
05.06 Crude Oil Inver	tories					USD			-0.282	?M
06.06 ECB Marginal L	ending Facili	ty				EUR	0.25%		0.25%	6
07.06 Unemployment	Rate (May)					USD	3.6%		3.6%	D
Note: the calendar contains the most significant economic events of the current week according to KASE analysts opinion B - billions M - millions K - thousands									ls	
Kazakhstan statistics Value As of								Begin	ning 2	2018
Annual inflation 4,9 % 01.05.19							7,	,1 %		
Gross international reserves of NBK, USD bn 27 089 01.05.19 30 7							745			
Reserve money, KZT bn 5 6					5 694,8	01.05.19		5 5	38,7	
Money supply, KZT bn 19 354,0 01.05.19 19 456						56,0				
Kazakhstan credit ratings Pate						Date		Prev	ious	
S&P Global BBB- stable 08.03.19 BBB- stable							Э			
Moody's Baa3 stable					26.07.17	Baa3	Baa3 stable			
Fitch Ratings						BBB stable	25.03.19	BBB	stable	

CONTACT INFORMATION











Address: Republic of Kazakhstan, 050040, Almaty, Baizakov St., 280, Business Center "Almaty Towers"

Tel.: 8 (727) 237 53 00



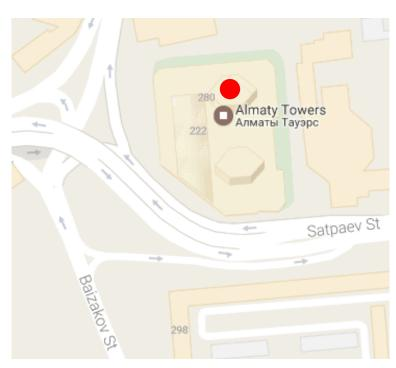
Corporate website



Contact us



Corporate Events Calendar of KASE listed Companies



The information contained therein was gathered by the employees of Kazakhstan Stock Exchange JSC (KASE). KASE does not guarantee the completeness and accuracy of the information contained in this report, as well as its reliability. Neither KASE, nor any of the employees are liable for any direct or indirect loss (damage) arising from the use of this report or information / analysis presented therein. KASE does not assume any responsibility to update this report on a regular basis or notify of all changes that have occurred.

KASE draws investors' attention to the following factors:

- return on investment in financial instruments depends on a variety of market and non-market factors. In particular, the actual income of an
 investor may change depending on the fluctuations in interest rates, changes in taxation, FX movements, changes in quotations of securities,
 market indexes, changes in production and financial performance of companies, and other factors;
- 2. previous results do not necessarily affect the future results with the future estimations based on the assumptions that may not materialize. The value of any investment or income may go down and up, as a result the investors might not receive the entire invested amount back. For the investments in non-universally recognized markets, the investors may experience various difficulties, including selling them or obtaining the reliable information about their value or the risks involved;
- 3. report does not take into account the individual financial characteristics and aims of those receiving it.

KASE recommends that the investors independently evaluate the feasibility of certain investments and strategies and encourages the investors to use the services of financial consultants.

KASE reserves all rights for the report. This analytical material can be copied and/or distributed in full or in part upon written permission of KASE