

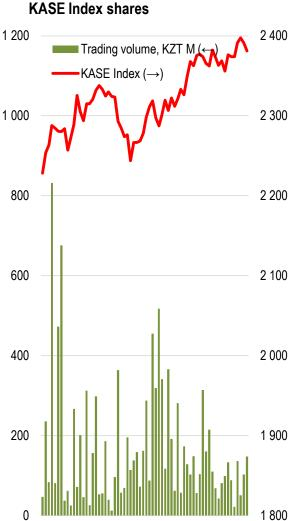
KASE NEWS

- ▲ KASE's Board of Directors <u>approves</u> the revised Rules of offering of government treasury obligations of the Republic of Kazakhstan.
- ▲ As of March 20 <u>amendments</u> to the following documents are put into effect: Listing Rules, Rules of defining amounts, terms and payment procedure for listing fees and Rules of admission of financial instruments to KASE Private Market.
- ▲ KASE's Management Board takes a decision on inclusion of ordinary shares (<u>US TIF</u>) of Tiffany & Co., (<u>US XOM</u>) of Exxon Mobil Corporation and (<u>NL YNDX</u>) of Yandex N.V. in the category "standard" of KASE official list's main market.

ISSUER NEWS AND ANNOUNCEMENTS

- ▲ Kazakhstan's Ministry of Finance <u>raised</u> KZT31.0 bn on KASE on March 18, by placing MEUKAM-240 of the fourth issue at 8.78 % APR.
- ▲ Bank CenterCredit <u>raised</u> KZT27.7 bn on KASE on March 19 by placing bonds (CCBNb32) at 10.95 % APR.
- ▲ 14,908 ordinary shares (GG_FERR) of Ferro-Alloy Resources Limited were <u>sold</u> at GBP0.7 per share during a subscription on KASE.
- ▲ Kazakhtelecom's Board of Directors takes a decision to <u>call</u> the annual general meeting of shareholders on April 30, 2019.
- ▲ Halyk Savings Bank of Kazakhstan <u>posts</u> materials on the agenda of the annual general meeting of shareholders scheduled for April 18, 2019 on its corporate website.
- ▲ ForteBank says Fitch Ratings affirmed its issuer default rating at "B" and ratings of bonds at "B"/"BB+(kaz)", outlook "Stable".
- ▲ On April 1, 2019 KazTransOil will hold an annual briefing on activities of the natural monopoly subject.
- ▲ Kazakhtelecom ceases holding 100 % of NURSAT shares.

KASE Index value decreases 0.4 % to 2,380.91 points. Four stocks got into the red zone.



Retail investors & non-residents, % Retail investors, % Non-residents, %										
100	Treatment of the first of the f									
80	The Addition of the Addition									
60	4117.41111/11/11/11/11/11/11/11/11/11/11/11/1									
40	AN MANA AN AKWAK 'A									
20										
0	עאיטוי וא <u>יעטיען יי</u> וא									
•	20.12.18 20.12.18 27.12.18 08.01.19 15.01.19 22.01.19 05.02.19 12.02.19 12.02.19 13.03.19 20.03.19									

	20.03.2019		Tren	ds (%)
	KASE Index	2 380,9	-0,4	2,1
	First class of liquidity	Price	∆ 7d	$\Delta 1 m$
	Sberbank (Russia)	1 217,6	2,7	2,7
	Bank of America	10 970,0	2,0	4,3
	NOSTRUM OIL & GAS PLC	535,6	2,0	-2,6
	Gazprom (Russia)	910,0	1,7	0,4
	Aeroflot (Russia)	584,4	1,6	-0,4
)	Kazakhtelecom	27 745,0	1,1	2,8
	CenterCredit Bank	235,4	1,0	-3,1
	NAC Kazatomprom JSC	5 540,0	1,0	1,1
	NAC Kazatomprom JSC GDR, \$	14,8	1,0	1,1
)	KAZ Minerals	3 170,0	0,7	3,8
	BAST	29 324,5	0,0	-0,1
	Kazakhtelecom (pref.)	11 300,0	0,0	-4,2
	KazMunayGas EP (pref.)	12 800,0	0,0	0,0
)	KEGOC	1 590,0	-0,2	-0,4
	KazTransOil	1 390,0	-0,7	0,4
	Kcell	1 875,0	-1,3	4,5
	Halyk Bank	111,1	-2,9	7,9
)				

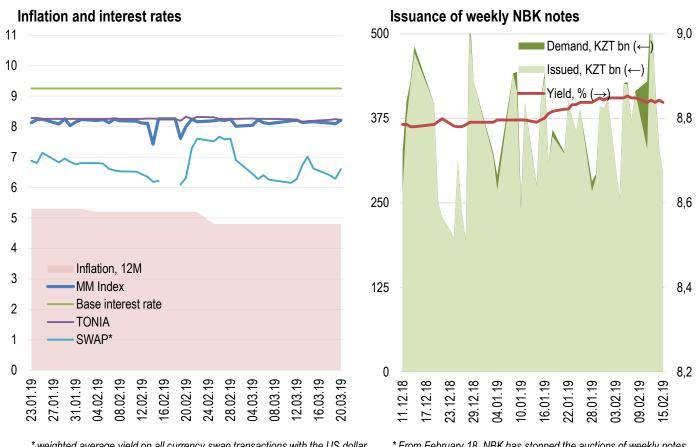
Note: Index stocks are highlighted in green

The most decrease in the price was shown by ordinary shares of Halyk Bank Kazakhstan, which depreciated by 2.9 % to KZT111.1. The stocks' prices were adjusted on Tuesday and Wednesday after the buoyant growth the week before.

Kazakhtelecom's equities grew the most: by 1.1 % to KZT27,745.0. Stocks of the national telecommunications company are traded within a narrow price range in March: KZT26,000.0 -KZT28,000.0.

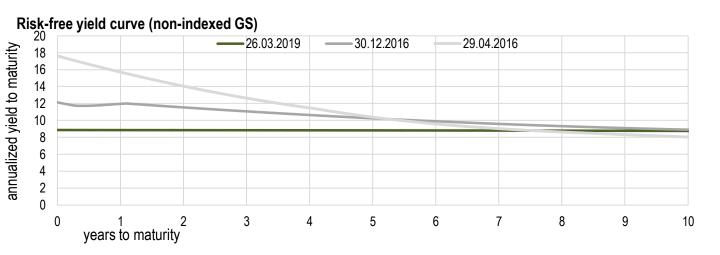
The yield on the one-day currency swaps went down by 53 b.p. to 5.72 % APR over the week. The yield of one-day repo transactions in government securities increased by 2 b.p. to 8.23 % APR.

The National Bank conducted three offerings of short-term notes in the amount of KZT1.1 trln over the week. The yield of two offerings of 28-day notes made up 8.81 % and 8.82 % APR, while three-month instruments were placed at 8.84 % APR. The total demand for notes exceeded the supply by 22 %.



^{*} weighted average yield on all currency swap transactions with the US dollar.

^{*} From February 18, NBK has stopped the auctions of weekly notes





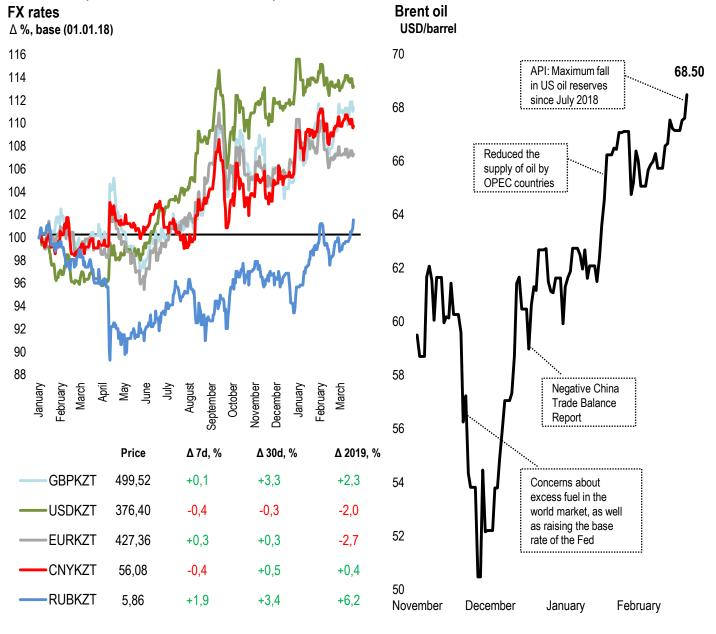
The weighted average dollar exchange rate went down by 34 tiyn to KZT378.17, with the trading amount of USD708.0 mln.

The national currency continues its gradual strengthening against the background of strong both internal and external macroeconomic factors. We remind you that according to preliminary estimations, the current account of the balance of payments in 2018 for the first time showed a surplus of USD0.9 bn since 2014. On the other hand, oil prices continue growing on the back of OPEC+ signals for further upholding of the demand and supply balance on the world market.

The ruble exchange rate grew by KZT0.1048 to KZT5.8963 with the trading amount of RUB70.7 mln.

The euro market rate based on results of the afternoon session grew by KZT3.82 to KZT430.15.

The yuan rates with T+0 increased by KZT0.1621 to KZT56.3750.



Note: The chart and the table are based on the official market rates of the NBK. NBK rates may differ from KASE rates.

EQUITIES MARKET	Γ MONE	Y MA	RKE1		FX MARK	KET	GLOBA	L MARKE	(II)	
Global indices						Commoditie	es market		3.2019	
Name	Value -			nd %	Futures	Name		Price	rend %	
S&P 500	2 824,23	7d 0,1	1m 1,8	1 <u>y</u> 3,9	$\frac{7d}{0,3}$	Oil		68,50 2,0		
Dow Jones	25 745,67	-0,4	-0,5	4,1	-0,2	Oli		59,83 2,2		
RTS	1 226,26	2,5	4,2	-2,4	2,0	Natural gas		2,82 0,9		
MICEX	2 285,53	0,0	0,0	-0,2	2,0	Copper		91,55 0 ,4		
Hang Seng	29 320,97	1,1	3,4	-7,1	1,8	lron		31,50 0,7	•	
SS CSI 300	3 835,44	2,4	11,3	-5,9	2,7	Gold		12,53 0,8	•	
Euro Stoxx 50	3 372,38	-0,4	3,9	-1,2	1,7	Silver		15,25 -0,1		
FTSEuroFirst FTSE 100	4 171,50	-0,6	3,6	3,8	1,5	Wheat	4	64,75 0,5	-7,8	
KASE	7 291,01 2 380,91	0,9 -0,4	1,0 2,1	3,3 -2,9	2,2					
IVAGE	2 300,31	-0,4	۷, ۱	-2,5						
Economic calendar Currency						Forecast	Previ	Previous		
26.03 Building Permits (February) USD						1.320M	1.31	1.317M		
26.03 CB Consumer Confidence (March)						USD	132.0	13 ⁻	131.4	
27.03 ECB chair Drahi Speaks						EUR				
27.03 Crude Oil Inventories						USD	-2.400M	-9.58	-9.589M	
28.03 GDP (QoQ) (Q4)					USD	2.4%	2.6%			
29.03 CPI (YoY) (March) EL				EUR		1.5%				
29.03 New Home Sales (February)			USD	620K	607K					
Note: the calendar contains the most significant economic events of the current week according to KASE analysts opinion M – millions K – thousands										
Kazakhstan statistics Value As of Beginn								Beginning	2018	
Annual inflation						4,8 %	01.03.19	7,1 %		
Gross international reserves of NBK, USD bn						29 171	01.03.19	30 745		
Reserve money, KZT bn						6 519,0	01.03.19	5	5 538,7	
Money supply, KZT bn 21 412,1 01.02.19								19	456,0	
Kazakhstan credit ratings Rating Date							Pre	vious		
S&P Global	S&P Global							BBB- stal	ole	

Baa3 stable

26.07.17

Baa3 stable

Moody's

CONTACT INFORMATION











Address: Republic of Kazakhstan, 050040, Almaty, Baizakov St., 280, Business Center "Almaty Towers"

Tel.: 8 (727) 237 53 00



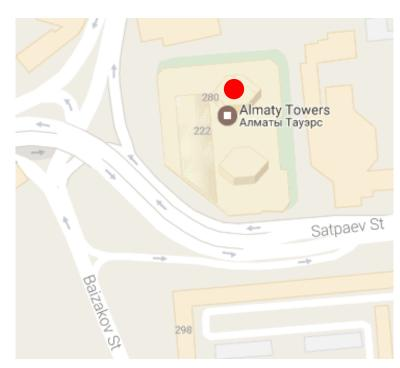
Corporate website



Contact us



Corporate Events Calendar of KASE listed Companies



The information contained therein was gathered by the employees of Kazakhstan Stock Exchange JSC (KASE). KASE does not guarantee the completeness and accuracy of the information contained in this report, as well as its reliability. Neither KASE, nor any of the employees are liable for any direct or indirect loss (damage) arising from the use of this report or information / analysis presented therein. KASE does not assume any responsibility to update this report on a regular basis or notify of all changes that have occurred.

KASE draws investors' attention to the following factors:

- return on investment in financial instruments depends on a variety of market and non-market factors. In particular, the actual income of an
 investor may change depending on the fluctuations in interest rates, changes in taxation, FX movements, changes in quotations of securities,
 market indexes, changes in production and financial performance of companies, and other factors;
- 2. previous results do not necessarily affect the future results with the future estimations based on the assumptions that may not materialize. The value of any investment or income may go down and up, as a result the investors might not receive the entire invested amount back. For the investments in non-universally recognized markets, the investors may experience various difficulties, including selling them or obtaining the reliable information about their value or the risks involved;
- 3. report does not take into account the individual financial characteristics and aims of those receiving it.

KASE recommends that the investors independently evaluate the feasibility of certain investments and strategies and encourages the investors to use the services of financial consultants.

KASE reserves all rights for the report. This analytical material can be copied and/or distributed in full or in part upon written permission of KASE