

## **KASE NEWS**

▲ KASE has formed lists of shares of the first, second and third classes of liquidity for August-September 2018. From the list of first class, common shares of the Aktyubinsk Metalworking Plant (AKZM) and common shares of the Bank of Astana (ABBN) were <a href="dropped">dropped</a>.

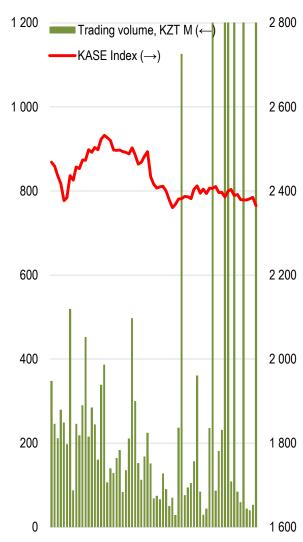
## **ISSUER NEWS AND ANNOUNCEMENTS**

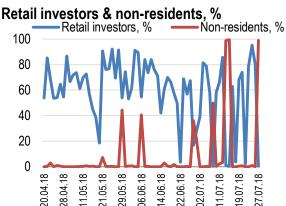
- ▲ The Ministry of Finance of the RK <u>raised</u> KZT43.9 bn on KASE on July 23, selling 14-year bonds at 8.45% APR with a maturity of 13.7 years.
- ▲ Administration of Zhambyl region <u>raised</u> on KASE on July 27 KZT446.2 mln., selling two-year bonds at 0.35% APR.
- ▲ Faeton Company <u>placed</u> seven-year debt instruments in the amount of KZT406.0 mln. at 11.00% APR.
- ▲ Kaspi.kz bought back on KASE on July 27 4,100,000 common shares (KSPI) at the price of KZT 4,445.00 per share.
- ▲ Mortgage organization Kazakhstan Mortgage Company <u>announced</u> payment of dividends on ordinary shares (KZIK) for 2017.
- ▲ SevKazEnergo <u>announced</u> that Fitch Ratings affirmed rating of the company and its bonds (SKENb1), outlook "Stable".
- ▲ KazMunaiGas announced that Standard & Poor's upgrades ratings of the company at "kzA-" to "kzA".
- ▲ Samruk-Energy announced that Standard & Poor's upgrades ratings of the company at "kzBBB" to "kzBBB+".
- ▲ KAZ Minerals PLC (United Kingdom) reported production results for the first half of 2018.
- ▲ Kcell reported the appointment of Rainer Rathgeber to the position of chief executive officer of the company.
- ▲ Kcell announced receiving tranche in the amount of KZT10.0 bn., in Halyk Savings Bank of Kazakhstan
- ▲ KEGOC <u>announced</u> reduction of tariff levels from August 1 to December 31, 2018 for some services of company.



**KASE** Index declined slightly 0.60% and reached 2,364.95 points over the trading week. Based on results of the trading week, five of seven denominations of shares in the index, showed a decline in prices.

## **KASE Index shares**





	_/		
27.07.2018		Tren	ds (%)
KASE Index	2 365,0	-0,6	-0,7
First class of liquidity	Price, KZT	Δ 7d	Δ 1m
KAZ Minerals	3 849,6	4,0	-0,7
Bank of America	10 495,0	2,9	5,9
Aeroflot (Russia)	680,0	1,5	-11,1
Kazakhtelecom (pref.)	13 700,0	0,7	0,7
KEGOC	1 432,0	0,5	1,3
Gazprom (Russia)	765,0	0,3	1,7
BAST	51 850,0	0,3	-2,2
Bank VTB (Russia)	0,3	0,0	4,0
Sberbank (Russia)	1 160,0	-0,1	5,9
Halyk Bank	101,5	-0,3	-0,4
Aktobe Metalware Plant	10 363,1	-0,5	-1,1
Bank of Astana	823,5	-0,7	-2,8
QAZKOM	99,0	-1,0	-1,0
CenterCredit Bank	277,0	-1,2	-1,4
Kcell	1 608,0	-1,3	3,2
KazTransOil	1 352,0	-2,2	-4,1
Kazakhtelecom	32 800,1	-3,2	-2,8
KazMunayGas EP (pref.)	10 130,0	-3,5	

Note: Index stocks are highlighted in green

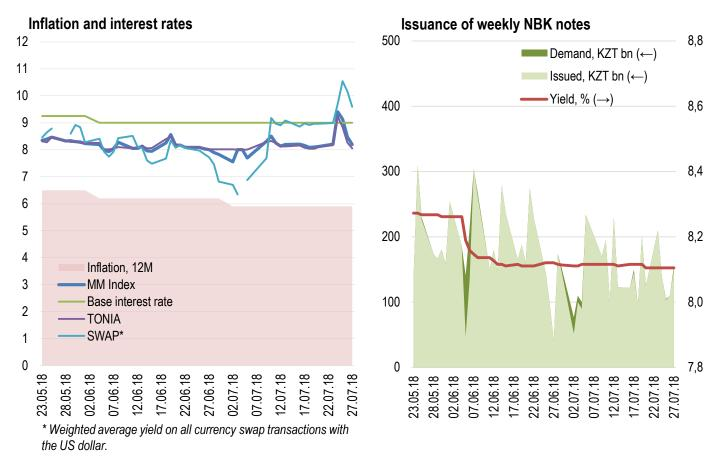
The largest decline was demonstrated by shares of Kazakhtelecom, which fell in price by 3.22% to KZT32,800.06. Correction of quotation shares of the telecommunications company, which reached their almost ten-year high last week, passes on high volumes.

The leaders of growth this week were shares of KAZ Minerals, which increased in price by 4.04% to KZT3,849.59.

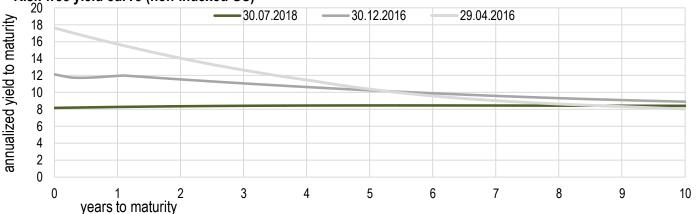
Among the main news of the week is worth noting the publication of production results of KAZ Minerals in the first half of this year. In the first six months of 2018, the company produced 139.6 thousand tonnes of copper, 18% increase over the same period last year. According to the company, the main driver of growth was the higher capacity of the concentrator for processing sulfide ore at Aktogay, compared to the previous year - in the second quarter the enterprise reached its estimated capacity. I recall that copper production by the company is expected in the range of 270-300 thousand tons.

The yield on one-day currency swaps increased 18 b.p. to 9.16% APR. The yield on one-day repo transactions with government securities fell 5 b.p. and remained at 8.05 % APR.

The National Bank has placed seven issues of notes with the total trading volume of KZT1,001.7 bn. For five issues of 7-day notes, total offering volume was KZT711.4 bn. The yield level was at 8.11% APR. For 28-day notes, the yield reached 8.22% at the offering volume of KZT197.6 bn. Semiannual notes were placed for a total of KZT92.6 bn., The yield on them was 8.23%. The total demand for the notes exceeded the supply by 1% and reached KZT1,008.6 bn.



Risk-free yield curve (non-indexed GS)



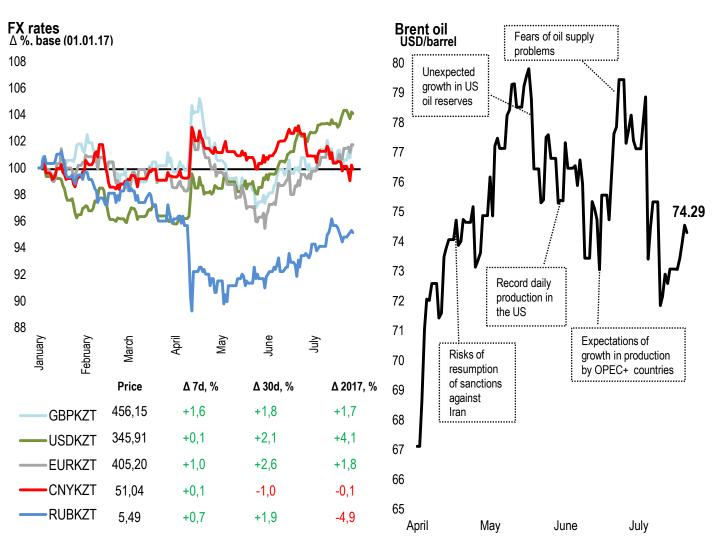
Weighted average US dollar rate decreased by KZT0,53 to KZT346.15 and the total trading volume amounted to US \$650.4 mln having decreased by 14% compared to the last week.

The strengthening of the tenge took place against a background of a number of fundamental factors. First, it is the retreat of the dollar index from its more than one-year high after US President Donald Trump criticized the tightening of monetary policy by the feds. The tenge was also supported by the return of oil quotations to the level of 74.5 US dollars per barrel, which rebounded from its annual minimum by almost 4%. Finally, strengthening the currency of Kazakhstan's main trading partner, Russia, also played a role.

The Russian currency went up by KZT0.0409 to KZT5.5080 by the end of the week. The total trading volume for the week reached RUB254.5 mln.

The euro exchange rate reached KZT405.80 (+4.60) per currency unit, with a total trading volume of EUR 2.25 mln

The yuan exchange rate for the week increased by KZT0.1090, having stopped at the level of KZT50.9618 with the volume of transactions of CNY5.75 mln.



Note: The chart and the table are based on the official market rates of the NBK. NBK rates may differ from KASE rates.

EQl	JITIES MARKET	ES MARKET MONEY MARKET				FX MAR	KET	GLOBAL MARKET			
Globa	l indices						Commoditie	s market	27.07	.2018	
	Name	Value –	7.1		nd %	Futures	Name		Price	nd %	
	S&P 500	2 818,82	7d 0,6	1m 4,4	1y 13,9	$\frac{7d}{0,6}$	Oil		7d 74,29 1,7	1m -4,3	
	Dow Jones	25 451,06	1,6	5,5	16,8	1,5	OII		68,69 -2,5	-5,6	
	RTS	1 151,74	3,3	2,4	11,7	2,6	Natural gas		2,82 <b>2,4</b>	-5,8	
	MICEX	2 285,53	0,0	0,0	17,5	2,6	Copper		278,75 <b>1,5</b>	-6,6	
K)	Hang Seng	28 804,28	2,1	1,6	6,2	1,8	Iron		172,00 2,2	9,6	
	SS CSI 300	3 521,23	0,8	1,8	-5,1	1,1	Gold	12	224,22 -0,4	-2,2	
	Euro Stoxx 50	3 527,18	1,9	3,8	1,0	1,9	Silver	-	15,44 -0,3	-4,4	
***	FTSEuroFirst	4 312,50	1,5	3,0	2,2	1,6	Wheat	5	530,50 2,8	10,6	
<b>4</b>	FTSE 100 KASE	7 701,31 2 364,95	0,3 -0,6	1,0	3,5 31,6	0,4					
	NASE	2 304,93	-0,0	-0,7	31,0						
Ecor	nomic calendar						Currency	Forecast	Previo	us	
31.01	Manufacturing P	PMI (July)					CNY	51.4	51.5		
31.01 CPI (YoY) (July)					EUR	2.0%	2.0%	2.0%			
31.01 CB Consumer Confidence (July)					USD	126.5	126.4	126.4			
01.08 ISM Manufacturing PMI (July)					USD	59.4	60.2	60.2			
01.08 Crude Oil Inventories					USD	-0.189M	-6.147	-6.147M			
01.08	FOMC Statemer	nt									
01.08	98 Fed Interest Rate Decision					USD	2.00%	2.00%	2.00%		
Note: the calendar contains the most significant economic events of the current week according to KASE analysts opinion  M – millions K – thousands								ls			
Kaza	khstan statistics						Value	As of	Beginning 2	2017	
Annual inflation					5,9 %	01.07.18	7,1 %				
Gross international reserves of NBK, USD bn					30 563	01.07.18	30	30 745			
Reserve money, KZT bn					5 734,2	01.07.18	5 5	5 538,7			
Money supply, KZT bn					19 908,2	01.07.18	19 4	19 456,0			
Kazakhstan credit ratings					Rating	Date	Prev	Previous			
S&P Global					BBB- stable	12.03.18	BBB- stable	BB- stable			

Baa3 stable

26.07.17

Baa3 negative

Moody's

## **CONTACT INFORMATION**











**Address:** Republic of Kazakhstan, 050040, Almaty, Baizakov St., 280, Business Center "Almaty Towers"

Tel.: 8 (727) 237 53 00



Corporate website



Contact us



Corporate Events Calendar of KASE listed Companies



The information contained therein was gathered by the employees of Kazakhstan Stock Exchange JSC (KASE). KASE does not guarantee the completeness and accuracy of the information contained in this report, as well as its reliability. Neither KASE, nor any of the employees are liable for any direct or indirect loss (damage) arising from the use of this report or information / analysis presented therein. KASE does not assume any responsibility to update this report on a regular basis or notify of all changes that have occurred.

KASE draws investors' attention to the following factors:

- return on investment in financial instruments depends on a variety of market and non-market factors. In particular, the actual income of an
  investor may change depending on the fluctuations in interest rates, changes in taxation, FX movements, changes in quotations of securities,
  market indexes, changes in production and financial performance of companies, and other factors;
- 2. previous results do not necessarily affect the future results with the future estimations based on the assumptions that may not materialize. The value of any investment or income may go down and up, as a result the investors might not receive the entire invested amount back. For the investments in non-universally recognized markets, the investors may experience various difficulties, including selling them or obtaining the reliable information about their value or the risks involved;
- report does not take into account the individual financial characteristics and aims of those receiving it.

KASE recommends that the investors independently evaluate the feasibility of certain investments and strategies and encourages the investors to use the services of financial consultants.

KASE reserves all rights for the report. This analytical material can be copied and/or distributed in full or in part upon written permission of KASE