

KASE NEWS

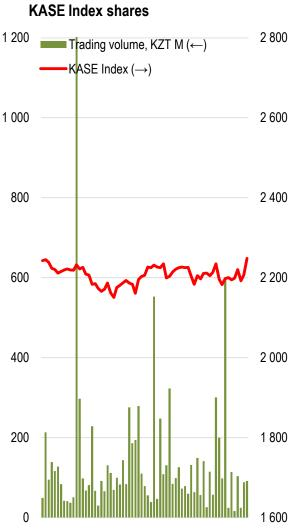
- ▲ Online project "KASE: History in Persons" interviews with Oraz Dzhandosov and Kairat Turmagambetov <u>published</u>.
- KASE <u>held</u> Kazakhstan Exchange Forum.

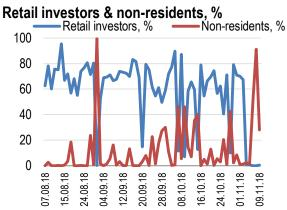
ISSUER NEWS AND ANNOUNCEMENTS

- ▲ Ordinary shares KZ1C60760010 (KZ1C00001601, AMXP) of Asker Munai Exploration <u>included</u> in sector "shares" of KASE official list's alternative market:
- ▲ KAZ Minerals PLC provided production report for nine months and Q3 2018;
- ▲ Shareholders of Corporation Tsesna <u>decided</u> to increase the number of authorized ordinary shares to 100.0 mln pieces and to choose KPMG Audit LLP as an auditor of the company's 2018 consolidated financial statements;
- ▲ National Company KazMunaiGaz says Standard & Poor's <u>upgraded</u> ratings of company and bonds, outlook Stable;
- ▲ KazTransOil says Standard & Poor's <u>upgraded</u> long-term credit rating of company to BB; outlook Stable;
- ▲ Consolidated financial statements of Kazakhtelecom for January-September 2018 have been <u>published</u>;
- ▲ Kaspi.kz plans an IPO on the London Stock Exchange in 2019;
- ▲ KazMunaiGas Exploration Production buys back 109,405 of own preferred shares at KZT12,800 per share;
- ▲ KazAgroFinance says Fitch Ratings affirmed the company's ratings;
- A Revised charter of Life insurance company Asia Life released:
- ▲ Preferred shares KZ1P36280116 (KZ000A0H0930, CCBNp) of Bank CenterCredit convertible into ordinary shares, included in KASE official list by category "standard" of main market as of November 14:
- ▲ Bonds KZ2C0M12G010 (KZ2C00004513, BASPb2) of "Baspana" Mortgage organization included in KASE official list by category "commercial bonds" of alternative market as of November 16.



KASE Index closes the week by a 2.43per-cent increase to 2,248.02 points. Five of seven share titles included in the Index closed in the black. Stocks of KAZ Minerals PLC and Kcell closed by a minor fall.





_	16.11.2018		Trends (%)	
f	KASE Index	2 248,0	2,4	1,0
t	First class of liquidity	Price, KZT	∆ 7d	Δ1m
ł	CenterCredit Bank	258,5	10,4	3,1
	Bank VTB (Russia)	0,2	5,0	0,0
	Kazakhtelecom	29 350,0	4,1	1,2
	KazTransOil	1 341,9	3,3	2,0
^	Sberbank (Russia)	1 125,4	2,8	5,0
U	Aeroflot (Russia)	557,7	2,5	-4,8
	KazMunayGas EP (pref.)	12 800,0	2,4	0,0
	KEGOC	1 540,0	1,2	0,1
	Halyk Bank	105,1	1,0	-0,7
	Kazakhtelecom (pref.)	11 800,0	0,0	-4,1
	Kcell	1 682,9	-0,0	-0,3
0	KAZ Minerals	2 524,0	-0,0	3,0
	Gazprom (Russia)	870,0	-0,0	-4,5
	Bank of America	10 313,7	-1,8	-1,9
	BAST	37 512,9	-2,2	-7,9

Note: Index stocks are highlighted in green

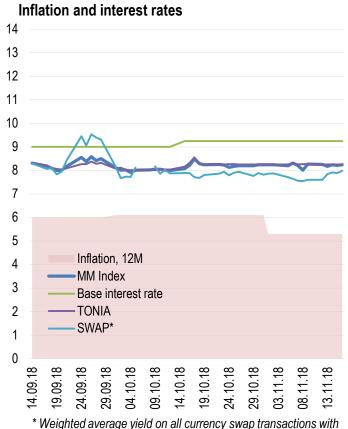
Bank CenterCredit's stocks grew the most and rose amid the increase of the target price. On Tuesday, after the update of the target price to KZT377 by Freedom Finance, a brokerage firm, the bank's stocks rose by 10.42% to KZT258.46 over the week. Weekly trading volumes were the highest since early May 2018.

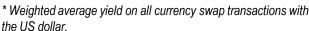
The price of Kazakhtelecom's shares showed marked increase. The price of the national telecom operator's equity instruments rose by 4.06 % to KZT29,350.00 over the week. The main increase took place on Tuesday, the day before the publication of the consolidated reporting for 9 months of 2018 on KASE, according to which, the company has shown a 3-per-cent increase in revenues whereas net profit for the reporting period amounted to KZT40.4 bn, which is by 25% more than in the same period of last year.

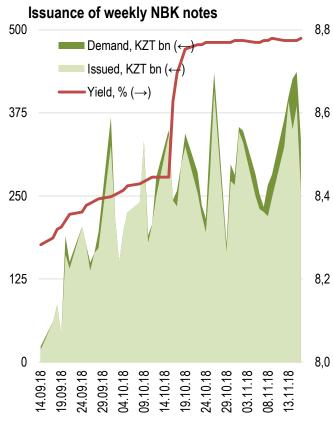
Stocks of KazTransOil rose 3.30% to KZT1,341.86. The main news for the Company was that S&P Global Ratings international rating agency upgraded long-term credit ratings of KazTransOil from "BB-" to "BB". Outlook Stable. Rating upgrade followed the upgrade of the parent company KazMunaiGas's rating.

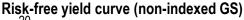
There was no unified pattern in the money market yield. The yield of one-day repo transactions with government securities dropped by 2 b.p. to 8.27% APR. The yield on one-day currency swaps increased by 38 b.p. to 7.93% APR.

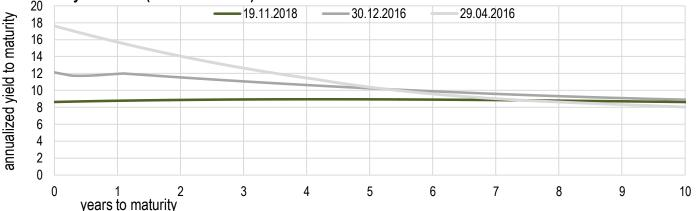
Open position of the National Bank notes exceeded KZT4 trillion for the first time since June 26, 2018. - On 16 November, it reached KZT4,083.6 bn. The National Bank has placed seven issues of notes for the amount of KZT1,945.3 bn over the week. The total demand for the notes exceeded the supply by 16%. Weekly notes were offered with the yield 8.77-8.78%. Monthly and three-month instruments were placed with a yield of 8.79% and 8.82%, respectively.











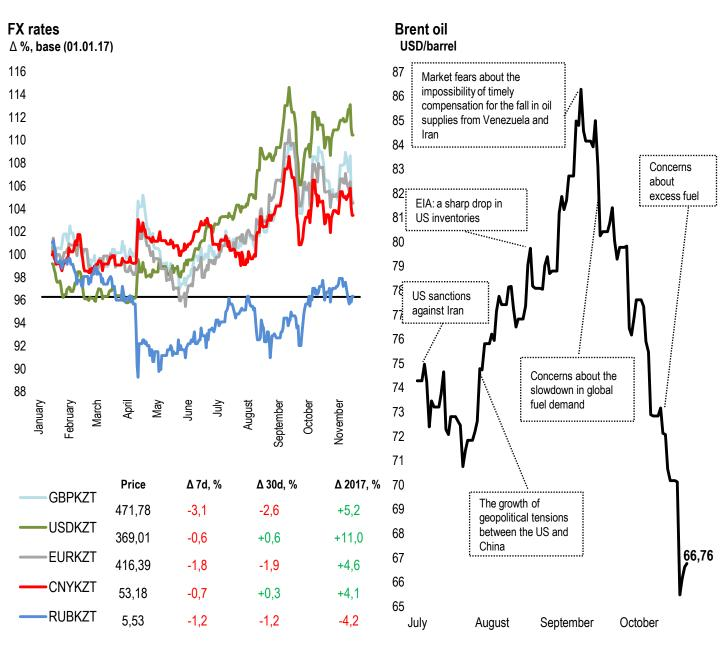


Weighted average US dollar rate dropped by KZT5.59 to KZT367.06 over the week and the total trading volume amounted to USD709.7 mln.

The tenge has strengthened over the week following the ruble, which, in its turn, rose by 3.0 % from RUB68.00 to RUB65.98 per dollar against the dollar. Reversal of the Russian ruble to an upward trend occurred due to the decision of the US Congress not to consider new sanctions against Russia over Crimea.

The ruble fell by KZT0.0007 to KZT5.5780 on KASE over the week. Total trading volume reached RUB116 mln over the week. For the euro closed the week with weakening by KZT7.30 to KZT417.85.

The exchange rate of yuan increased by KZT0.4209 having fixed at KZT54.0979 at the trading volume of CNY2.1 mln over the week.



Note: The chart and the table are based on the official market rates of the NBK. NBK rates may differ from KASE rates.



_ 40:		/					. _ .		
Global indices				Commodities	s market	16.11.2018			
	Name	Value-	74		end %	Futures	Name	Pı	rice Trend %
	S&P 500	2 736,27	7d -1,6	1m -2,6	1y 5,8	7d -1,3	Oil		7d 1m 5,76 -4,9 -16,6
	Dow Jones	25 413,22	-2,2	-1,1	8,3	-2,0	Oii		6,46 -6,2 -19,1
	RTS	1 134,93	1,2	-2,4	0,7	1,4	Natural gas		1,27 14,9 28,7
	MICEX	2 285,53	0,0	0,0	7,2	1,4	Copper	279	9,85 4,2 0,7
	Hang Seng	26 183,53	2,3	2,8	-9,8	2,6	Iron		5,00 -4,9 7,8
	SS CSI 300	3 257,67	2,8		-20,6	2,9	Gold	1 223	
	Euro Stoxx 50 FTSEuroFirst	3 180,74 3 931,50	-1,5 -1,7	-1,9 -1,2	-10,8 -7,8	-1,4 -1,8	Silver		1,38 1,7 -1,9
	FTSE 100	7 013,88	-1, <i>1</i> -1,3	-0,6	-7,0 -5,1	-1,0 -0,9	Wheat	500	6,75 0,9 - <mark>2,1</mark>
	KASE	2 248,02	2,4	1,0	8,4	0,5			
Econo	mic calendar						Currency	Forecast	Previous
20.11	Speech by Mark C	arney, Bank o	f Engla	and Go	overnor	•	GBP		
20.11	Number of constru	uction permits i	ssued	(Oct.)			CNY	1,260M	1,270M
21.11	Basic orders for durable goods (mom) (Oct.)					USD	0,4%	0,1%	
21.11	Crude oil reserves					USD	3,182M	10,270M	
21.11	Sales on the secondary housing market (Oct.)						USD	5,20M	5,15M
22.11	1 USA - Thanksgiving Day					USD			
22.11 Publication of minutes of ECB meeting on monetary policy EUR									
Note: the calendar contains the most significant economic events of the current week according to KASE analysts opinion M – millions K – thousands									
Kazaki	nstan statistics						Value	As of	Beginning 2017
Annual inflation					5,3 %	01.11.18	7,1 %		
Gross international reserves of NBK, USD bn						29 092	01.11.18	30 745	
Reserve money, KZT bn						5 799,3	01.11.18	5 538,7	
Money supply, KZT bn						19 715,1	01.10.18	19 456,0	
Kazakl	nstan credit ratings	5					Rating	Date	Previous
S&	P Global						BBB- stable	10.09.18	BBB- stable
M	OODY'S						Baa3 stable	26.07.17	Baa3 negative
Fit	tchRatings						BBB stable	28.09.18	BBB stable

CONTACT INFORMATION











Address: Republic of Kazakhstan, 050040, Almaty, Baizakov St., 280, Business Center "Almaty Towers"

Tel.: 8 (727) 237 53 00



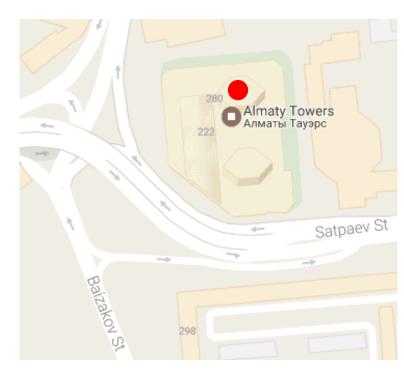
Corporate website



Contact us



Corporate Events Calendar of KASE listed Companies



The information contained therein was gathered by the employees of Kazakhstan Stock Exchange JSC (KASE). KASE does not guarantee the completeness and accuracy of the information contained in this report, as well as its reliability. Neither KASE, nor any of the employees are liable for any direct or indirect loss (damage) arising from the use of this report or information / analysis presented therein. KASE does not assume any responsibility to update this report on a regular basis or notify of all changes that have occurred.

KASE draws investors' attention to the following factors:

- return on investment in financial instruments depends on a variety of market and non-market factors. In particular, the actual income of an
 investor may change depending on the fluctuations in interest rates, changes in taxation, FX movements, changes in quotations of securities,
 market indexes, changes in production and financial performance of companies, and other factors;
- 2. previous results do not necessarily affect the future results with the future estimations based on the assumptions that may not materialize. The value of any investment or income may go down and up, as a result the investors might not receive the entire invested amount back. For the investments in non-universally recognized markets, the investors may experience various difficulties, including selling them or obtaining the reliable information about their value or the risks involved;
- report does not take into account the individual financial characteristics and aims of those receiving it.

KASE recommends that the investors independently evaluate the feasibility of certain investments and strategies and encourages the investors to use the services of financial consultants.

KASE reserves all rights for the report. This analytical material can be copied and/or distributed in full or in part upon written permission of KASE