

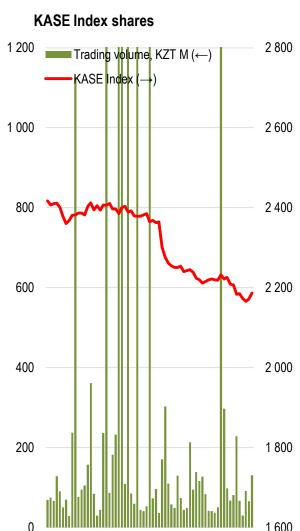
KASE NEWS

- ▲ KASE <u>held</u> a media briefing on the exchange market's performance in August 2018.
- ▲ KASE to <u>conduct</u> training trading from September 17, 2018 until October 17, 2018 as part of educational project "Exchange Simulator".
- ▲ On October 1, the Exchange starts acting as the central counteragent on the foreign exchange market.
- ▲ KASE has <u>reduced</u> the duration of the Base period for market valuation of non-indexed GS with term of 4,100 days left to maturity.
- ▲ KASE and Bloomberg held roundtable "Bloomberg Day on KASE".
- ▲ Separate KASE trading system to be put into operation on September 17, 2018
- ▲ KASE <u>reports</u> that it had received new license for conducting banking transactions in national and foreign currency and that its previous license for conducting banking transactions in national and foreign currency had lost its power.

ISSUER NEWS AND ANNOUNCEMENTS

- ▲ S&P affirmed ratings of the Republic of Kazakhstan, outlook "Stable".
- ▲ The Ministry of Finance <u>raised</u> KZT59.5 bn by offering 15-year bonds at 8.43% APR. Three orders were executed as a result of trades. Current maturity of the securities is 11.4 years.
- ▲ Faeton Company placed seven-year bonds worth KZT603.5 mln at 11% APR. Current maturity of bonds is 6.9 years.
- ▲ ForteBank <u>raised</u> KZT44.0 bn on KASE through subscription. On Thursday and Friday the Bank raised KZT22 bn at 4.0 % APR for a period of 6.3 years.
- ▲ KazMunaiGas Exploration and Production has <u>completed</u> the second stage of the buyback of preferred shares that was held from September 3 to September 14. As a result of the second stage, the company bought back 109,140 preferred shares at the price of KZT12,800.00. In total, 403,842 preferred shares have been bought back in two stages, which makes 21.2% from the announced buyback volume.
- ▲ Kazakhtelecom <u>provided</u> extract from its shareholder registers as of September 5, 2018 to KASE.
- ▲ Tethys Petroleum Limited (Cayman Islands) <u>announced</u> revocation of Cease Trade Order by Alberta Securities Commission.

KASE Index rose by 0.11% to 2,186.13 points over the week. Index components closed mixed, i.e. with oppositely directed.



Retail	in	ves -Re	tor etail	s &	no stor	n-r	esio	den	ts, — No	% on-r	esid	ents	. %
100			, (1	○ , /					00.0		, ,,
80	1			N		./	A	A		Μ	- 1		
60	-	Λ	M	H	4	\mathbb{H}	M	N	W			_	
40	_		H	H	Ш		V						
20			H		Н	Н			A		A	_	
0		^					h	_	人		ハ	J	
	11.06.18	19.06.18	27.06.18	05.07.18	16.07.18	24.07.18	01.08.18	09.08.18	17.08.18	27.08.18	06.09.18	14.09.18	

14.09.2018	Trends			
KASE Index	2 186,1	0,1	-2,6	
First class of liquidity	Price, KZT	∆ 7d	Δ 1m	
KAZ Minerals	2 427,2	10,3	-12,0	
Bank VTB (Russia)	0,2	4,8	-8,3	
Gazprom (Russia)	818,0	2,9	5,4	
Sberbank (Russia)	976,3	1,9	-5,4	
Kazakhtelecom	30 890,0	1,7	-0,4	
Kcell	1 643,0	0,3	0,3	
KazMunayGas EP (pref.)	12 690,0	0,1	0,3	
CenterCredit Bank	259,0	-0,4	-4,8	
KEGOC	1 484,2	-0,6	2,1	
KazTransOil	1 327,9	-2,2	-2,4	
Aeroflot (Russia)	577,0	-2,4	-3,4	
Bank of America	11 156,0	-2,7	1,8	
Kazakhtelecom (pref.)	12 850,0	-3,6	-3,4	
Halyk Bank	94,6	-4,2	-4,4	
BAST	39 374,0	-7,3	-20,4	

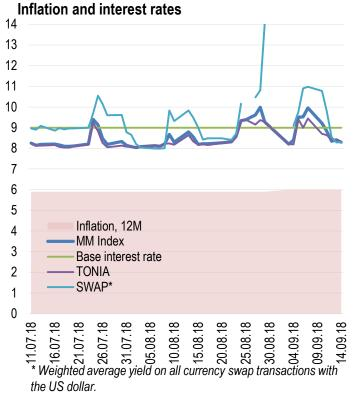
Note: Index stocks are highlighted in green

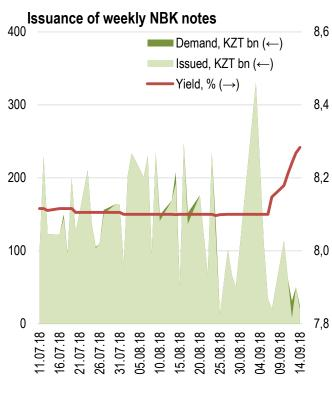
The Index was in the green area thanks to KAZ Minerals stocks, which rose by 10.33% to KZT2,427.24. The securities of Kaz Minerals PLC are growing amid rising copper prices, which, in their turn, are increasing due to the diminishing concerns over further escalation of U.S.-China trade war. The markets reacted favorably to the news that the U.S. have sent an invitation to China suggesting another round of bilateral trade talks.

Shares of Halyk Bank have shown the most decline. This week they have reduced to their minimum values since January 10, 2018. The prices fell by 4.16% to KZT94.57. The decline could be related to the reports on missing money from bank cards of Halyk Bank.

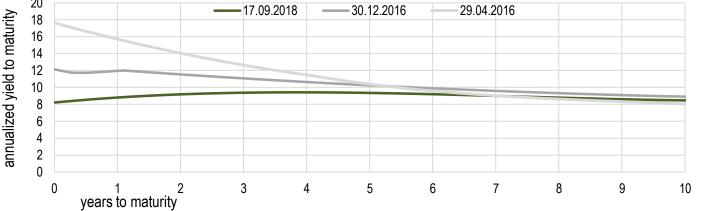
The yield of one-day currency swaps decreased 269 b.p. to 8.27 % amid strengthening tenge over the week. The yield of one-day repo transactions with government securities dropped 113 b.p. to 8.31 % APR.

The volume of the National Bank's open position in notes has fallen below three trillion tenge for the first time since the end of last year. The regulator tries to withdraw excess liquidity even amid rising rates, however, the demand for the notes has significantly decreased. The National Bank has placed seven issues of notes with the total trading volume of KZT361.6 bn over-the-counter. This is three times less than a week earlier. Total offering volume of five issues of 7-day notes amounted to KZT251.6 bn. Rates for seven-day instruments grew every day: if on Monday the regulator offered its papers at 8.18%, on Friday the rate reached 8.28%. Meanwhile, the yield on 28-day notes reached 8.25% APR at the offering volume of KZT75.7 bn. The volume of placement of three-month instruments had reached KZT34.6 bn, the rate was 8.32%. The total weekly demand exceeded the supply only by 1%.





Risk-free yield curve (non-indexed GS)



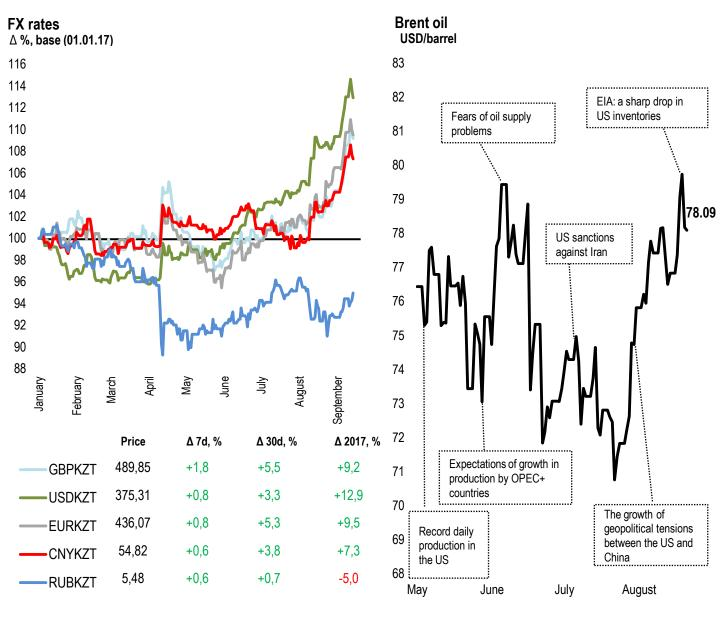
Weighted average US dollar rate grew by 4 tenge 45 tiyn to KZT373.65 and the total trading volume dropped two times having reached USD742.7 mln compared to the last week.

The exchange rate of the national currency has strengthened after a long decline. The growth takes place amid small trading volumes, which indicates that market participants are in no hurry to sell foreign currency. The dollar is depreciating against other currencies. The decline was associated with a reduction of the demand for protective assets. The dollar index has declined by 1% since the beginning of the week. The tenge has strengthened following the Russian ruble, which has succeeded a little more in this respect.

The ruble grew KZT0.0402 to KZT5.4701 over the week. Total trading volume reached RUB166 mln.

Euro closed the week by a decrease of KZT1.45 to KZT436.00. Trading volume reached EUR800 th.

The exchange rate of yuan fell KZT0.3482 having fixed at KZT54.5588. Volume of transactions with yuan exceeded 1.35 mln.



Note: The chart and the table are based on the official market rates of the NBK. NBK rates may differ from KASE rates.

Moody's

FitchRatings

EQUITIES MARKET MONEY MARKET			FX MARK	KET	L MARKET				
Global indices						Commoditie	s market 14.09.2018		
Name	Value –			end %	Futures	Name		Price Trend	
		7d	1m	1y		-		/d 1	m
S&P 500 Dow Jones	2 904,98	1,2	3,1	16,4	1,3	Oil),4
RTS	26 154,67 1 094,73	0,9 4,2	3,9 3,7	17,8 -2,8	0,9 3,9	Natural gas		•	5,1 5,9
MICEX	2 285,53	0,0	0,0	11,4	3,9	Copper	2		2,6
Hang Seng	27 286,41	1,2	-0,1	-1,8	1,6	Iron		•	1,3
SS CSI 300	3 242,09	-1,1		•	-0,7	Gold		•	,5
Euro Stoxx 50	3 344,63	1,6	-0,4	-5,2	1,7	Silver		14,04 -0,2 -2	2,9
FTSEuroFirst	4 093,00	1,3	-1,1	-3,3	1,2	Wheat	4	180,00 -1, <mark>3 -</mark> 9	9,8
# FTSE 100	7 304,04	0,4	-2,6	•	0,4				
KASE	2 186,13	0,1	-2,6	9,9					
Economic calendar						Currency	Forecast	Previous	
17.09 CPI (YoY) (Aug)						EUR	2.0%	2.0%	
18.09 ECB President Draghi Speaks						EUR			
19.09 Building Permits ((Aug)					USD	1.310M	1.311M	
19.09 Unemployment Rate (Aug)						RUB	4.7%	4.7%	
19.09 Crude Oil Invento		USD	-0.805M	-5.296M					
20.09 Existing Home Sales (Aug)						USD	5.39M	I 5.34M	
21.09 U.S. Baker Hughe	.09 U.S. Baker Hughes Oil Rig Count						867		
Note: the calendar contains the most significant economic events of the current week according to KASE analysts opi						alysts opinion	B – billions M – millions K – thousands		
Kazakhstan statistics						Value	As of	Beginning 201	7
Annual inflation						6,0 %	01.09.18	7,1 %	
Gross international reserves of NBK, USD bn						30 842	01.08.18	30 745	
Reserve money, KZT bn						6 118,7	01.09.18	5 538,7	
Money supply, KZT bn						20 251,1	01.08.18	.18 19 456,0	
Kazakhstan credit ratings						Rating	Date	Previou	s
S&P Global						BBB- stable	10.09.18	BBB- stable	

Baa3 stable

BBB stable

26.07.17

17.04.18

Baa3 negative

BBB stable

CONTACT INFORMATION











Address: Republic of Kazakhstan, 050040, Almaty, Baizakov St., 280, Business Center "Almaty Towers"

Tel.: 8 (727) 237 53 00



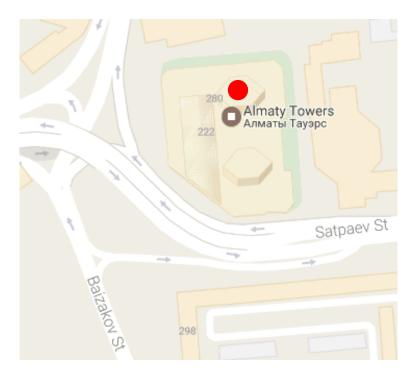
Corporate website



Contact us



Corporate Events Calendar of KASE listed Companies



The information contained therein was gathered by the employees of Kazakhstan Stock Exchange JSC (KASE). KASE does not guarantee the completeness and accuracy of the information contained in this report, as well as its reliability. Neither KASE, nor any of the employees are liable for any direct or indirect loss (damage) arising from the use of this report or information / analysis presented therein. KASE does not assume any responsibility to update this report on a regular basis or notify of all changes that have occurred.

KASE draws investors' attention to the following factors:

- return on investment in financial instruments depends on a variety of market and non-market factors. In particular, the actual income of an
 investor may change depending on the fluctuations in interest rates, changes in taxation, FX movements, changes in quotations of securities,
 market indexes, changes in production and financial performance of companies, and other factors;
- 2. previous results do not necessarily affect the future results with the future estimations based on the assumptions that may not materialize. The value of any investment or income may go down and up, as a result the investors might not receive the entire invested amount back. For the investments in non-universally recognized markets, the investors may experience various difficulties, including selling them or obtaining the reliable information about their value or the risks involved;
- report does not take into account the individual financial characteristics and aims of those receiving it.

KASE recommends that the investors independently evaluate the feasibility of certain investments and strategies and encourages the investors to use the services of financial consultants.

KASE reserves all rights for the report. This analytical material can be copied and/or distributed in full or in part upon written permission of KASE