KASE WEEKLY

27 - 30 November, 2017

KASE NEWS

- On December 13 KASE will <u>conduct</u> a training program "Stock market essentials" for employees of financial and legal units of businesses.
- On December 04, 2017 a new version of KASE trading system was <u>put</u> into operation, which features new formats of KASE's interaction with the Central Securities Depository.
- ▲ KASE <u>conducts</u> a competition among retail investors on the equity market from November 01 to December 08, 2017. The event is aimed at popularization of exchange-based trade in shares in Kazakhstan. Individuals who are clients of brokers operating at KASE stock market members are admitted to the competition. Winners of the competition will be three participants who will earn the maximum yield based on results of transactions in shares during the period of the competition. The winners will be awarded with valuable prizes.
- On November 28 KASE <u>composed</u> lists of shares of the first, second and third classes of liquidity for December 2017 and January 2018. According to the updated document, the list of the first class liquidity shares was supplemented by stocks of OJSC Bank VTB. Thus, the total number of the first class liquidity shares reached 20.

ISSUER NEWS AND ANNOUNCEMENTS

- KazMunaiGas Exploration Production <u>announced</u> that Standard & Poor's downgraded the long-term credit rating of the company to "BB-", outlook "Stable".
- ▲ Bank RBK <u>raised</u> KZT30.0 bn on KASE on November 30, having sold 15-year subordinated bonds with YTM of 4.0079 % p.a. as part of the Program of improvement of the bank sector's financial stability implemented by the National Bank of Republic of Kazakhstan.
- Kcell announced its sole shareholder's decision on voluntary liquidation of subsidiary AP-Telecom LLP.
- ▲ Development Bank of Kazakhstan, a national development institute of the Republic of Kazakhstan, to 100% owned by the state, authorized Citi, Halyk Finance and J.P. Morgan as Joint Book-runners to <u>arrange</u> a series of meetings with investors in Kazakhstan and Europe, beginning from December 4, 2017. Depending on the market conditions, an issue of senior unsecured KZT-Eurobonds may follow, with all associated payments in US dollars, with an expected circulation term of 3 to 5 years, being offered in compliance with Regulation S.

EQUITIES MARKET **MONEY MARKET**

FX MARKET

Trends (%)

0.7

5,5

-1,4

16,5

6,8

-1,4

-16,2

-0,8

5,3

-4,8

21,9

0,5

2,2

1,1

-5,2

10,2

-11,1

-4,8

42,2

-14,3

Δ1m

-2,1

Δ7d

6,3

3,8

1,7

0.6

0.1

0,0

-0,2

-0.3

-0.8

-0.9

-1.0

-1,5

-1.7

-1,8

-2,1

-3.0

-4.1

-5.4

-10,4

30.11.2017 KASE Index fell by more than 2.06% to KASE Index 2 057,3 2,057.28 over the week. Thus, the index First class of liquidity Price, KZT retreated from 9-vear maximums. fully Bank of Astana 1 300,0 reversing the two-week growth. All stocks from Bank of America 9 271,3 the index universe showed a fall. 1 315,0 Sberbank (Russia) Kazakhtelecom (pref.) 8 755,0 BAST 56 358,0 QAZKOM 140,0 **KASE Index shares** Aktobe Metalware Plant 12 220,7 500 2 200 81,6 Halyk Bank ■ Trading volume, KZT M (←) **KEGOC** 1 363.4 KASE Index (\rightarrow) CenterCredit Bank 198.1 1 327,0 **KazTransOil Kazakhtelecom** 20 300,0 400 2 0 4 0 Aeroflot (Russia) 903.4 Gazprom (Russia) 747,0 Kcell 1 721.8 KazMunayGas EP 22 470,0 300 1 880 QAZKOM (pref.) 93.0 **KAZ** Minerals 3 4 3 0.0 KazMunayGas EP (pref.) 10 664,0 200 1 7 2 0 Kaz Minerals stocks repeated copper prices' downward trend and turned out to be outsiders. The December copper futures' price went down by 3.5% to USD 6,737.5/ton in 3 days of this week, and the company's stocks decreased by 5.4% to KZT 3,430.00 over the past business days. 100 1 560 Stocks of KazMunaiGas Exploration Production were ignoring the news about the downgraded issuer creditworthiness rating from S&P the entire week, and only of Friday the stocks dropped significantly. Equities of the oil company lost 3.0% decreasing to KZT 22,470.00. ٥ 1 400 The Ministry of Finance raised KZT 25.3 bn on KASE this Retail investors & non-residents, % Non-residents, % week, offering three bond issues at 8.9%. Retail investors. % 100 80 60 40 20 0 15.09.17 25.09.17 03.10.17 11.10.17 19.10.17 27.10.17 06.11.17 14.11.17 22.11.17 30.11.17 17 28.08. 07.09.



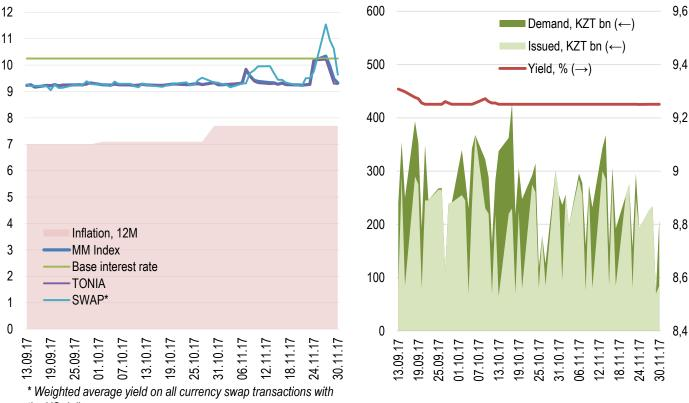
Over the week the yield on currency swaps went down by 59 b.p. to 9.58% p.a. In the repo segment the yield decreased by 89 b.p. to 9.29 % p.a.

MONEY MARKET

The National Bank continued to withdraw the surplus liquidity off the market, having sold 7 notes issue with various maturities over-the-counter during the week. The yield on the 7-day notes remained at 9.25 % p.a. The offering volume reached KZT 615 bn. On 28-day notes the rate was as high as 9.41 % p.a. with the volume of KZT 128.5 bn. On half-year notes the yield reached 9.11 % p.a. The offering amounted to KZT 23 bn. On 12-month notes the rate was at 8.72 % p.a. with the offering volume of KZT 30.0 bn. The total demand exceeded the supply by 16%, whereas the week before this difference was 10%.

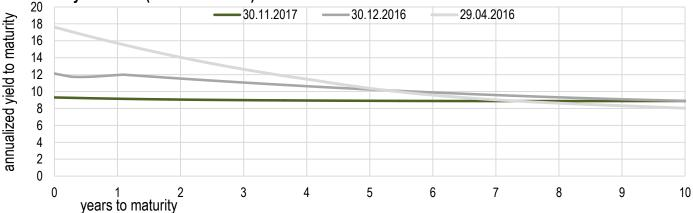
Inflation and interest rates





the US dollar.



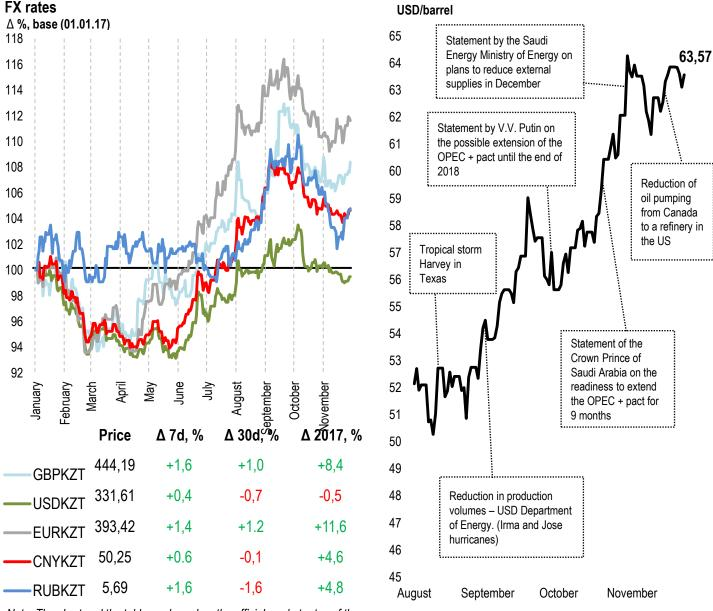




The dollar exchange rate went up over the week – for the first time after a long decline: it grew by 0.25%, or KZT 0.83 to KZT 331.22. The trading amounted to USD 697.7 mln in 4 days, which is 10% less than last week. The tenge weakened against the background of the elapsing tax week, and possible revision of the OPEC+ deal terms.

The ruble strengthened by 3 tiyn against the tenge over the week, however on Friday it declined, since the Russian currency weakened by KZT 0.0089 to KZT 5.6499 over the week. The trading volume decreased by 34% on last week, to RUR 162.6 mln. One of the key events on the market is still the issue of the tax reform in the US. Voting on the draft bill in the Senate is scheduled for November 30, and in case of its approval the dollar may strengthen, and risky assets – weaken.

The European currency increased by KZT 1.12 to KZT 393.20 over the week with the trade volume of EUR 0.5 mln. the yuan exchange rate stopped at KZT 50.08. Brent oil



Note: The chart and the table are based on the official market rates of the NBK. NBK rates may differ from KASE rates.



FX MARKET

GLOBAL MARKET

Globa	al indices						Commodities market		30.11	.2017
	Nomo	Value		Trend %		Futures	Name	Price	Trend %	
Name		Value-	7d	1m	1y	7d		FIICE	7d	1m
	S&P 500	2 647,58	1,7	2,8	20,4	2,1	Oil	63,57	-0,5	3,6
	Dow Jones	24 272,35	3,0	3,8	26,9	3,4		57,40	-2,6	5,6
	RTS	1 131,56	-3,0	1,6	10,0	-2,7	Natural gas	3,03	7,5	4,5
	MICEX	2 100,62	-2,8	1,8	-0,2	-2,7	Copper	303,70	-4,2	-2,1
	Hang Seng	29 177,35	-2,3	3,3	28,0	-1,7	Iron	521,00	4,7	18,0
	SS CSI 300	4 006,10	-2,4	0,0	13,2	-3,5	Gold	1 275,01	-1,0	0,3
	Euro Stoxx 50	3 569,93	-0,3	-2,8	17,0	0,2	Silver	16,38	-3,6	-1,9
	FTSEuroFirst	4 292,00	0,1	-1,8	11,8	-0,2	Wheat	409,25	-1,6	-2,2
+	FTSE 100	7 326,67	-1,1	-2,2	8,0	-1,1				
	KASE	2 057,28	-2,1	0,7	54,9	0,0				

Economic calendar		Currency	Forecast	Previous
05.12	ISM Non-Manufacturing PMI (Nov)	USD	59,1	60,1
06.12	ADP Nonfarm Employment Change (Nov)	USD	190K	235K
06.12	Crude Oil Inventories	USD		-3,429M
07.12	ECB President Draghi Speaks	EUR		
08.12	Nonfarm Payrolls (Nov)	USD	200K	261K
08.12	Unemployment Rate (Nov)	USD	4,1%	4,1%
08.12	CFTC RUB speculative positions	RUB		
				B – billions

Note: The calendar contains the economic events of the upcoming week, deemed by KASE as most significant

B – billions M – millions


K - thousands

Kazakhstan statistics	Value	As of	Beginning year
Annual inflation	7,7 %	01.11.17	8,5 %
Gross international reserves of NBK, USD bn	31 844	01.11.17	29 530
Reserve money, KZT bn	5 690,8	01.11.17	5 162,2
Money supply, KZT bn	19 825,6	01.11.17	19 912,6

Kazakhstan credit ratings	Rating	Date	Previous
S&P Global	BBB- stable	08.09.17	BBB- negative
Moody's	Baa3 stable	26.07.17	Baa3 negative
Fitch Ratings	BBB stable	20.10.17	BBB stable



CONTACT INFORMATION



The information contained therein was gathered by the employees of Kazakhstan Stock Exchange JSC (KASE). KASE does not guarantee the completeness and accuracy of the information contained in this report, as well as its reliability. Neither KASE, nor any of the employees are liable for any direct or indirect loss (damage) arising from the use of this report or information / analysis presented therein. KASE does not assume any responsibility to update this report on a regular basis or notify of all changes that have occurred.

KASE draws investors' attention to the following factors:

- return on investment in financial instruments depends on a variety of market and non-market factors. In particular, the actual income of an investor may change depending on the fluctuations in interest rates, changes in taxation, FX movements, changes in quotations of securities, market indexes, changes in production and financial performance of companies, and other factors;
- previous results do not necessarily affect the future results with the future estimations based on the assumptions that may not materialize. The value of any investment or income may go down and up, as a result the investors might not receive the entire invested amount back. For the investments in non-universally recognized markets, the investors may experience various difficulties, including selling them or obtaining the reliable information about their value or the risks involved;
- 3. report does not take into account the individual financial characteristics and aims of those receiving it.

KASE recommends that the investors independently evaluate the feasibility of certain investments and strategies and encourages the investors to use the services of financial consultants.

KASE reserves all rights for the report. This analytical material can be copied and/or distributed in full or in part upon written permission of KASE