# KASE WEEKLY

25 - 29 December, 2017

### **KASE NEWS**

- As of 25 December, all <u>requests</u> related to technical support of information systems of KASE are received, registered and processed by the Service Desk service.
- As of December 27, trades in new instruments opened in KASE corporate securities (CS) automatic repo market.
- ▲ KASE <u>launches</u> new version of its official website on January 03, 2018.

## **ISSUER NEWS AND ANNOUNCEMENTS**

- ▲ On 25 December, Bank CenterCredit <u>announced</u> the Board of Directors' decision on the buyback of 39,249,255 preferred shares convertible into ordinary shares at the bank's initiative.
- On 25 December, Bank RBK reported that Standard & Poor's has upgraded ratings and placed them on CreditWatch with developing implications.
- ▲ On 25 December Qazaq Banki <u>reported</u> an increase in equity to KZT 8.0 bn.
- On 25 December, Samruk-Energy <u>reported</u> that Standard Poor's affirmed ratings of the company and bonds and revised its outlook from "Stable" to "Positive".
- On 25 December, Kazakhtelecom <u>reported</u> that Fitch Ratings affirmed ratings of the company and its bonds; outlook "Stable".
- ▲ On 26 December, Kcell <u>reported</u> that Fitch Ratings rated proposed issue of the company's domestic bonds at "BB(EXP)".
- On December 27, Halyk Savings Bank of Kazakhstan <u>reported</u> that Standard Poor's affirmed the company's ratings and its international bonds; outlook "Negative".
- ▲ On 28 December, Nurbank reported payment of dividends on preferred shares for 2016.
- ▲ On 29 December, Bank RBK reported completion of the transaction on transfer of KZT 603.0 bn worth bad asset.
- On December 29, Bank RBK <u>raised</u> KZT 60.0 bn on KASE selling 15-year subordinated bonds with yield to maturity of 4.04 % APR.
- On 29 December, Development Bank of Kazakhstan <u>reported</u> sole shareholder's decision to choose Audit Business Group LLP as auditing firm that conducts special audit of quasi-public sector for the bank's 2016 financials.

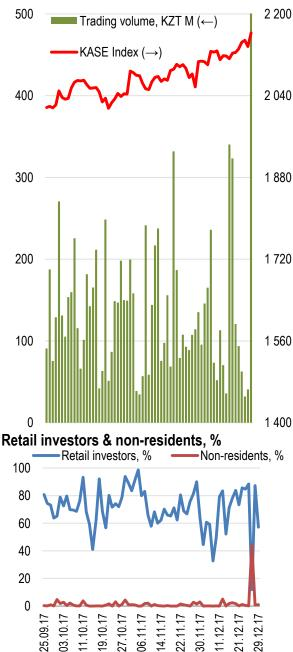
#### EQUITIES MARKET **MONEY MARKET**

FX MARKET

#### **GLOBAL MARKETS**

KASE Index has renewed its nine-year maximum three times over this week an reached 2,162.69 points by the end of the week. On December 29, the volume of trade in Index shares totalled KZT 1,036 mln, which is the maximum since February 07, 2017 Shares of KAZ Minerals (+6.0%), Kcell (+4.3% and KEGOC (+2.5%) have shown maximur growth.

**KASE Index shares** 



ar	29.12.2017			Trends (%)		
nd	KASE Index	2 162,7	1,8	3,8		
ne	First class of liquidity	Price, KZT	Δ7d	Δ 1m		
es	QAZKOM	134,0	27,6	-4,3		
ch	KazMunayGas EP (pref.)	12 000,0	26,3	9,1		
7.	KAZ Minerals	3 800,0	6,0	8,7		
%)	Kcell	1 784,0	4,3	3,5		
m	KEGOC	1 389,0	2,5	2,1		
	Kazakhtelecom (pref.)	8 499,9	2,4	-2,9		
	BAST	57 500,0	2,3	2,3		
	Aeroflot (Russia)	824,7	1,8	-11,0		
00	Bank of Astana	1 270,0	1,1	3,5		
	Kazakhtelecom	20 505,0	1,0	0,5		
	Sberbank (Russia)	1 297,0	0,6	-1,4		
	CenterCredit Bank	197,2	0,1	-3,0		
40	Halyk Bank	82,6	0,1	0,9		
	Bank VTB (Russia)	0,3	0,0	-10,0		
	KazTransOil	1 337,0	-0,1	0,2		
	KazMunayGas EP	25 800,0	-0,2	9,8		
80	Gazprom (Russia)	747,0	-0,4	-0,6		
	Bank of America	9 820,0	-1,3	6,7		
	Aktobe Metalware Plant	11 860,1	-1,7	-2,7		
	QAZKOM (pref.)	78,5	-21,5	-19,1		

KAZ Minerals shares grew most of all over the week following quotes of shares listed on the London Stock Exchange and copper price.

There was a reduction on KazMunayGaz EP and Kaztransoil shares at 0.2% and 0.1%, respectively, that can be considered as simple fluctuations within the average daily deviations.

On December 26, 2017, guaranteed dividend (KZT 300 per one share) was paid on Kazakhtelecom's preferred shares for 2017. Dividends payable amounted to KZT 96.2 mln, dividends paid out amounted to KZT 74.9 mln based on available bank details of shareholders according to the List of shareholders.

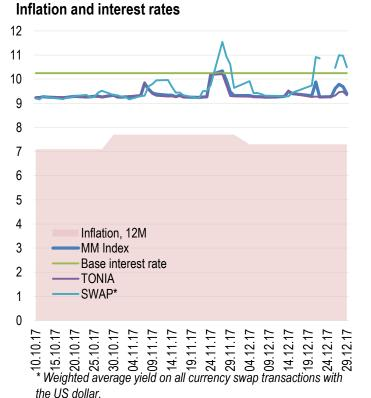
On December 25, Kazakhstan's Ministry of Finance raised KZT 14.5 bn on KASE selling 15th issue of MEUKAM-84 with yield to maturity of 8.85 % APR.



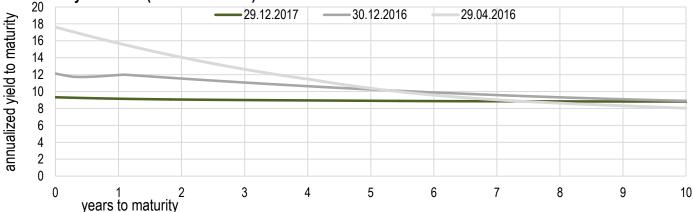
FX <u>MARKET</u>

The value of the composite indicator of the money market (MM Index) has increased from 14 b.p. to 9.40% over the week. Funding rate in repo segment increased by 7 b.p. to 9.33%, whereas weighted average swap rate has decreased by 37 b.p. to 10.49%.

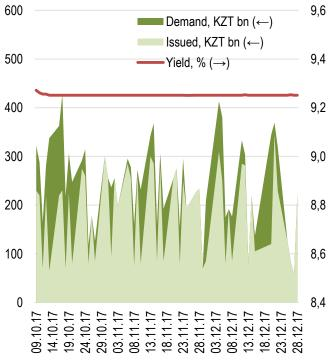
The National Bank continued to withdraw the surplus liquidity off the market, having sold 7 notes issue with various maturities over-the-counter during the week. The yield on the 7-day notes remained at 9.25% p.a. The offering volume is equal to the bid and reached KZT 487.4 bn, which is less than last week offering volume by 30%. On 28-day notes, the rate was as high as 9.36% p.a. The offering volume was also equal to bid and amounted to KZT 335.5 bn. The yield of semi-annual notes made up 8.9093% APR. The offering volume amounted to KZT 176.2 bn., which is by 0.5% lower than the declared bid. The yield of annual notes reached 8.72% APR. The offering volume was identical to the bid and amounted to KZT 60 bn.



#### Risk-free yield curve (non-indexed GS)



#### Issuance of weekly NBK notes





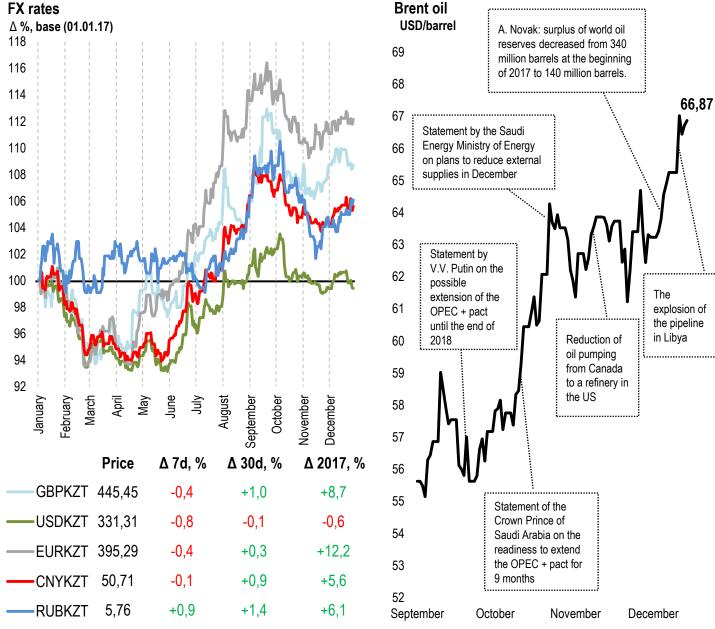
FX MARKET

The US dollar exchange rate practically did not change over the week; its weighted average rate reached KZT 332.69, which is higher than of the last Friday indicator only by 1 tiyn. The strengthening of tenge against the US dollar was noted over the week following the rise in oil prices that was reaching 67 dollars per barrel. An important factor supporting the tenge was a tax period, which has increased the demand for tenge.

The ruble exchange rate grew by almost 8 tiyn to KZT 5.7862. The strengthening of ruble as other commodity currencies was taking place amid rising oil prices.

The yuan exchange rate grew by 0.205 and reached KZT 50.92.

The euro exchange rate made up KZT 396.5.



Note: The chart and the table are based on the official market rates of the NBK. NBK rates may differ from KASE rates.



**MONEY MARKET** 

**FX MARKET** 

GLOBAL MARKET

Global indices							Commodities market		29.12	.2017
Name		Value-	Trend %		Futures	Name	Price	Trend %		
		value –	7d	1m	1y	7d	INAILLE	Flice	7d	1m
	S&P 500	2 673,61	-0,4	1,8	18,9	-0,4	Oil	66,87	2,5	6,0
	Dow Jones	24 719,22	-0,1	3,3	24,7	-0,1		60,42	3,3	5,4
	RTS	1 154,43	1,6	0,9	0,9	1,8	Natural gas	2,95	10,7	-7,1
	MICEX	2 109,74	0,3	-0,7	-4,4	1,8	Copper	330,05	2,7	8,6
	Hang Seng	29 919,15	1,2	1,0	37,3	1,2	Iron	488,00	-5,5	-2,4
	SS CSI 300	4 030,86	-0,6	-0,6	22,2	-0,8	Gold	1 302,80	2,2	1,5
	Euro Stoxx 50	3 503,96	-1,4	-2,4	7,1	-1,4	Silver	17,15	4,8	4,2
	FTSEuroFirst	4 315,00	-0,4	0,0	6,8	-0,4	Wheat	427,00	0,5	2,5
#	FTSE 100	7 687,77	1,3	4,0	8,0	1,4				
	KASE	2 162,69	1,8	3,8	61,9					

Econc	omic calendar	Currency	Forecast	Previous
03.01	ISM Manufacturing PMI (Dec)	USD	58.1	58.2
03.01	FOMC Meeting Minutes	USD		
04.01	ADP Nonfarm Employment Change (Dec)	USD	191K	185K
04.01	Crude Oil Inventories	USD	-5.148M	-4.609M
05.01	CPI (YoY) (Dec)	EUR	1.4%	1.5%
05.01	Unemployment Rate (Dec)	USD	4.1%	4.1%
05.01	ISM Non-Manufacturing PMI (Dec)	USD	57.8	57.4
Note: Th	ificant	B – billions M – millions		


M – millions K - thousands

Kazakhstan statistics	Value	As of	Beginning year
Annual inflation	7,3 %	01.12.17	8,5 %
Gross international reserves of NBK, USD bn	31 428	01.12.17	29 530
Reserve money, KZT bn	5 782,4	01.12.17	5 162,2
Money supply, KZT bn	19 431,4	01.12.17	19 912,6

Kazakhstan credit ratings	Rating	Date	Previous
S&P Global	BBB- stable	08.09.17	BBB- negative
Moody's	Baa3 stable	26.07.17	Baa3 negative
<b>Fitch</b> Ratings	BBB stable	20.10.17	BBB stable



## **CONTACT INFORMATION**



The information contained therein was gathered by the employees of Kazakhstan Stock Exchange JSC (KASE). KASE does not guarantee the completeness and accuracy of the information contained in this report, as well as its reliability. Neither KASE, nor any of the employees are liable for any direct or indirect loss (damage) arising from the use of this report or information / analysis presented therein. KASE does not assume any responsibility to update this report on a regular basis or notify of all changes that have occurred.

KASE draws investors' attention to the following factors:

- return on investment in financial instruments depends on a variety of market and non-market factors. In particular, the actual income of an investor may change depending on the fluctuations in interest rates, changes in taxation, FX movements, changes in quotations of securities, market indexes, changes in production and financial performance of companies, and other factors;
- previous results do not necessarily affect the future results with the future estimations based on the assumptions that may not materialize. The value of any investment or income may go down and up, as a result the investors might not receive the entire invested amount back. For the investments in non-universally recognized markets, the investors may experience various difficulties, including selling them or obtaining the reliable information about their value or the risks involved;
- 3. report does not take into account the individual financial characteristics and aims of those receiving it.

KASE recommends that the investors independently evaluate the feasibility of certain investments and strategies and encourages the investors to use the services of financial consultants.

KASE reserves all rights for the report. This analytical material can be copied and/or distributed in full or in part upon written permission of KASE