

KAZAKHSTAN STOCK EXCHANGE





KASE was established on November 17, 1993 under the name of Kazakh Inter-bank Currency Exchange – two days after Tenge (the new national currency of Kazakhstan) had been introduced on November 15, 1993.

Currently, November 15 is observed as the official "Day of National Currency".



KASE is a commercial joint-stock company with **52** shareholders (as of February 1, 2015).

State Institution National Bank of the Republic of Kazakhstan is the largest shareholders.

Shareholders include banks, brokerage firms, asset management companies, pension funds and other professional financial institutions.

Voting method: one share – one vote.

KASE Shares and Capital



As of January 1, 2015

own capital

- paid up charter capital
- authorized shares
- outstanding shares
- share balance value

KZT 5 292.1 m (\$29.2 m) KZT 2 366.3 m (\$13.1 m) 5 000 000 942 013 KZT 5 617.84 (\$31.0)

Indexes of profitability



| | Assets, USD m | Net profit, USD m | Return on assets, % | Return on equity, % |
|------|------------------|----------------------|---------------------|---------------------|
| 2014 | 31.3 | 3.7 | 11.8 | 12.6 |
| 2013 | 33.4 | 2.3 | 6.8 | 7.5 |
| 2012 | 19.2 | 1.4 | 7.5 | 8.6 |
| 2011 | 17.9 | 1.0 | 6.1 | 6.9 |
| 2010 | 15.1 | 2.1 | 15.1 | 16.0 |
| 2009 | 12.2 | 2.5 | 20.4 | 22.0 |
| 2008 | 11.8 | 1.0 | 8.0 | 10.0 |

KASE Members



- The total of members -54 of which:
- "Currency" category (with the right to participate in trades with foreign currencies) -31;
- "Stock" category (with the right to participate in trades with securities, admitted to circulation (trading) on KASE) 49;
- "Derivatives" category (with the right to participate in trades with derivatives) -16.

Our History (1)



- 1993 trade in foreign currency (US dollars)
- 1995 launch of trade in T-bills
- 1996 derivatives (KZT/USD exchange rate futures)
- 1997 listed shares
- 1997 state-owned shareholding
- 1997 unlisted corporate securities
- 1998 launch of KASE "nego" deals system (to substitute the OTC securities market)
- 1998 Euro bonds of Kazakhstan

Our History (2)



- 1999 listed bonds
- 1999 municipal bonds
- 1999 launch of "nego" repo market
- 2001 launch of "automatic" repo market (currently the most massive and active sector of KASE market)
- 2006 foreign corporate bonds (JP Morgan and Merrill Lynch)
- 2006 IPO of KazMunayGas Exploration Production through the KASE settlement system
- 2007 the special trading floor of the Regional Financial Center of Almaty established on the base of KASE *(to attract foreign issuers and investors)*

Our History (3)



2007 – launch of new share market index – KASE Index with numerical series of KASE_Shares Index

- 2007 KASE becomes a commercial organization
- 2008 first trade in affined ingot gold futures
- 2008 launch of currency swap transaction market

2009 – restoration of market unity through union of the main trading floor of KASE and STF RFCA

2010 – launch of a new repo transactions market index – TWINA

2011 – transition to a secured system of settlements based on T+0

Our History (4)



2011 – creation of a new multifunctional Internet-trading system – "STrade"

2012 – trial launch of electronic document management system is2in for securities issuers and Exchange members

2012 – conducting of subscription to common shares of KazTransOil JSC under the "People's IPO" program

2013 – the launch of the new share index – Kazakhstan Traded Index Local (KTX Local) calculated by the Vienna Stock Exchange (WBAG)

2013 – obtaining the status of a fully-fledged member of the World Federation of Exchanges

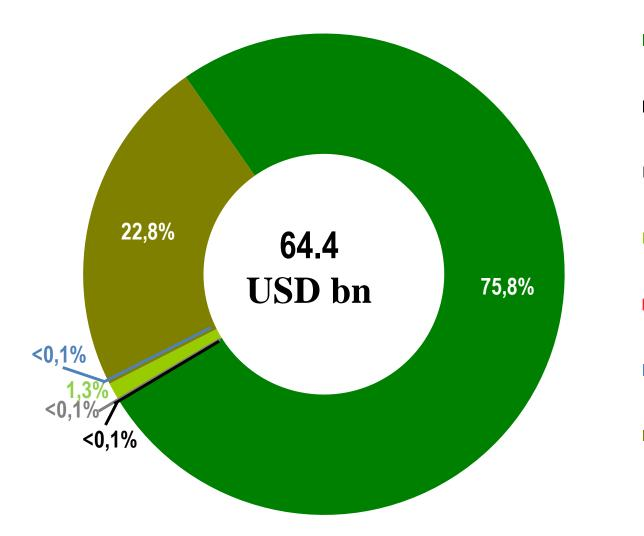


KASE serves a wide range of markets:

- ✓ "nego" and "automatic" repo with government and corporate securities
- ✓ foreign currency (US dollar, euro, Russian ruble)
- ✓ government securities issued by the National Bank, the Ministry of Finance (including Kazakhstan international bonds) and municipal bonds
- ✓ equities
- ✓ corporate bonds
- ✓ futures contracts

KASE Market Structure



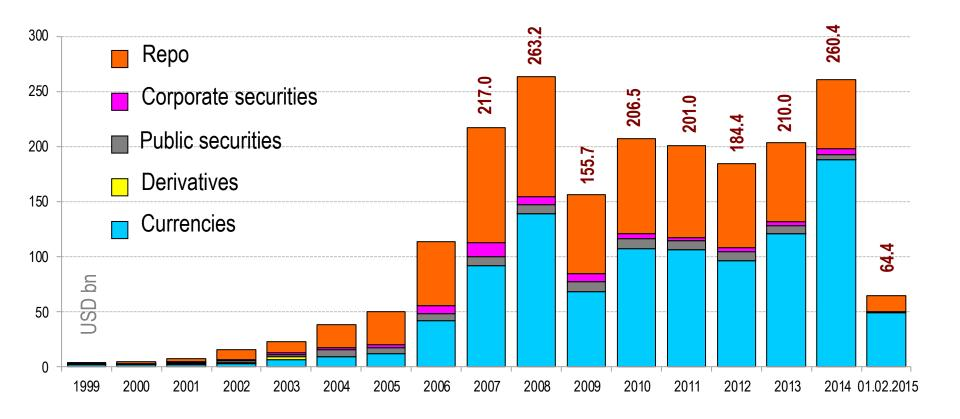


Currency

- Shares
- Corporate bonds
- Government securities
- IFO Bonds
- Repo in corporate securities
- Repo on governments securities

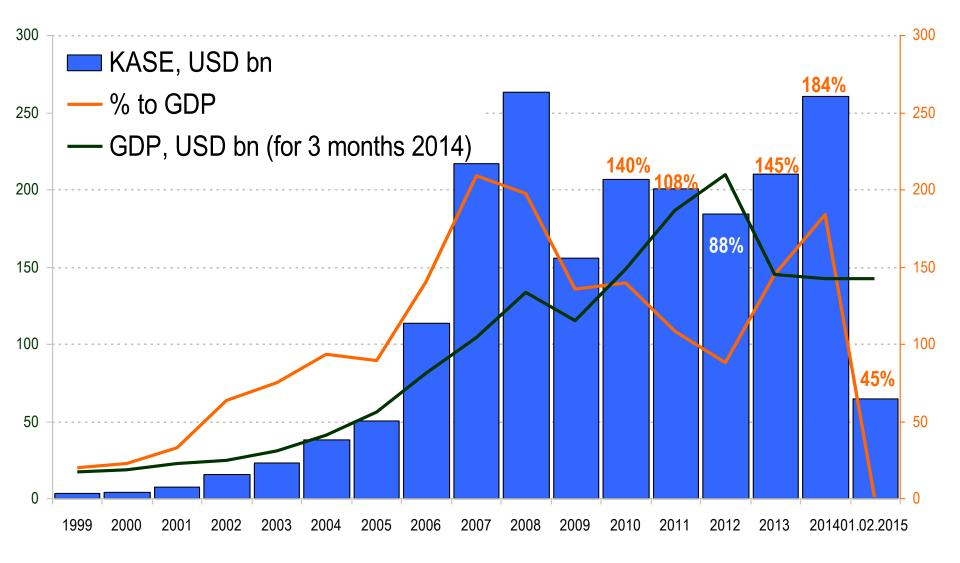
Value Traded





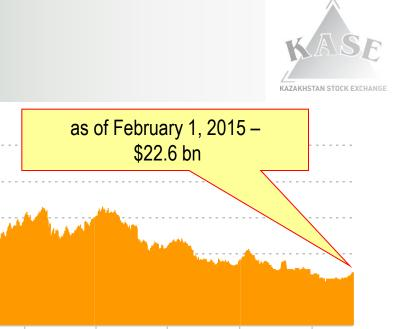
Value Traded and GDP

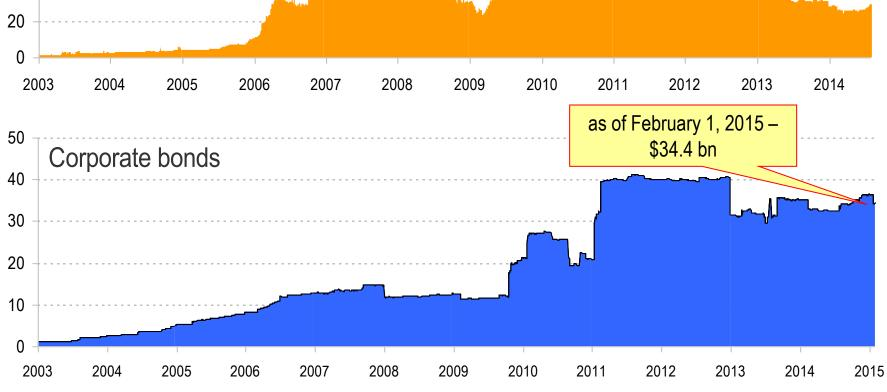




Market Capitalization

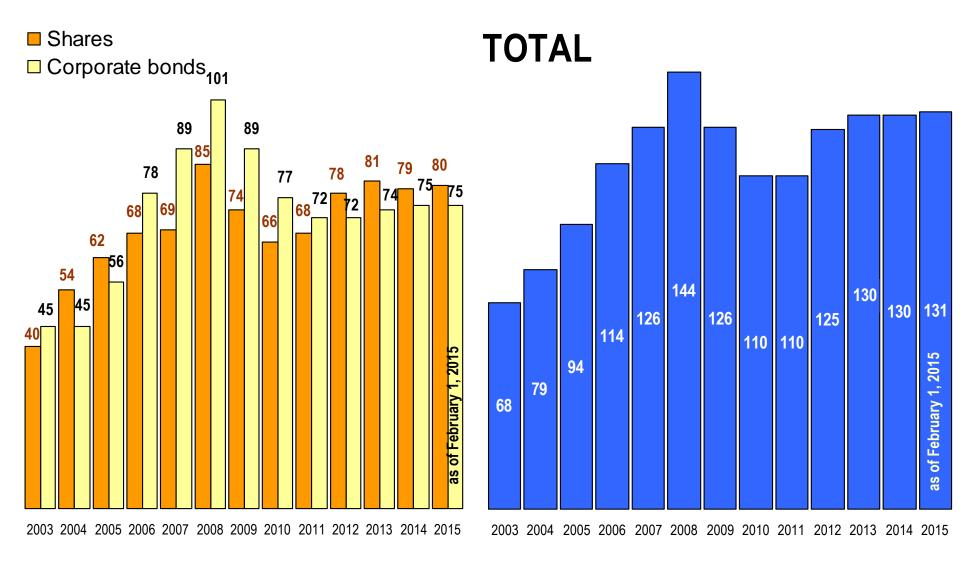
Shares





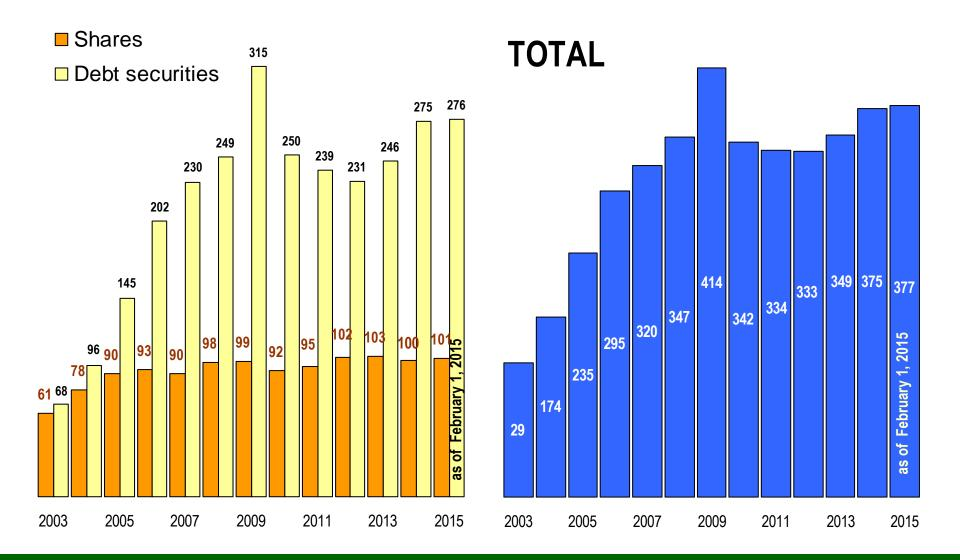
Listed Companies



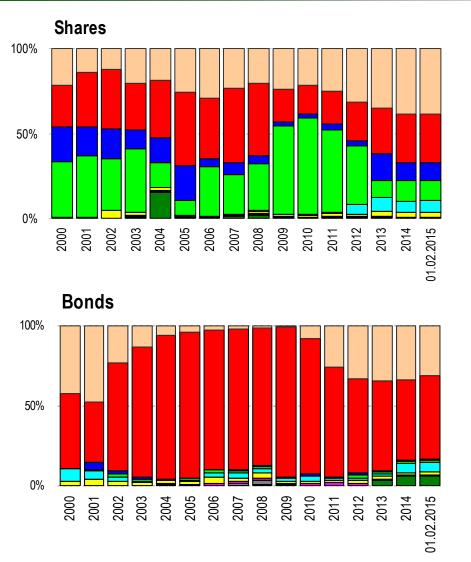


Securities





Industry Structure



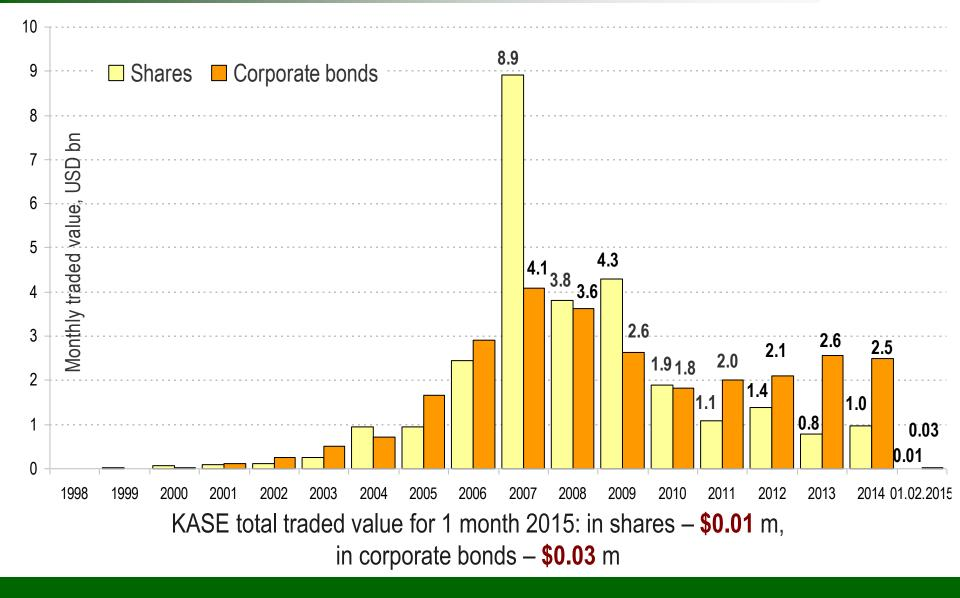
| Sha | are in capita Shares | alization, % Bonds |
|--|-------------------------|-----------------------|
| Energy | 38.3 | 31.4 |
| Financials | 29.1 | 52.2 |
| Provision of telecommunications services | 10.1 | 0.3 |
| Materials | 11.7 | 1.8 |
| Industrials | 7.1 | 6.0 |
| Consumer staples | 2.9 | 1.4 |
| Provision of municipal services | 0.1 | 0.8 |
| Information Technology | 0.00 | 0.0 |
| Health Care | 0.2 | <0.1 |
| Consumer Discretionary | 0.50 | 6.1 |

Global Industry Classification Standard (GICS)® has been used as a classificator



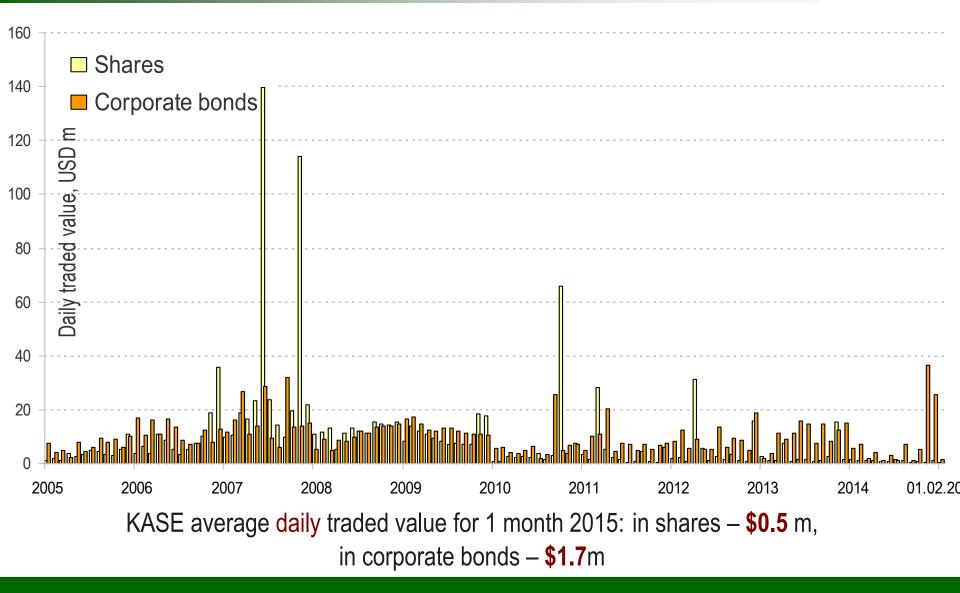
Liquidity Parameters





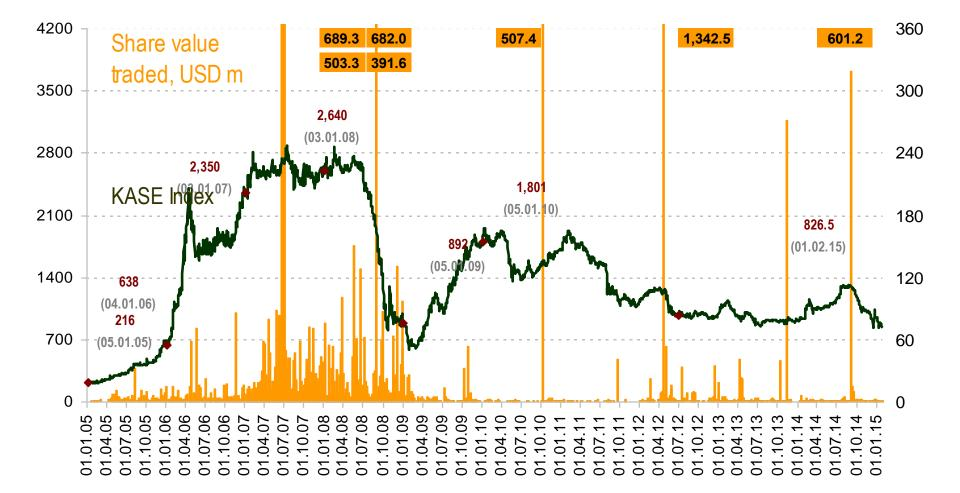
Liquidity Parameters





KASE Index





KASE Technologies



KASE uses its own trading platform:

- ✓ "Server Client" electronic trading system
- ✓ remote access
- ✓ electronic signature and electronic document circulation
- ✓ traffic encryption
- ✓ on-line data preservation

Contact Information



| Internet: | www.kase.kz |
|--|--|
| E-mail: | kase@kase.kz |
| Reception: | +7 (727) 237 53 00 |
| Information and Statistics Department: | +7 (727) 237 53 18, 237 53 23 |
| Fax: | +7 (727) 296 64 02 |
| Address: | 8th floor, Northern tower of Multifunctional Complex Almaty Towers, 280 Baizakov Street, 050040, Almaty, Kazakhstan |