

#### **KAZAKHSTAN STOCK EXCHANGE**





KASE was established on November 17, 1993 under the name of Kazakh Inter-bank Currency Exchange – two days after Tenge (the new national currency of Kazakhstan) had been introduced on November 15, 1993.

Currently, November 15 is observed as the official "Day of National Currency".



**KASE** is a commercial joint-stock company with **57** shareholders (as of March 1, 2014).

State Institution National Bank of the Republic of Kazakhstan is the largest shareholders.

Shareholders include banks, brokerage firms, asset management companies, pension funds and other professional financial institutions.

Voting method: one share – one vote.

# **KASE Shares and Capital**



#### As of January 1, 2014

(according to the unconsolidated financial statements)

own capital

paid up charter capital

authorized shares

outstanding shares

share balance value

KZT 4 700.0 m (\$30.5 m) KZT 2 366.3 m (\$15.4 m) 5 000 000 942 013 KZT 4 989.30 (\$32.4)

# Indexes of profitability



	Assets, USD m	Net profit, USD m	Return on assets, %	Return on equity, %
2013	33.4	2.3	6.8	7.5
2012	19.2	1.4	7.5	8.6
2011	17.9	1.0	6.1	6.9
2010	15.1	2.1	15.1	16.0
2009	12.2	2.5	20.4	22.0
2008	11.8	1.0	8.0	10.0

## **KASE** Members



#### The total of members -59 of which:

"Currency market member" category (with the right to participate in trades with foreign currencies) – 34;

"Stock market member" category (with the right to participate in trades with securities, admitted to circulation (trading) on KASE) -51;

"Derivatives market member" category (with the right to participate in trades with derivatives) -17.

# Our History (1)



- 1993 trade in foreign currency (US dollars)
- 1995 launch of trade in T-bills
- 1996 derivatives (KZT/USD exchange rate futures)
- 1997 listed shares
- 1997 state-owned shareholding
- 1997 unlisted corporate securities
- 1998 launch of KASE "nego" deals system (to substitute the OTC securities market )
- 1998 Euro bonds of Kazakhstan

# Our History (2)



- 1999 listed bonds
- 1999 municipal bonds
- 1999 launch of "nego" repo market
- 2001 launch of "automatic" repo market (currently the most massive and active sector of KASE market)
- 2006 foreign corporate bonds (JP Morgan and Merrill Lynch)
- 2006 IPO of KazMunayGas Exploration Production through the KASE settlement system
- 2007 the special trading floor of the Regional Financial Center of Almaty established on the base of KASE *(to attract foreign issuers and investors)*

# Our History (3)



2007 – launch of new share market index – KASE Index with numerical series of KASE\_Shares Index

- 2007 KASE becomes a commercial organization
- 2008 first trade in affined ingot gold futures
- 2008 launch of currency swap transaction market

2009 – restoration of market unity through union of the main trading floor of KASE and STF RFCA

2010 – launch of a new repo transactions market index – TWINA

2011 – transition to a secured system of settlements based on T+0

# Our History (4)



2011 – creation of a new multifunctional Internet-trading system – "STrade"

2012 – trial launch of electronic document management system is2in for securities issuers and Exchange members

2012 – conducting of subscription to common shares of KazTransOil JSC under the "People's IPO" program

2013 – the launch of the new share index – Kazakhstan Traded Index Local (KTX Local) calculated by the Vienna Stock Exchange (WBAG)

2013 – obtaining the status of a fully-fledged member of the World Federation of Exchanges

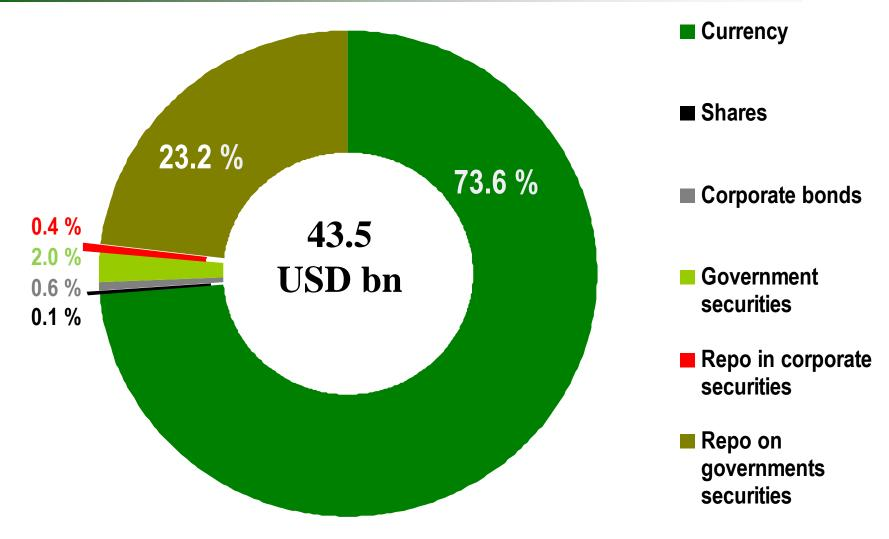


KASE serves a wide range of markets:

- ✓ "nego" and "automatic" repo with government and corporate securities
- ✓ foreign currency (US dollar, euro, Russian ruble)
- ✓ government securities issued by the National Bank, the Ministry of Finance (including Kazakhstan international bonds) and municipal bonds
- ✓ equities
- ✓ corporate bonds
- ✓ futures contracts

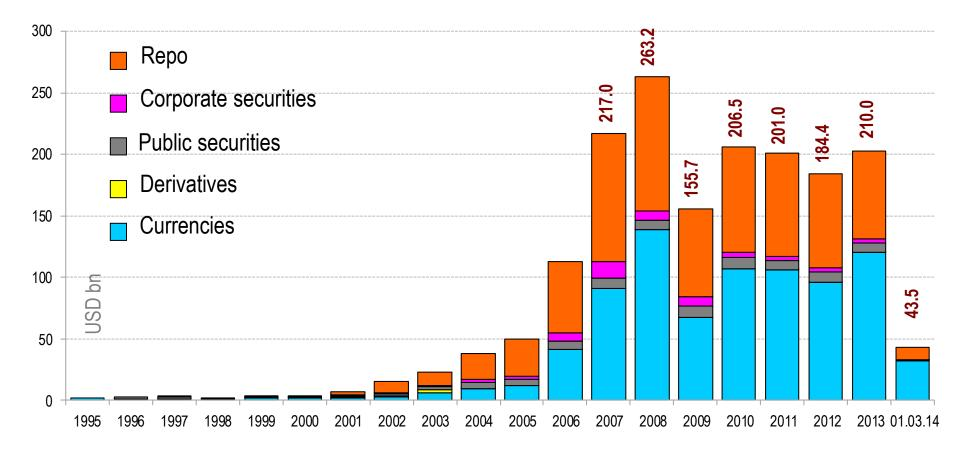
## **KASE** Market Structure



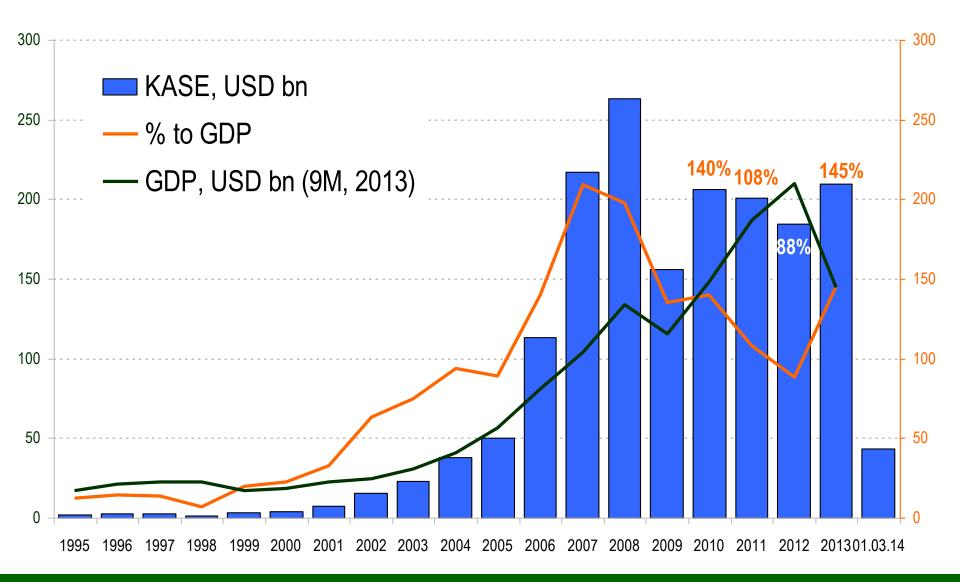


#### Value Traded





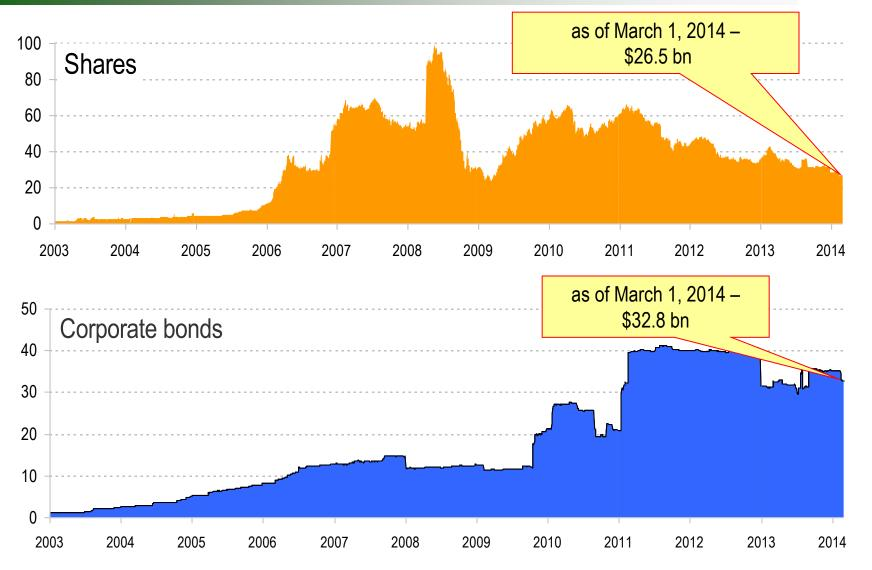
### Value Traded and GDP



KAZAKHSTAN STOCK EX(

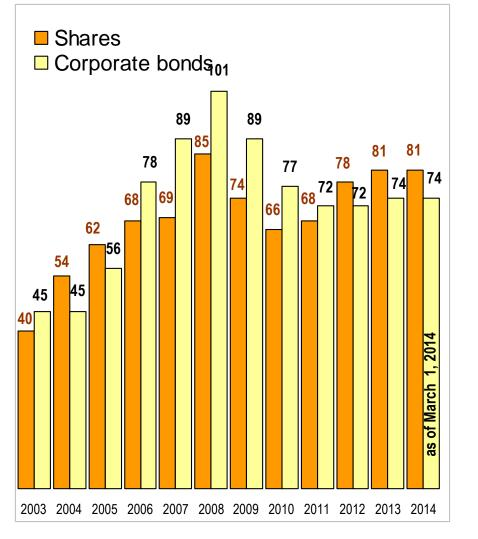
## Market Capitalization

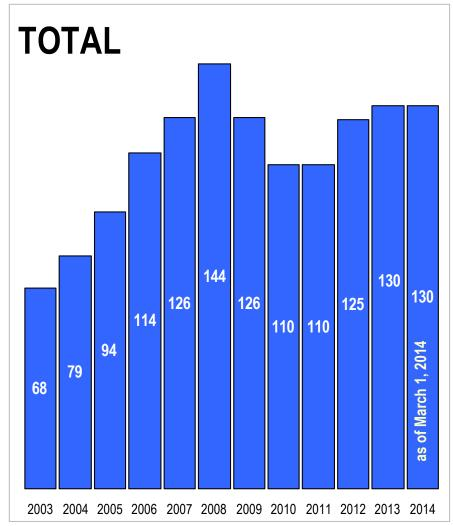




## **Listed** Companies

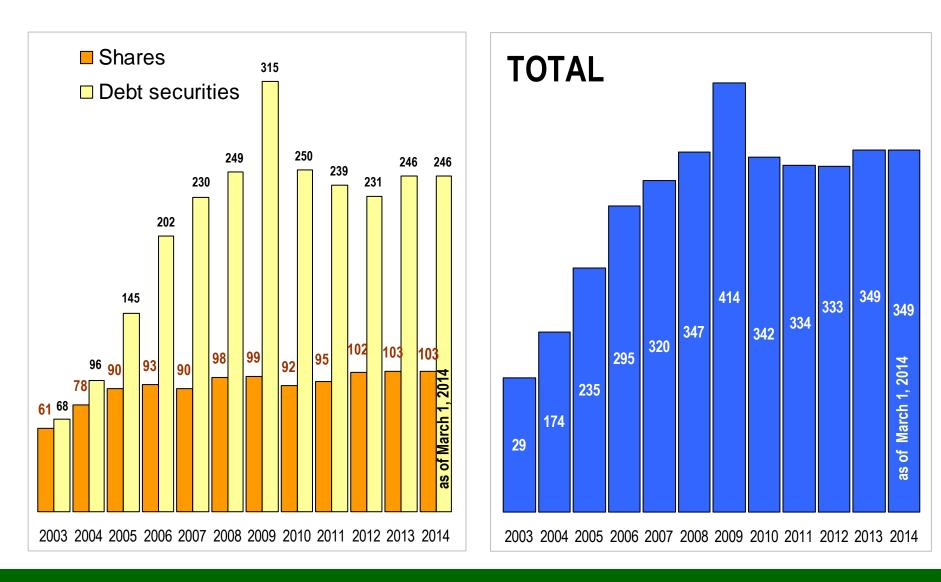




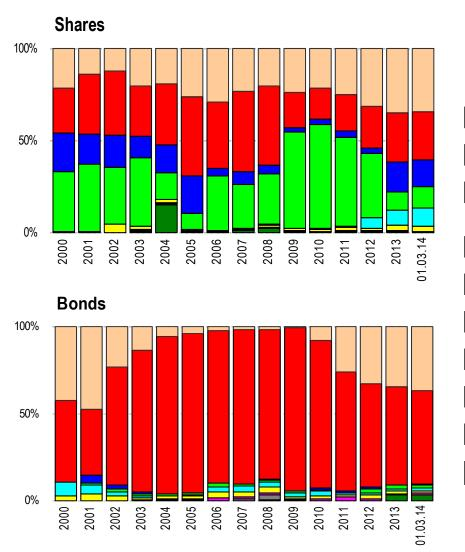


#### **Securities**





## **Industry Structure**



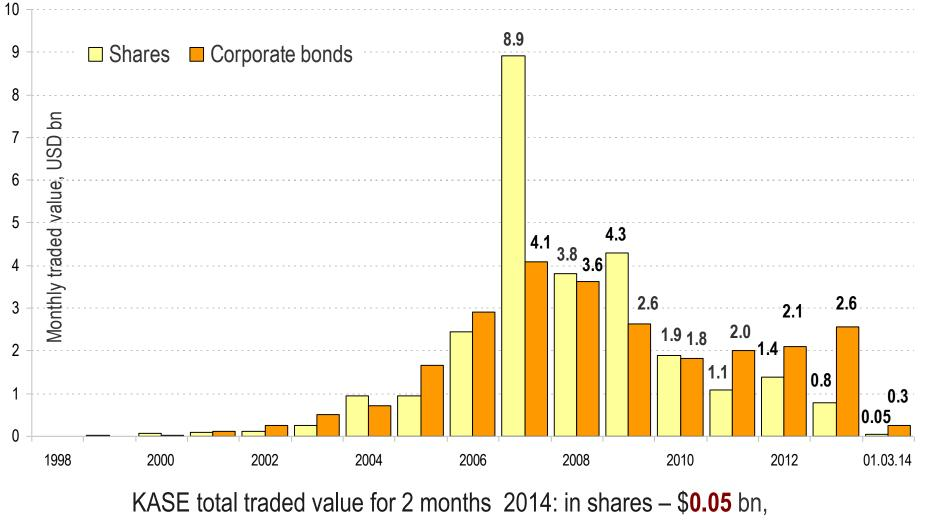
	Share in capit	hare in capitalization, %	
	Shares	Bonds	
Energy	34.5	36.5	
Financials	25.9	53.9	
Provision of telecommunications services	14.6	0.3	
Materials	11.4	1.9	
Industrials	10.1	1.6	
Consumer staples	2.8	1.5	
Provision of municipal services	0.1	0.9	
Information Technology	0	0	
Health Care	0.2	<0.1	
Consumer Discretionary	0.5	3.5	

Global Industry Classification Standard (GICS)® has been used as a classificator



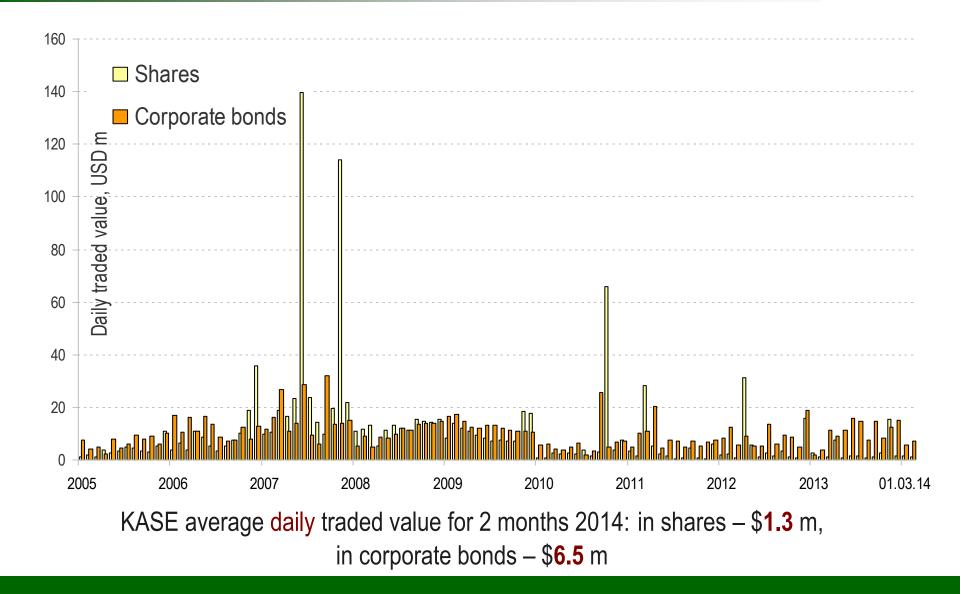
## **Liquidity Parameters**





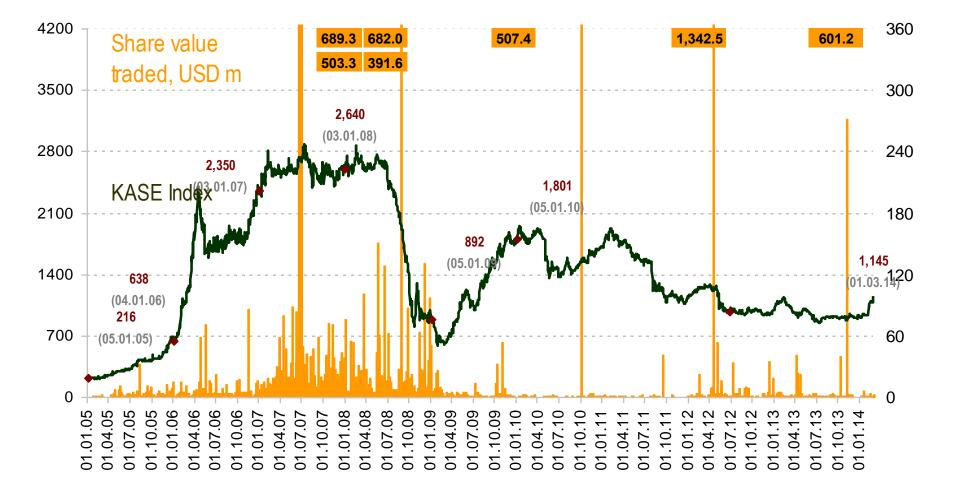
in corporate bonds – **\$0.3** bn

## **Liquidity Parameters**



### KASE Index





## **KASE Technologies**



KASE uses its own trading platform:

- ✓ "Server Client" electronic trading system
- ✓ remote access
- ✓ electronic signature and electronic document circulation
- ✓ traffic encryption
- ✓ on-line data preservation

## **Contact Information**



Internet:	www.kase.kz
E-mail:	kase@kase.kz
Reception:	+7 (727) 237 53 00
Information and Analysis Department:	+7 (727) 237 53 18, 237 53 23
Fax:	+7 (727) 296 64 02
Address:	8th floor, northern building, Almaty Towers, 280 Baizakov Street, 050040, Almaty, Kazakhstan