Қазақстан қор биржасы Казахстанская фондовая биржа Kazakhstan Stock Exchange

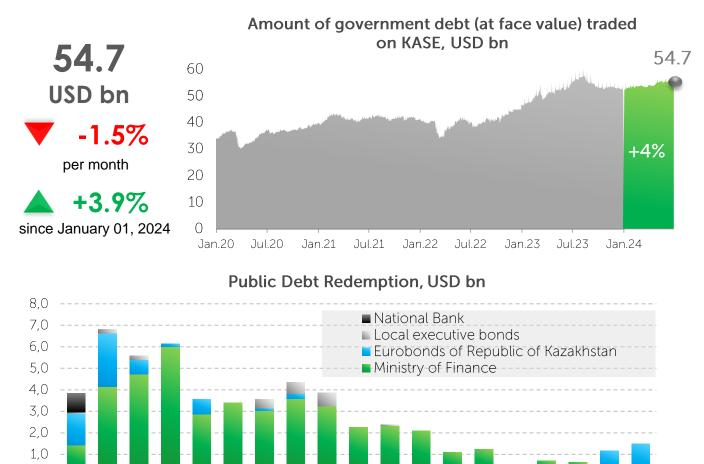
State Securities Market Report

June 2024

GOVERNMENT DEBT TRADED ON KASE

On the 1^{st} of July the amount of public debt at face value, traded on KASE, amounted to USD 54.7 bn (KZT 25.4 trln).

STATE SECURITIES MARKET REPORT



Planned placements of the Ministry of Finance in July, 2024

The Ministry of Finance of the Republic of Kazakhstan plans to hold the following auctions of government securities (MEKAM) in July 2024 for a total of KZT 870.0 bn*.

Term, years	Placement volume, KZT bn													
	1	2	3	4	5	6	7	8	9	10	11	13	16	Total
02.07.2024	40.0		40.0)	40.0		40.0		40.0	C				200.0
09.07.2024	50	.0		40.0		60.0	כ	40.0	C	30.0	C			220.0
16.07.2024	50.0		40.0		50.0		40.0		40.0			20.0		240.0
23.07.2024	40	.0		50.0		50.0		30.0	C		30.0		10.0	210.0
Total	90.0 90	0.0	80.0	90.0	90.0	110.0	80.0	70.0	80.0	30.0	30.0	20.0	10.0	870.0

* The schedule for issuing securities of the Ministry of Finance is a subject to change and addition during 2024

The government securities issue schedule for 2024 is published in the section of the Ministry of Finance of the Republic of Kazakhstan on the website of the State bodies at <u>https://www.gov.kz/memleket/entities/minfin</u> in the subsection Documents -> Directions "Public debt"

Source: KASE

0.0

KAS

TRADING VOLUME IN THE GS MARKET

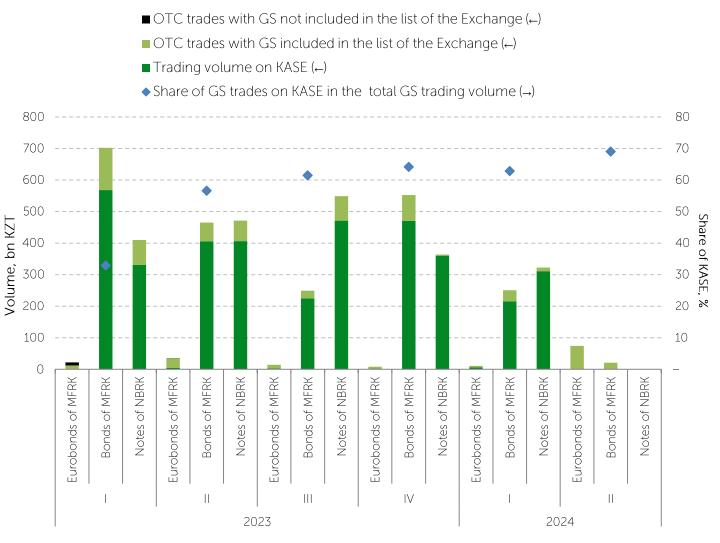
In June the total volume of trades in GS on KASE amounted to USD 2.0 bn. For six months of 2024 the total volume of trades amounted to USD 10.6 bn.

In 2024 the average daily trading volume amounted to USD 87.2 mn (in the secondary market – USD 18.6 mln), the average daily number of transactions was 19 (in the secondary market – 11), the average volume of one transaction was USD 4.6 bn (in the secondary market – USD 1.7 bn).



STATE SECURITIES MARKET REPORT

Exchange trades and OTC trades turnover in the GS market in 2024



e trades and OTC trades turnover in th

K

PRIMARY GS MARKET

STATE SECURITIES MARKET REPORT

4

In June, the volume of trades in the primary GS market amounted to USD 1,823.7 mn.

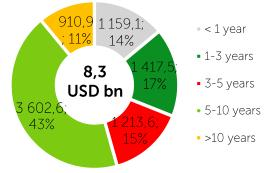
Of these, USD 191.3 mn was raised by the akimats of 10 regions and Shymkent (within the framework of the implementation of state programs). The Ministry of Finance of the Republic of Kazakhstan raised USD 1.6 bn by placing 15 bonds with an average weighted yield of 12.61-13.50 % per annum and maturities from 0.8 to 12.6 years.

For six months of 2024, the volume of trades in the primary GS market amounted to USD 8.3 bn.

Almost the entire volume fell on the placement of treasury obligations of the Ministry of Finance of the Republic of Kazakhstan. A total of 34 bond issues (*29 issues were enlarged and 5 new placements were made*) were placed at 10.74-13.50 % per annum and maturities from 0.8 to 15.9 years.



Structure of GS offerings in the primary market by maturity in 6M 2024, USD bn

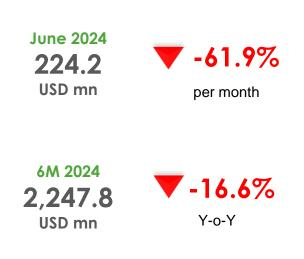


GS placements in June 2024

lssuer	Offering date	Actual amount,	Nominal amount,	Bid to ask	Yield,	Current
		KZT mn	KZT mn	Did to dsk	% p.a.	maturity, years
Ministry of Finance	e	739,953	838,646			
MKM012_0157	04.06.2024	10,911	12,110	80.2%	13.00	0.9
MUM084_0019	04.06.2024	40,339	40,647	141.8%	12.95	6.7
MUM108_0013	04.06.2024	48,534	50,969	155.2%	12.95	4.8
MUM120_0017	04.06.2024	24,913	26,677	86.4%	12.99	2.8
MUM180_0014	04.06.2024	25,717	33,000	95.0%	12.98	8.9
MOM048_0054	11.06.2024	47,882	45,688	138.9%	13.14	2.3
MUM072_0015	11.06.2024	44,700	45,257	121.1%	13.10	5.7
MUM192_0002	11.06.2024	23,717	30,685	109.1%	13.14	3.9
MUM240_0001	11.06.2024	27,856	43,039	90.3%	13.10	7.9
MUM240_0002	11.06.2024	29,701	40,436	101.3%	13.13	9.9
MKM012_0157	18.06.2024	7,006	7,752	56.0%	13.20	0.8
MUM084_0019	18.06.2024	40,760	41,462	158.7%	13.29	6.7
MUM108_0013	18.06.2024	56,256	59,599	159.3%	13.35	4.8
MUM168_0005	18.06.2024	41,179	48,088	177.0%	13.33	10.7
MUM180_0006	18.06.2024	47,280	56,313	146.6%	13.34	2.8
MUM180_0014	18.06.2024	36,985	48,101	X2.7	13.31	8.8
MKM012_0157	21.06.2024	5,809	6,425	43.2%	13.39	0.8
MUM108_0014	21.06.2024	19,579	18,765	145.7%	13.36	7.9
MUM120_0017	21.06.2024	5,332	5,723	70.8%	13.40	2.7
MUM240_0002	21.06.2024	11,102	15,289	51.6%	13.00	9.9
MOM048_0054	25.06.2024	24,575	23,456	120.7%	13.40	2.2
MUM072_0015	25.06.2024	48,870	49,837	152.6%	13.43	5.7
MUM168_0003	25.06.2024	29,861	38,220	134.3%	13.49	7.8
MUM180_0016	25.06.2024	12,072	13,411	135.1%	13.49	12.6
MUM192_0002	25.06.2024	29,018	37,696	134.3%	13.43	3.8
Akimats		86,146	86,146			
Akimats		86,146	86,146	100.0%	0.02-0.35	2.0-9.8
TOTAL		826,098	924,792			

SECONDARY GS MARKET

In June, the trading volume in the secondary market amounted to USD 224.2 mn. The share of trades in the notes of the National Bank in the secondary market amounted to 66.0%, or USD 148.1 mn, of the total volume of trades, the share of MEKAM – 28.4 % or USD 63.6 mn. the share of Eurobonds of the Republic of Kazakhstan – 5.0 %, or USD 11.2 mn. The rest of the volume, amounting to 0.6%, or USD 1.4 mn fell on transactions with government bonds of foreign states (bonds of the Ministry of Finance of the USA, Austria, Turkey and Sultanate Oman).



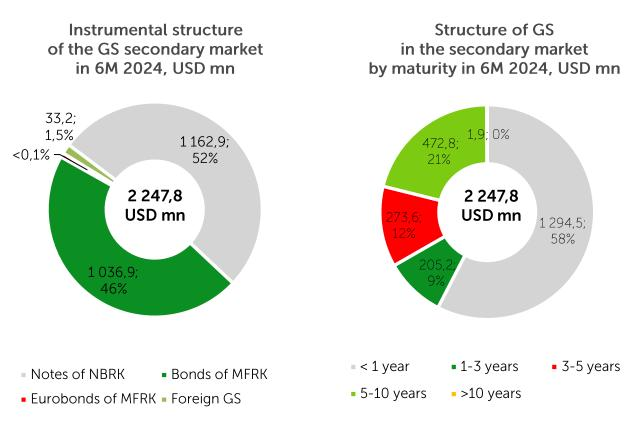
K

5

STATE SECURITIES MARKET REPORT

For six months of 2024, the trading volume in the secondary market amounted to USD 2,247.8 mln.

The share of trades in the notes of the National Bank in the secondary market amounted to 51.7%, or USD 1.2 bn, of the total volume of trades, the share of MEKAM – 46.1 %, or USD 1.0 mn, the share of Eurobonds of the Republic of Kazakhstan – 0.7 %, or USD 14.8 mn, the rest of the volume, amounting to 1.5 %, or USD 33.2 mn, fell on deals with government bonds of foreign states.



Primary market

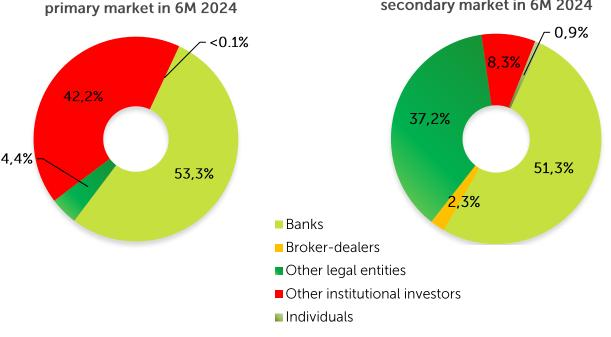
For 6 months of 2024 in terms of the main categories of investors in the primary market, banks accounted for 53.3 %, the brokerage and dealer companies – less than 0.1 %, other institutional investors – for 42.2 %, other legal entities – for 4.4 %. Participation of non-residents is estimated at 0.1 % in the primary GS market.

Structure of investors on the

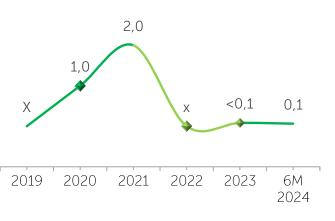
Secondary market

For 6 months of 2024 in terms of the main categories of investors in the secondary market of government securities, banks accounted for 51.3 %, brokerage and dealer organizations – for 2.3 %, other institutional investors – for 8.3 %, other legal entities – for 37.2 %, individuals – for 0.9 %. Participation of non-residents is estimated at 6.4%.

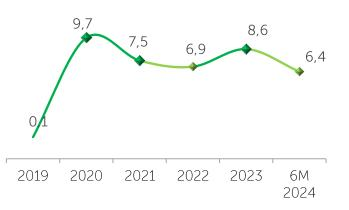






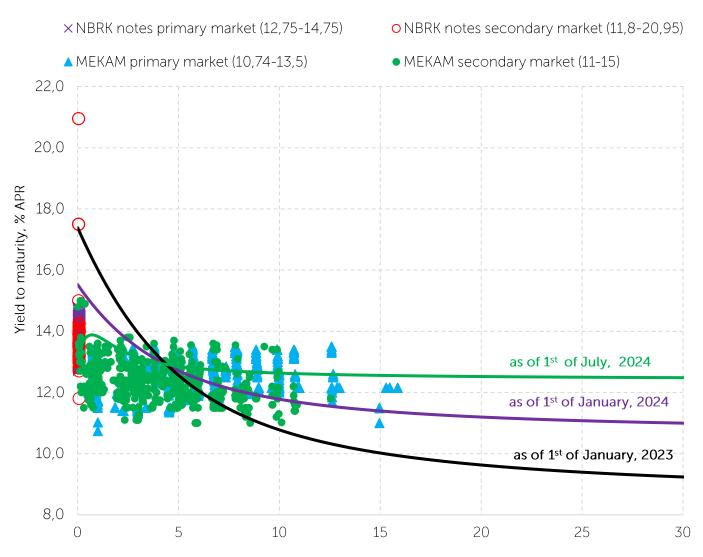


Share of non-residents in total gross turnover on secondary market, %





On July 12, 2024 the Monetary Policy Committee of the National Bank of the Republic of Kazakhstan made a decision to decrease the base rate to the level of 14.25% per annum with the interest rate corridor +/- 1.0 pp., while the rate of inflation in June was 8.4%.



GS yield and GS yield curve

term to maturity, years

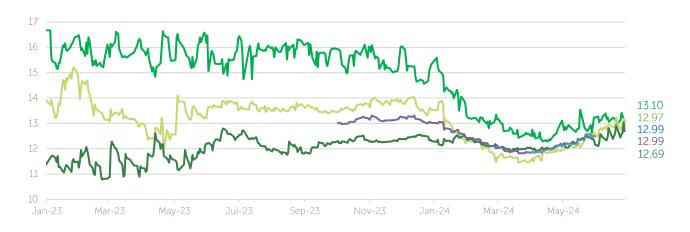
GS INDICES



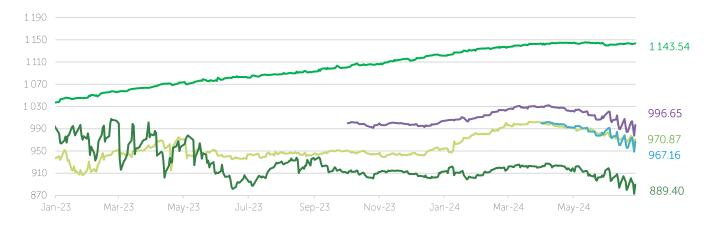
Ε

K

GS yield indicators, %



Indicators of "clean prices" of GS



Indicators of total income of GS





Department of Information and Statistics

> +7 727 237 53 28 +7 727 237 53 23 +7 727 237 53 15

> > info@kase.kz

LIMITATION OF LIABILITY

The information contained in this report was prepared by specialists of Kazakhstan Stock Exchange JSC (hereinafter - KASE). KASE gives guarantees regarding the completeness and accuracy of the given information in this report, as well as its reliability only in relation to information, the source of which is KASE.

Neither KASE nor any of the employees is responsible for any direct or indirect loss (damage) incurred as a result of the use of this report or information, presented in it.

KASE recommends investors to independently assess the feasibility of certain investments and strategies and encourages investors to use the services of financial consultants. All rights to the report belong to KASE. Partial or complete reproduction and /or distribution of this analytical material cannot be carried out without written permission.

© JSC "Kazakhstan Stock Exchange"