

KASE NEWS

- KASE <u>held</u> an online press briefing dedicated to the results of the exchange market operation in July 2022.
- ETF <u>securities</u> of four foreign issuers, bonds <u>KZMJ00001360</u> (KOK022_136) of the local executive body of Kyzylorda region, bonds <u>KZ2P00008741</u> (AVKGpp1) of Avesta-Karaganda LLP are included in KASE official list.
- Trades in bonds KZ2C00008662 (FIVEb3) of FIVE BROKERS' CAPITAL JSC have been opened at KASE.
- Trading in common shares <u>US0255371017</u> (AEP_KZ) of American Electric Power Company, Inc., common shares <u>US4592001014</u>
 (IBM_KZ) of IBM corp., common shares <u>US3453708600</u> (F_KZ) of Ford Motor Company, common shares <u>US30231G1022</u> (XOM_KZ) of Exxon Mobil Corporation, common shares <u>US8552441094</u> (SBUX KZ) of Starbucks Corporation suspended on KASE.
- Trading in common shares <u>US0255371017</u> (AEP_KZ) of American Electric Power Company, Inc., common shares <u>US4592001014</u> (IBM_KZ) of IBM corp. resumed on KASE.
- Common shares KZ1C00001783 (KOSH) of Kokshe JSC admitted to circulation on KASE in "Unlisted securities" sector.

ISSUER NEWS AND ANNOUNCEMENTS

- The Ministry of Finance of Kazakhstan placed on KASE 437.6 mln MEKKAM-12 of issue 151 (<u>KZK100000274</u>, MKM012_0151), 37.6 mln MEUKAM-120 of issue 14 (<u>KZKD00000782</u>, MUM120_0014) and 31.2 mln MEUKAM-156 of fifth issue (<u>KZKD00000758</u>, MUM156_0005).
- The Ministry of Finance of Kazakhstan raised KZT35.0 bn on KASE by placing METIKAM-36 of the first issue (<u>KZKT00000016</u>, MTM036 0001).
- Akimdik of Kyzylorda region raised KZT721.3 mln on KASE by placing bonds KZMJ00001360 (KOK022_136).
- Asian Development Bank raised KZT6.5 bn on KASE through subscription by placing international bonds <u>XS2507222904</u> (ASDBe11) with a yield to maturity of 14.15 % APR.
- Bank CenterCredit JSC <u>says</u> S&P Global Ratings upgraded the bank's ratings; the outlook is Stable.
- LOTTE Rakhat JSC paid dividends on common shares <u>KZ000A1CTMZ4</u> (RAHT) for 2021, Sinoasia B&R Insurance JSC paid dividends on common shares <u>KZ1C00005388</u> (SABR) for 2021.
- Freedom Holding Corp. <u>reported</u> financial results for the period ended June 30, 2022.

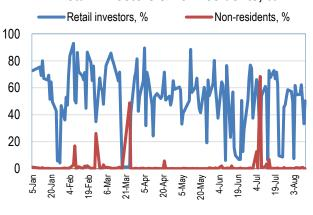
| First class of liquidity | Price | Δ 7D | Δ 1M |
|---|-----------|-------|-------|
| АО "Кселл" | 1 699,92 | 6,2 | 53,9 |
| Freedom Holding Corp. | 58,18 | 5,0 | 15,9 |
| АО "Банк ЦентрКредит" | 490,00 | 3,7 | 11,6 |
| Exxon Mobil Corporation | 88,00 | 3,5 | - 5,9 |
| AO Kaspi.kz | 26 558,89 | 3,0 | 13,4 |
| Apple Inc. | 169,57 | 2,9 | 16,3 |
| АО "Народный сберегательный банк Казахста | 112,70 | 1,5 | - 0,2 |
| Intel Corporation | 35,83 | 1,5 | - 4,3 |
| Yandex N.V. | 13 877,99 | 1,3 | 5,9 |
| AO "KM GOLD" | 189,00 | 0,5 | - 5,0 |
| АО "Казахтелеком" | 27 899,00 | 0,4 | 1,8 |
| AO "KEGOC" | 1 591,97 | - 0,0 | - 1,0 |
| АО "КазТрансОйл" | 782,00 | - 1,6 | 8,6 |
| AO "ForteBank" | 3,70 | - 2,1 | 1,9 |
| АО "НАК "Казатомпром" | 13 768,88 | - 2,3 | 10,2 |
| Advanced Micro Devices, Inc. | 98,61 | - 4,2 | 27,7 |
| NVIDIA Corp. | 179,06 | - 6,5 | 19,0 |
| ALC LL CL PRINTER | | | |

Note: Index stocks are highlighted in green

KASE Index shares



Retail investors & non-residents, %



A Last week, the KASE index broke through the 3,000 points mark, continuing to recover from local lows recorded in mid-June. As the publication of semiannual reports and the return of optimism on international markets, five out of eight representatives of the index basket showed a trend reversal.

Ordinary shares and GDRs of Kaspi.kz since mid-July managed to restore almost 30 % of the cost in price. The dynamics became even brighter after the publication of financial statements, according to which the semi-annual net profit of Kaspi.kz exceeded last year by 39.4 % . Halyk Bank set the date for the announcement of financial results for the half year to this Wednesday, August 17, but the Bank's GDRs have already shown growth and have added about 7 % in price since mid-July. Ordinary shares, in turn, remain without any pronounced dynamics.

Bank CenterCredit has not yet announced official results for the half year, but it is obvious that the market evaluates monthly reports from the National Bank. Common shares of BCC entered another wave of growth since mid-June and since that moment have added 24.4% in price. It would not be superfluous to note that over the past 365 days the price of this bank's shares on KASE rose from 250 tenge to 490 tenge per share, that is, almost doubled.

After an online meeting during the "Issuer Day" project arranged by KASE on July 26, KCELL shares soared by more than 50% over several trading sessions, and now the price has consolidated around 1,690 tenge per share.

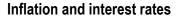
Kazatomprom showed good operating results for the half year, with sales having increased by 46%, and the selling price – by 38 %. But prices of common stocks and GDRs , after double-digit gains last month, are now trading in the red. It is possible that this situation is explained by a decrease in interest in the nuclear energy sector in the world against the background of growing industry risks in Ukraine and France. Despite this, the market is in no hurry to cut the prices of uranium companies much, as the US is expected to disburse \$369 billion to reduce carbon emissions under the "Cut Inflation Act" in the near future.

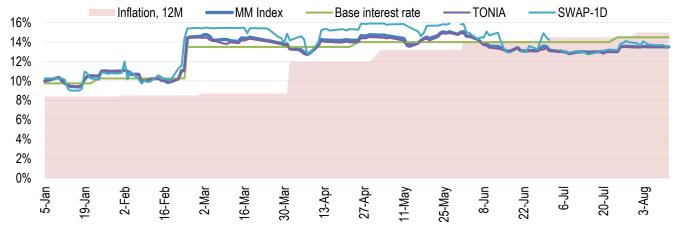
KEGOC and Kazakhtelecom remain shares of KASE Index basket, which are still traded without clear dynamics. KEGOC on Friday released financial statements for the first half of the year, according to which net profit fell by half. Kazakhtelecom has not reported half-year results yet.

A stable upward trend in August was continued by international markets, which contributed to the increase in the price of many shares represented in the KASE Global sector. Commodity prices have consolidated below \$100 a barrel since the beginning of the month, and the start of harvest campaigns has been reflected in a slowdown in the FAO producer price index . Against this background, in a number of countries, the published data showed a slowdown or decrease in inflationary pressure. Statistical data released in the US confirmed that the process of curbing both consumer and industrial inflation has begun in the country. The awareness that the peak of problems has passed, the situation is starting to improve, and the central banks may not raise rates much, contributed to a further rebound in prices on Western markets.

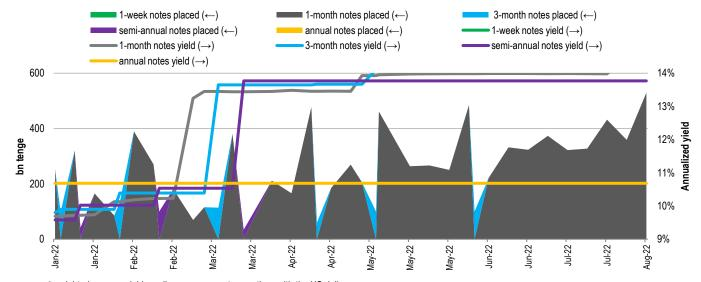
3

The yield of one-day REPO transactions with government securities (GS) (TONIA) from August 8 to 12 did not change and remained at the level of 13.50 % per annum. The rate of borrowing the tenge secured by US dollars for a period of one day (SWAP-1D (USD)) during the period under review decreased from 13.68 % to 13.54 % per annum.





Main Features of National Bank Notes Placements



^{*} weighted average yield on all currency swap transactions with the US dollar.

Risk-free yield curve (non-indexed GS)



As a result of trades on August 12, the market exchange rate of the tenge formed at the level of 476.01 tenge per US dollar, having strengthened by 0.4% (from 477.98) over the week. A number of significant events took place on the foreign exchange market, the main of which is the release of data on inflation in the United States, which amounted to 8.5% in July in annual terms (9.1% a month earlier). The slowdown in consumer inflation, which turned out to be lower than analysts' forecast, changed the mood of investors to change the rhetoric of the US Federal Reserve towards easing monetary policy.

The dynamics of the exchange rates of developing countries [1] against the US dollar was as follows:

- South African rand strengthened by 3.6% (from 16.78 to 16.17) on the back of a significant inflow of foreign capital and reduced risks of higher rates in the US;
- Mexican peso strengthened by 2.7% (from 20.4 to 19.85) against the background of the decision of the Central Bank to raise the discount rate by 75 b.p. to a record 8.5 % and improved global risk sentiment;
- Brazilian real appreciated by 1.7% (from 5.17 to 5.08) against the background of a decline in the US dollar index DXY;
- Indonesian rupiah has strengthened by 1.5% (from 14894 to 14668) against the background of growing exports of palm oil, a trade surplus and the prospect of raising interest rates by the Central Bank;
- Russian ruble slightly weakened from 60.58 to 60.61;
- Turkish lira weakened by 0.2 % (from 17.92 to 17.95) against the background of a record level of annual inflation (79.6 % in July);
- Indian rupee weakened by 0.5 % (from 79.24 to 79.65) amid growing demand for foreign currency in the country and high crude oil



Note: The chart and the table are based on the official market rates of the NBK. NBK rates may differ from KASE rates.

18.08

MONEY MARKET

FX MARKET



| Global indi | ices | | | | | | Commoditi | os market | | | Διιαιιε | 12 2022 | |
|-------------|--|----------------------|------------|-------------|-------------|-----------|-------------|--------------------|----------|--------|-------------------------|---------|--|
| N | lame | Value – | • | Tre | end % | Futures | Commoditi | Commodities market | | Tro | August 12, 2022 Trend % | | |
| | | value | 7D | 1M | 1Y | 7D | Nam | Name | | | | 4\/ | |
| S&P | | 4 280,15 | 3,3 | 12,6 | -4,1 | 3,2 | 011/5 | | 00.45 | 7D | 1M | 1Y | |
| | Jones | 33 761,05 | 2,9 | 9,7 | -4,9 | 2,9 | Oil (Brent) | | 98,15 | 3,4 | -1,4 | 37,6 | |
| RTS | | 1 116,32 | 4,1 | -0,4 | -33,0 | 6,1 | Oil (WTI) | | 92,09 | 3,5 | -4,4 | 33,3 | |
| MIC | | 2 285,53 | 0,0 | 0,0 | 0,0 | 6,1 | Natural gas | | 8,77 | 8,7 | 31,1 | 122,9 | |
| | g Seng | 20 175,62 | -0,1 | -3,0 | | 0,0 | Copper | | 366,85 | 3,3 | 10,3 | -15,9 | |
| | CSI 300 | 4 191,15 | 0,8 | -3,0 | | 1,2 | Iron | | 789,50 | 0,1 | -7,4 | -28,6 | |
| *** | Stoxx 50 | 3 776,81 | 1,4 | | -10,6 | 1,6 | Gold | | 1 802,40 | 1,5 | 3,7 | 2,8 | |
| | EuroFirst | 4 504,50 | 0,6 | 6,7 | -2,6 | 0,8 | Silver | | 20,70 | 4,3 | 8,2 | -10,5 | |
| KAS | E 100 | 7 500,89 3 022,27 | 0,8 1,6 | 4,8 13,3 | 4,3 -2,0 | 1,2 | Wheat | | 806,00 | 3,9 | 1,0 | 7,0 | |
| | c calendar | , | , | , | , | | | Currency | Fore | cast | Prev | vious | |
| 15.08 | GDP (q/q) (| <u>Q2)</u> | | | | | | JPY | 0.6 % | | 0.0 % | | |
| 15.08 | <u>Industrial or</u> | utput volur | ne (Y | oY) (2 | <u>(Q)</u> | | | CNY | 4.6 % | | 3.9 % | | |
| 15.08 | Base lendin | g rate of th | e NBI | <u><</u> | | | | CNY | 2.75 % | % | 3.70 % | | |
| 16.08 | Number of initial claims for unemployment benefits | | | | | <u>:S</u> | GBP | | | -20.0K | | | |
| 17.08 | Consumer Price Index (CPI) (YoY) (July) | | | | | | GBP | -0.1 % | 6 | 1.0 % | | | |
| 17.08 | Crude oil re | <u>serves</u> | | | | | | USD | | | 5.458N | 1 | |

Note: the calendar contains the most significant economic events of the current week according to KASE analysts opinion

Consumer Price Index (CPI) (YoY) (July)

28 319,2

Baa3/positive

BBB/stable

5

| Kazakhstan statistics | Value | As of | Previous month |
|---|----------|----------|----------------|
| Annual inflation | 15,0% | 01.08.22 | 14,5% |
| Gross international reserves of NBK, USD bn | 32,0 | 01.07.22 | 32,8 |
| Reserve money, KZT bn | 10 688,8 | 01.07.22 | 9 875,0 |
| | | | |

EUR

8.9 %

01.07.22

11.08.21

17.06.22

| Kazakhstan credit ratings | Rating | Date | Previous |
|---------------------------|-----------------|----------|-------------|
| S&P Global | BBB-/A-3 stable | 05.03.22 | BBB-/stable |

30 423,2

Baa2/stable

BBB/stable

FitchRatings August 08-12, 2022

Money supply, KZT bn

Moody's



5.458M 8.9 %

B - billions M - millions K - thousands



CONTACT INFORMATION











Address: Republic of Kazakhstan, 050040, Almaty, Baizakov St., 280, Business Center "Almaty Towers"

Tel.: +7 (727) 237 53 00



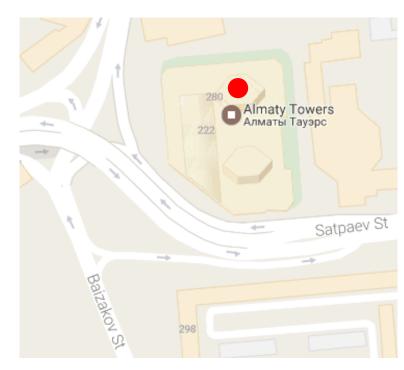
Corporate website



Contact us



Corporate Events Calendar of KASE listed Companies



The information contained therein was gathered by the employees of Kazakhstan Stock Exchange JSC (KASE). KASE does not guarantee the completeness and accuracy of the information contained in this report, as well as its reliability. Neither KASE, nor any of the employees are liable for any direct or indirect loss (damage) arising from the use of this report or information / analysis presented therein. KASE does not assume any responsibility to update this report on a regular basis or notify of all changes that have occurred.

KASE draws investors' attention to the following factors:

- return on investment in financial instruments depends on a variety of market and non-market factors. In particular, the actual income of an
 investor may change depending on the fluctuations in interest rates, changes in taxation, FX movements, changes in quotations of securities,
 market indexes, changes in production and financial performance of companies, and other factors.
- 2. previous results do not necessarily affect the future results with the future estimations based on the assumptions that may not materialize. The value of any investment or income may go down and up, as a result the investors might not receive the entire invested amount back. For the investments in non-universally recognized markets, the investors may experience various difficulties, including selling them or obtaining the reliable information about their value or the risks involved.
- report does not take into account the individual financial characteristics and aims of those receiving it.

KASE recommends that the investors independently evaluate the feasibility of certain investments and strategies and encourages the investors to use the services of financial consultants.

KASE reserves all rights for the report. This analytical material can be copied and/or distributed in full or in part upon written permission of KASE.