

KASE NEWS

- ▲ KASE held an online press briefing dedicated to the results of the exchange market's operations in October 2021.
- Bonds XS2404974508 (EBRDe14) of the EBRD, XS1405782159 (QA_01_2606) of the Ministry of Finance of the State of Qatar, XS1694217495 (SA_01_2803) of the Ministry of Finance of the Kingdom of Saudi Arabia, KZ2P00008188 (PIFRb2) of PartnerInterFreight LLP were included in KASE official list.
- ▲ Shares of foreign issuers were included in the "KASE Global" sector.
- ▲ Trades in bonds <u>KZ2D00008141</u> (EABRb23) of EDB, <u>KZ2P00007925</u> (MFMOb1) and KZ2P00007933 (MFMOb2) of MFO "Mogo Kazakhstan" LLP, <u>KZX000000690</u> (AOILe1) of 5A OIL, <u>US912810SY55</u> (US_08_4105) of US Department of Treasury, <u>KZ2P00007818</u> (MFSCb1) and <u>KZ2P00007826</u> (MFSCb2) of MFO "Swiss Capital" LLP opened on KASE.

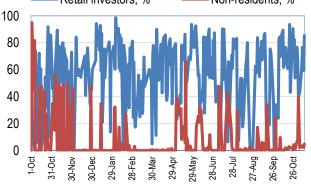
ISSUER NEWS AND ANNOUNCEMENTS

- ▲ The Ministry of Finance of Kazakhstan raised 90.5 billion tenge on KASE by placing MEUKAM-096 of issue 12 (<u>KZKD00001160</u>, MUM096_0012), MEOKAM-060 of issue 52 (<u>KZK200000679</u>, MOM060_0052), MEUKAM-132 of the seventh issue (<u>KZKD00001152</u>, MUM132_0007) and MEUKAM-180 of the 15th issue (<u>KZKD00001186</u>, MUM180_0015).
- ▲ EBRD raised 12.5 billion tenge on KASE through subscription by placing international bonds XS2404974508 (EBRDe14).
- ▲ Bank CenterCredit JSC raised KZT5.1 bn on KASE by placing bonds KZ2C00007714 (CCBNb33).
- ▲ Eurasian Development Bank raised 4.9 billion tenge on KASE by placing bonds KZ2D00008141 (EABRb23).
- MFO "OnlineKazFinance" LLP raised KZT1.6 bn on KASE by placing bonds KZ2P00008162 (MFOKb2).
- ▲ MFO "Swiss Capital" LLP <u>raised</u> \$120.8 th. on KASE by placing bonds KZ2P00007826 (MFSCb2).
- ▲ RG Brands JSC <u>redeemed</u> 119,801 of its common shares KZ1C00000496 (RGBR) on KASE for the amount of 2.4 billion tenge.
- ▲ Kazakhstan Sustainability Fund JSC <u>raised</u> 10.0 billion tenge on KASE by placing bonds KZ2C00008035 (KFUSb32).
- ▲ Industrial Development Fund JSC raised KZT50.0 bn on KASE by placing bonds KZ2C00008217 (IDFRb4).
- ANNOUNCEMENT: On November 22, a conference of Halyk Savings Bank of Kazakhstan JSC will be <u>held</u> to announce financial results for nine months and the third quarter of 2021.
- ▲ Freedom Holding Corp. reported financial results for the second quarter of fiscal year 2022.
- ▲ RG Brands JSC paid dividends on common shares KZ1C00000496 (RGBR) for 2020.
- ▲ NOSTRUM OIL & GAS PLC announced the extension of the forbearance agreement on refraining from exercising the right.
- ▲ Tethys Petroleum Limited provided an update on its activities.
- ▲ Kcell JSC and First Heartland Jusan Bank JSC signed an agreement on opening a credit line.
- Kcell JSC announced the full repayment of loans in Halyk Savings Bank of Kazakhstan JSC and Subsidiary Bank Alfa-Bank JSC.

12.11.2021 Trends (%) 6,1 Δ7D **Δ1M** First class of liquidity **Price** 10 570.0 Ford Motor Company 26.6 51.2 685.0 14,2 14,2 Rostelecom 21 801,0 12,4 14,7 Pfizer 2 690.0 6,3 2,5 Gazprom 20 300.0 23.4 6.1 NAC Kazatomprom 2 383,0 4,3 5,7 Sberbank 63 490.0 3,9 30,9 Kaspi.kz 26 450.0 2,5 9,4 Kazakhtelecom (pref.) 347,0 2,1 12,5 Bank CenterCredit 202,0 4,3 Halyk Savings Bank of Kazakhstan 1,3 65 500,0 0,9 3,2 Apple Inc. KazTransOil 1 100,0 0,6 0,6 9,5 20 601.0 0,2 Bank of America Aeroflot 412,8 0.1 -0.81 095.0 -0.0-1.4AltvnGold 3,6 316,0 -0,1Bank CenterCredit (pref.) **KEGOC** 1878.0 -0.2-0.736 050.0 -0,6 -1,2Kazakhtelecom Kcell 1678,2 -1,327,6 Novolipetsk Steel 1 589,0 -2.20,6 Freedom Holding Corp. 29 693.7 -2,310.2 VTB Bank 0,3 -3,1-3,1Intel Corporation 23 800.0 -4.4-0,8

Note: Index stocks are highlighted in green





Last week, the local stock market came close to reaching a new significant level - by the results of Friday's trades, KASE Index settled near 3,800 points, and the growth since the beginning of the year amounted to almost 40%.

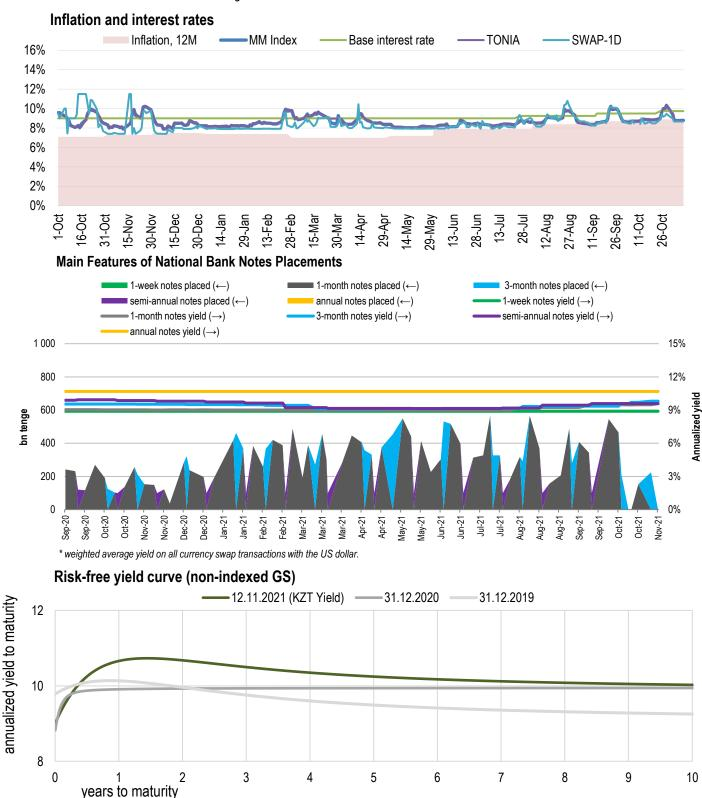
The main beneficiary of last week's growth were shares of Kazatomprom, which added 5.3% in price. The trigger for their growth, in addition to the ongoing rally in the uranium market, was the launch in Ust-Kamenogorsk of a joint production of fuel assemblies for nuclear power plants with a Chinese partner. A good weekly gain in the share price looks even more solid in the long-term horizon – since the beginning of the year, Kazatomprom's securities have added 182% in price. Not every international company brings such profit to investors, and Kazatomprom, moreover, operates in an information field that is understandable to local investors.

Since the beginning of the year, common shares of Halyk Bank and Bank CenterCredit have added more than 60% each, and Kaspi.kz shares, which have resumed trading on KASE since July 15, have grown by 50%. All three banks renewed all-time highs last week. Kaspi.kz and BCC have already reported strong quarterly data, Halyk Bank's conference to announce financial results is scheduled for November 22.

By the way, last week Bank CenterCredit raised KZT5.1 bn on KASE at 11.5% per annum with a maturity of 7 years. Also in the debt market of corporate bonds last week 1.6 billion tenge were raised by the Microfinance organization "OnlineKazFinance" at 18% per annum with a maturity of 3 years, 50 billion tenge of discount bonds were raised by the Industrial Development Fund and 10 billion for one year were raised by Kazakhstan Sustainability Fund with a coupon rate of 9.5%.

Meanwhile, international stock exchanges last week developed in conditions of a rather specific wave of volatility. On the one hand, the world continues to be overwhelmed by the most powerful surge in inflation in decades. On the other hand, the incoming economic data for the most part point to economic recovery, albeit at a much slower pace than inflation. And the reaction of most central banks to halting asset purchases and raising interest rates remains very moderate. Optimism continued to be brought to the markets by the ending season of quarterly reports, more than 80% of which turned out to be higher than the consensus forecasts of investors. In aggregate, at the end of the week, the economic situation in the world was rather ambiguous: stock markets continued to trade at their maximum levels, although the volatility index, as well as the price of the main defensive assets – the US dollar and gold – rose significantly.

The yield on one-day REPO transactions with government securities (GS) for (TONIA) from November 8 to 12 increased from 8.79% to 9.25% per annum, fixing below the average value of the base rate corridor. The rate of borrowing the tenge secured by US dollars for a period of one day (SWAP-1D (USD)) also increased from 8.67% to 8.15% per annum over the past week. The average trading volume in one-day money market instruments amounted to 476 billion tenge.



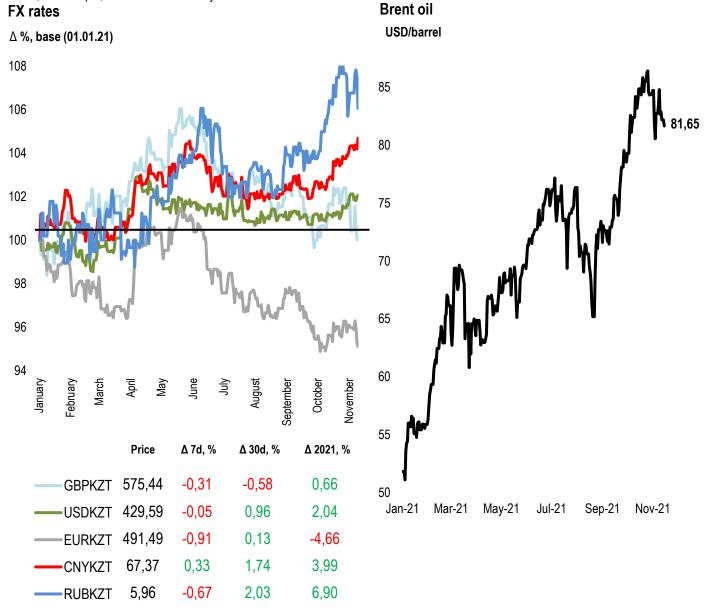
MARKETS

As a result of the week, the exchange rate of the US dollar against the tenge increased by 0.82 tenge (+ 0.19%) to 429.62 tenge. The total trading volume for the week amounted to \$688.03 million (+ 19.0% over the same period last week). The total number of transactions for the purchase and sale of the US dollar amounted to 2,074 (+223 versus the previous week). The maximum price was 429.62 tenge per US dollar, the minimum was 428.53 tenge

Last trading week, the national currency weakened significantly under the influence of such factors as the strengthening of the dollar against the basket of currencies of developed countries and the decline in oil prices.

The benchmark Brent crude started its decline from Tuesday from 84.78 points to 82.17 points on Friday. US President Joe Biden has expressed his intention to cut energy costs amid a significant rise in the consumer price index to 6.2% - the highest since 1990. Investors anticipate the likelihood that the US will unseal its strategic reserves to stabilize oil prices. According to Bloomberg, 3.1 million barrels have already been withdrawn from the reserve.

Meanwhile, the dollar jumped higher after reporting record US inflation in 31 years. The DXY index during the week was in the range of 93.96 - 95.18 points, breaking through the psychological mark of 95 points. The growth of the dollar caused the currencies of developing countries to fall, for example, the ruble weakened by 2.3% over the week.



Note: The chart and the table are based on the official market rates of the NBK. NBK rates may differ from KASE rates.

Global indices	·					Commodities mark	et	N	lovemb	er 12, 2021
Name	Value		Tre	nd %	Futures	Nama	Price	Trend %		
S&P 500	4 682,85	-0,3	7,3	32,4	-0,3	Name	FIICE	7D	1M	1Y
Dow Jones	36 100,31	-0,6	5,0	24,1	-0,6	Oil (Brent)	82,17	-0,7	-1,2	88,8
RTS	1 784,28	-3,5	-3,8	44,1	-3,0	Oil (WTI)	80,79	-0,6	0,4	96,5
MICEX	2 285,53	0,0	0,0	0,0	-3,0	Natural gas	4,79	-13,1	-14,3	61,0
Amg Seng	25 327,97	1,8	1,5	-3,2	1,8	Copper	444,95	2,5	-1,5	41,5
SS CSI 300	4 888,38	1,0	-1,0	-0,4	0,7	Iron	633,00	7,9	-11,7	-24,5
Euro Stoxx 50	4 370,33	0,2	7,0	27,5	0,4	Gold	1 864,90	2,6	4,0	-0,6
FTSEuroFirst	4 770,00	0,4	5,0	25,4	0,3	Silver	25,35	4,9	9,4	4,3
₱ FTSE 100	7 347,91	0,6	2,9	15,9	0,7	Wheat	817,00	6,6	13,7	38,9
KASE	3 790,08	1,2	6,1	50,4						
Economic calendar						Currency	Forec	ast	Pr	evious

Economic calendar		Currency	Forecast	Previous
15.11	GDP (qtr./qtr.) (3 qtr.)	JPY	-0.2%	0.4%
15.11	Industrial output (y/y) (Oct)	CHY	3.0%	3.1%
16.11	Retails sales (m/m) (Oct)	USD	1.1%	0.7%
17.11	Consumer price index (CPI) (y/y) (Oct)	EUR	4.1%	4.1%
17.11	Crude oil reserves	USD		1.0 M
18.11	Number of initial applications for unemployment benefits	USD	260K	267K

Note: the ca	B – billions M – millions K – thousands			
18.11	Number of initial applications for unemployment benefits	USD	260K	267K
17.11	Crude oil reserves	USD		1.0 M
17.11	Consumer price index (CPI) (y/y) (Oct)	EUR	4.1%	4.1%
16.11	Retails sales (m/m) (Oct)	USD	1.1%	0.7%
15.11	Industrial output (y/y) (Oct)	CHY	3.0%	3.1%
15.11	GDP (qtr./qtr.) (3 qtr.)	JPY	-0.2%	0.4%

Value

8.9%

35,5

10 689,7

28 850,3

BBB-/A-3- stable

Baa2 stable

BBB stable

Rating

As of

01.11.21

01.10.21

01.10.21

01.10.21

Date

09/08/21

08/11/21

08/13/21

Beginning 2021

5,6%

35,6

8 652,5

20 875,8

Previous

BBB- stable

Baa3 positive

BBB stable

5

Economic	c calendar	Currency	Forecast	Previous
15.11	GDP (qtr./qtr.) (3 qtr.)	JPY	-0.2%	0.4%
15.11	Industrial output (y/y) (Oct)	CHY	3.0%	3.1%
16.11	Retails sales (m/m) (Oct)	USD	1.1%	0.7%
17.11	Consumer price index (CPI) (y/y) (Oct)	EUR	4.1%	4.1%
17.11	Crude oil reserves	USD		1.0 M
18.11	Number of initial applications for unemployment benefits	USD	260K	267K
Note: the ca	ysts opinion	B – billions M – millions K – thousands		

(K	ASE 3 790,08 1,2 6,1 50,4			
Econom	ic calendar	Currency	Forecast	Previous
15.11	GDP (qtr./qtr.) (3 qtr.)	JPY	-0.2%	0.4%
15.11	Industrial output (y/y) (Oct)	CHY	3.0%	3.1%
16.11	Retails sales (m/m) (Oct)	USD	1.1%	0.7%
17.11	Consumer price index (CPI) (y/y) (Oct)	EUR	4.1%	4.1%
17.11	Crude oil reserves	USD		1.0 M

MARKETS

Kazakhstan statistics

Reserve money, KZT bn

Money supply, KZT bn

S&P Global

Moody's

FitchRatings

Kazakhstan credit ratings

Gross international reserves of NBK, USD bn

Annual inflation

CONTACT INFORMATION











Address: Republic of Kazakhstan, 050040, Almaty, Baizakov St., 280, Business Center "Almaty Towers"

Tel.: +7 (727) 237 53 00



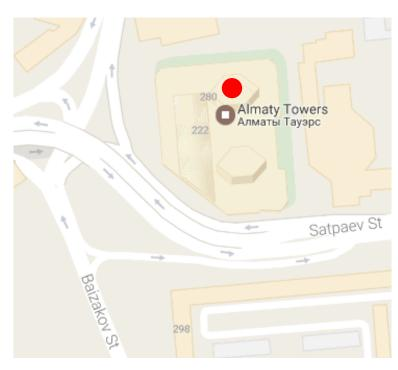
Corporate website



Contact us



Corporate Events Calendar of KASE listed Companies



The information contained therein was gathered by the employees of Kazakhstan Stock Exchange JSC (KASE). KASE does not guarantee the completeness and accuracy of the information contained in this report, as well as its reliability. Neither KASE, nor any of the employees are liable for any direct or indirect loss (damage) arising from the use of this report or information / analysis presented therein. KASE does not assume any responsibility to update this report on a regular basis or notify of all changes that have occurred.

KASE draws investors' attention to the following factors:

- return on investment in financial instruments depends on a variety of market and non-market factors. In particular, the actual income of an
 investor may change depending on the fluctuations in interest rates, changes in taxation, FX movements, changes in quotations of securities,
 market indexes, changes in production and financial performance of companies, and other factors;
- 2. previous results do not necessarily affect the future results with the future estimations based on the assumptions that may not materialize. The value of any investment or income may go down and up, as a result the investors might not receive the entire invested amount back. For the investments in non-universally recognized markets, the investors may experience various difficulties, including selling them or obtaining the reliable information about their value or the risks involved;
- 3. report does not take into account the individual financial characteristics and aims of those receiving it.

KASE recommends that the investors independently evaluate the feasibility of certain investments and strategies and encourages the investors to use the services of financial consultants.

KASE reserves all rights for the report. This analytical material can be copied and/or distributed in full or in part upon written permission of KASE