KASE WEEKLY March 01–05,

March 01–(2021

KASE NEWS

- ▲ Bonds of three titles were included in the representative list of indices of the KASE_BM* series.
- Securities of AsiaCredit Bank JSC, bonds <u>KZMJ00000495</u> (SKK024_049) of the akimdik of North Kazakhstan region, bonds <u>KZMJ00000453</u> (ABK024_045) of the akimdik of Aktobe region and international bonds <u>XS0867478124</u>, XS0867573890 (BTASe16) of Halyk Savings Bank of Kazakhstan were removed from KASE official list.
- Bonds <u>KZMF00000705</u> (TKK141_070) of the akimdik of Turkestan region, international bonds <u>RU000A102BF7</u> (PRKRe1) of National company Food contract corporation JSC, international <u>bonds</u> RU000A102CL3 (RU_20_3211) and RU000A102_CK11 (RU_21) of the Ministry of finance of the Republic of Kazakhstan were included in KASE official list.
- ▲ Trades in international bonds <u>XS2294363416</u> (ASDBe6) of Asian Development Bank and GDR <u>US48581R2058</u> (KSPId) were opened on KASE, the underlying assets of which are common shares KZ1C00001536 (KSPI) of Kaspi.kz JSC.
- Bonds XS2294363416 (ASDBe6) of Asian Development Bank are included in the List T+ and the Collateral List T+, to the <u>basket</u> of GS without the CCP, to the <u>basket</u> of GS with the CCP and to the basket of the NBRK with the CCP.

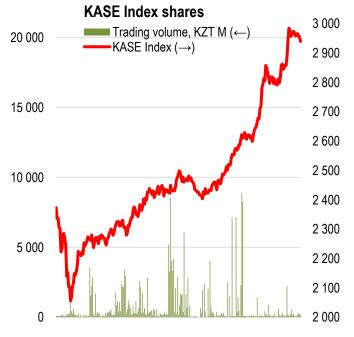
ISSUER NEWS AND ANNOUNCEMENTS

- ▲ The Ministry of Finance of Kazakhstan raised KZT22.2 bn on KASE by placing MEUKAM-156 of the seventh issue (<u>KZKD00001103</u>, MUM156_0007), MEUKAM-084 of issue 17 (<u>KZKD00000881</u>, MUM084_0017).
- Akimdik of Turkestan region raised KZT20.2 bn on KASE by issuing bonds KZMF00000705 (TKK141_070).
- ▲ Kazakhstan Sustainability Fund JSC raised KZT33.4 bn on KASE by issuing bonds KZ2C00007326 (KFUSb10) and KZ2C00007334 (KFUSb11).
- On March 16 National Atomic Company "Kazatomprom" JSC will hold a conference call on "Review of operating and financial results for 2020".
- ▲ Halyk Savings Bank of Kazakhstan JSC <u>announced</u> full early redemption of international bonds XS0867478124, XS0867573890 (BTASe16).
- ▲ Kaspi.kz JSC <u>announced</u> its financial results for 2020 in English.
- ▲ Insurance Company "Halyk" <u>announced</u> the affirmation by the agency A.M. Best of the ratings of the company.
- NMH Baiterek and NMH KazAgro JSC signed a merger agreement.
- SB Alfa-Bank JSC announced the affirmation of the bank's ratings by Fitch Ratings, the outlook is "Stable".
- ▲ SB "Home Credit and Finance Bank" JSC <u>announced</u> the affirmation of the bank's ratings by Fitch Ratings, the outlook is "Stable".

GLOBAL MARKETS

05.03.2021		Trends (%)			
KASE Index	2 939,33	-0,6	5,1		
First class of liquidity	Price	∆ 7d	Δ1m		
Sberbank Russia	1 574,0	3,8	5,0		
NAC Kazatomprom	9 598,0	3,3	22,6		
Bank of America Corporation	15 321,5	2,5	18,4		
Bank CenterCredit	218,0	1,9	3,3		
Gazprom	1 269,7	1,6	5,0		
Aeroflot	431,0	1,4	7,1		
KazTransOil	1 025,0	0,1	3,3		
Kazakhtelecom, preferred shares	12 900,0	0,0	0,8		
VTB Bank	0,2	0,0	0,0		
KEGOC	1 675,9	-0,2	-0,8		
Kazakhtelecom	26 901,0	-0,4	2,3		
Halyk Savings Bank of Kazakhstan	134,2	-2,8	0,0		
Kcell	2 385,0	-2,9	-10,7		
KAZ Minerals	4 660,2	-2,9	11,5		
Freedom Holding Corp.	21 400,0	-6,1	-2,3		

Note: Index stocks are highlighted in green



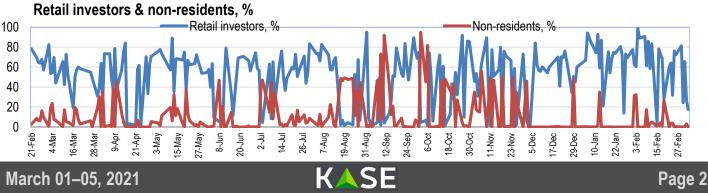
KASE index fell by 0.6 % to 2,939.33 points. The largest number of deals among index shares was made with ordinary shares of Halyk Bank - 1,099 deals (35.1% of the total share). The largest trading volume also fell on securities of Halyk Bank - KZT248.8 mln (26.3% of the total share).

The leaders of growth based on results of the week were shares of Kazatomprom, which went up in price by 3.3%. The shares of the nuclear company are likely to play out positive, caused by the news about the planned purchase of a new batch of uranium from Kazatomprom by the British investment fund Yellow Cake, which specializes in the purchase and storage of uranium oxide concentrate (an intermediate product of natural uranium processing), which raised \$140 million by issuing 43 million new shares on the market. Yellow Cake said that the bulk of the funds raised would be used to purchase at least 3.5 million pounds of uranium oxide from the company's long-term partner, Kazatomprom. The company considers spot prices of uranium to be fundamentally underestimated, and therefore, the company is confident, the purchase of additional volumes from Kazatomprom in the current market environment is a strategically profitable deal.

Meanwhile, NYMEX uranium futures are falling to \$28.6 a pound, their lowest level since early April 2020, amid concerns about oversupply in the market.

The second best result was shown by shares of Bank CenterCredit, which rose by 1.9 % in price, to KZT218.00 per share. We remind you that on February 23 it became known that the Board of Directors of Bank CenterCredit JSC made a decision to issue 12.5 mln common CCBN shares at a price of KZT300 per share, taking into account the shareholders' right to preemptive purchase of shares.

The main outsiders of the week were ordinary shares of KAZ Minerals and Kcell, which lost 2.9 % in price ahead of the planned delisting. Meanwhile, Kcell JSC published an auditor report on the consolidated financial statements for 2020, according to which the company's net profit increased by 75% for the reporting period compared with 2019.

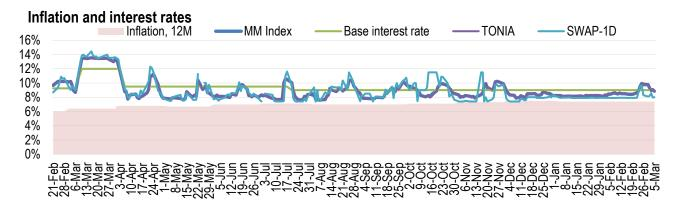


EQUITIES MARKET

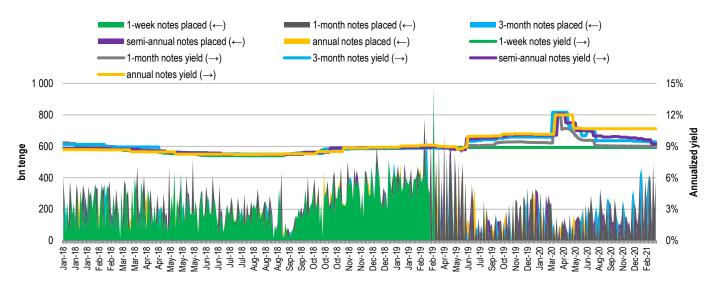
MONEY MARKET

GLOBAL MARKETS

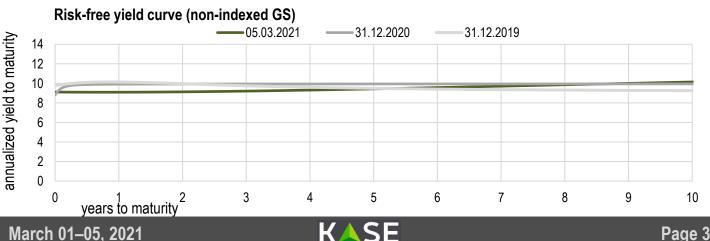
The yield on one-day repo transactions with government securities decreased by 108 b.p. to the level of 8.86% per annum. The rate of borrowing the tenge secured by US dollars decreased by 26 b.p. and made up 8.02% per annum. The total volume of borrowing the tenge liquidity for one day amounted to KZT2.1 trln (-9.5 % on the same indicator of the previous week) over the week.



Main Features of National Bank Notes Placements



* weighted average yield on all currency swap transactions with the US dollar.

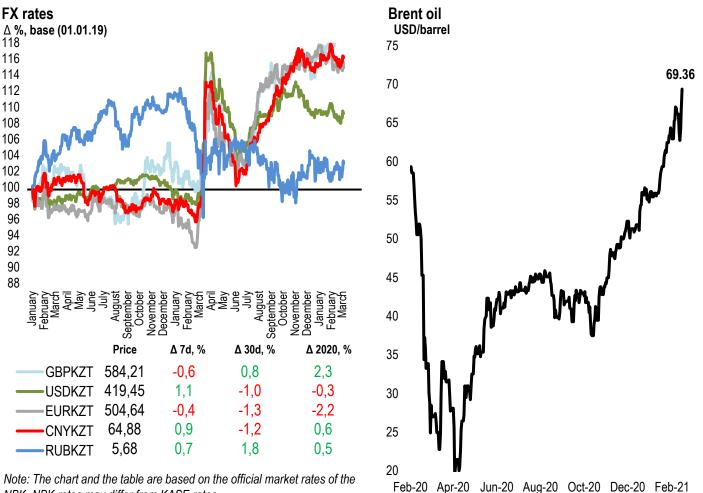


The exchange rate of the US dollar against the tenge increased by KZT2.64 (0.6%) to KZT419.66. The total trading volume amounted to \$724.5 mln (+7.6% on the same indicator of the previous week). The total number of deals for purchase and sale of the US dollar amounted to 2,178 (+218 on the same indicator of the previous week). The maximum price was KZT421.10 per US dollar, the minimum was KZT417.50.

Despite the rise in oil prices and the strengthening of the Russian ruble, the tenge is losing ground against the US dollar at the end of the reporting week. On Friday, Brent crude oil futures rose above \$68 per barrel, reaching the highest level since January 2020, amid the decision of the OPEC+ ministers, unexpectedly for the market, not to increase oil production in April by 500 thousand barrels per day. In addition, Saudi Arabia said it would keep the voluntary production cut by an additional 1 million barrels per day for another month. Russia and Kazakhstan again received an exception to the rule and may increase production from April. Meanwhile, Goldman Sachs raised its Brent price forecast by \$5 to \$75 a barrel in the second quarter and to \$80 a barrel in the third quarter of this year. In addition, the oil market is also supported by hopes that a new stimulus package will soon be adopted in the United States. Last weekend, the US House of Representatives approved a \$1.9 trillion package of measures. Now the bill will be sent to the Senate. At the same time, record increases in US crude oil inventories have heightened fears of oversupply in the market. Data from the US Department of Energy, published on Wednesday, showed a record increase in oil reserves in the country last week – by 21.56 million barrels.

The price of May Brent oil futures on the London ICE Futures exchange on Friday closed at \$69.36 per barrel (+4.9%). The exchange rate of the US dollar against the Russian ruble on the Moscow Exchange amounted to 74.2287 rubles (-0.5%).

The value of the Russian ruble increased by KZT0.0414 (0.7%) to KZT5.6453. The Chinese yuan rose in price by KZT0.4479 (0.7%) to KZT64.7517. The euro lost KZT3.40 in price (0.7%) to KZT501.30.



NBK. NBK rates may differ from KASE rates.



	equ Mar	ities Ket	мс	NEY	MAF	RKET	FX	MARKET	GLO	BAL	MAR	KETS 👆	
Global indices					Commodities marke	et		8.2021					
Name		Value —		Trend %		Futures	Name	Price	-	end %			
	-			7d	1m	1y	7d			7d	1m	1y	
	S&P		3 841,94	0,8	0,3	27,1		Oil (Brent)	69,36	4,9	18,6	38,7	
	RTS	Jones	31 496,30 1 447,46	1,8 2,5	2,5 4,4	20,6 9,3		Oil (WTI) Natural gas	66,09 2,70	7,5 -2,5	18,7 -3,2	44,0 52,4	
	MICE	Ξ¥	2 285,53	2,5 0,0	4,4 0,0	9,5 0,0		Copper	408,70	-2,5	-3,2 14,6	52,4 58,3	
		J Seng	29 098,29	0,0 0,4	-0,7	0,0 8,7		Iron	1 272,00	1,6	9,7	86,5	
		CSI 300	5 262,80	-1,4	-4,1	25,1		Gold	1 700,64	-1,9	-7,3	2,0	
		Stoxx 50	3 669,54	0,9	1,7	9,1		Silver	25,26	-4,3	-6,1	45,6	
·		EuroFirst	4 105,00	1,7	2,9	3,7		Wheat	654,00	-0,2	0,9	24,7	
#	FTSI	E 100	6 630,52	2,3	1,9	-1,1	1,8		,		,	,	
	KAS	E	2 939,33	-0,6	5,1	29,7							
Economic calendar				Currency	Forecast		Previous						
03/09 EIA's short-term energy market outlook						USD							
03/	10	Crude oil reserves					USD	0.81	0.816M		21.563M		
03/	11	Decision on interest rate (Mar)						EUR	0.00	0.00%		0.00%	
03/	11	Number of in	yment	USD	725	725K		754K					
03/	12	GDP (y/y)		GBP	-7.8	-7.8%		-8.6%					
03/	12	Volume of production in manufacturing industry (m/m) GBP (Jan)							-0.8%			0.3%	
Note: the calendar contains the most significant economic events of the current week according to KASE analysts opinion M – millions K – thousands													
Kazakhstan statistics						Value	As	of	Begiı	nning 2020			
Annual inflation						7.4%	03/01	03/01/21		5,6%			
Gross international reserves of NBK, USD bn						34,674	02/01	/21		35,638			
Reserve money, KZT bn							9,173.8	01/01	/21		8,652.5		

Kazakhstan credit ratings Rating Date BBB-/A-3-03/06/21 BBB- stable S&P Global stable Baa3 positive Baa3 positive 02/17/21

Moody's **Fitch**Ratings

March 01-05, 2021



25,392

BBB stable

01/01/21


02/20/21

BBB stable

20,875.8

Previous

CONTACT INFORMATION



The information contained therein was gathered by the employees of Kazakhstan Stock Exchange JSC (KASE). KASE does not guarantee the completeness and accuracy of the information contained in this report, as well as its reliability. Neither KASE, nor any of the employees are liable for any direct or indirect loss (damage) arising from the use of this report or information / analysis presented therein. KASE does not assume any responsibility to update this report on a regular basis or notify of all changes that have occurred.

KASE draws investors' attention to the following factors:

- 1. return on investment in financial instruments depends on a variety of market and non-market factors. In particular, the actual income of an investor may change depending on the fluctuations in interest rates, changes in taxation, FX movements, changes in quotations of securities, market indexes, changes in production and financial performance of companies, and other factors;
- previous results do not necessarily affect the future results with the future estimations based on the assumptions that may not materialize. The value of any investment or income may go down and up, as a result the investors might not receive the entire invested amount back. For the investments in non-universally recognized markets, the investors may experience various difficulties, including selling them or obtaining the reliable information about their value or the risks involved;
- 3. report does not take into account the individual financial characteristics and aims of those receiving it.

KASE recommends that the investors independently evaluate the feasibility of certain investments and strategies and encourages the investors to use the services of financial consultants.

KASE reserves all rights for the report. This analytical material can be copied and/or distributed in full or in part upon written permission of KASE