# KASE WEEKLY

November 30 – December 2020

### **KASE NEWS**

- ▲ The trading and clearing system ASTS+ of the currency market was commissioned on KASE.
- ▲ KASE has formed lists of securities of the first, second and third classes of liquidity for December 2020.
- ▲ KASE has stopped calculating indicators of the interbank deposits market KazPrime, KIBOR and KIBID.
- ▲ The representative list of KASE\_BM\* series indices includes bonds of five names.
- ▲ Halyk Savings Bank of Kazakhstan JSC was assigned the status of a market-maker on KASE for USDKZT\_TOM.
- Centras Securities JSC <u>refused</u> from the status of a market-maker on KASE for bonds KZ2C00002426 (CAEPb1) of Central Asian Electric Power Corporation JSC.
- ▲ Trades in bonds <u>KZ2C00007136</u> (KFUSb7) of Kazakhstan Sustainability Fund JSC and international bonds <u>US9127964V80</u> (US\_05\_2110) of the US Department of Treasury were opened on KASE.
- International bonds US9127964V80 (US\_05\_2110) of the US Department of Treasury <u>are included</u> in the List T+ and the Collateral List T+.
- KASE's Management Board <u>has agreed</u> to include the proposed international bonds XS2264979431 of the European Bank for Reconstruction and Development in the sector "Securities of International Financial Institutions".
- Bonds KZ2C00007102 (BRKZb21) of Development Bank of Kazakhstan JSC <u>underwent</u> the listing procedure on KASE by the category "bonds" of the main market.

## **ISSUER NEWS AND ANNOUNCEMENTS**

- Sovereign Wealth Fund "Samruk-Kazyna" JSC <u>raised</u> KZT129.2 bn on KASE by placing bonds KZ2C00007151 (SKKZb25) at 10.90 % per annum.
- ▲ Kazakhstan Sustainability Fund JSC <u>raised</u> KZT11.8 bn on KASE by placing bonds KZ2C00007037 (KFUSb4) with an average weighted yield to maturity of 10.8158 % per annum.
- KazTransOil JSC <u>announced</u> approval of the tariff and tariff budget for the regulated service of pumping oil to the domestic market of the Republic of Kazakhstan.
- Mortgage Organization "Kazakhstan Mortgage Company" JSC <u>announced</u> an affirmation by the agency Moody's Investors Service of the company's ratings, the outlook is "Stable".
- Freedom Finance says S&P Global Ratings <u>has improved</u> its outlook on the company's ratings from "Stable" to "Positive".
- ▲ ATFBank JSC says agency Fitch Ratings affirmed ratings of the bank and its bonds, the outlook is "Stable".
- Development Bank of Kazakhstan JSC raised a line of credit in Russian rubles from Eurasian Development Bank.

#### EQUITIES MARKET

**FX MARKET** 

GLOBAL MARKETS

According to the results of the week, KASE index increased by 0.86% to 2,609.35 points. The largest number of deals among index shares over the week was made with common shares of Halyk Bank – 1,090 deals. The largest trading volume fell on KAZ Minerals' securities – KZT19.2 bn (98.3% of the total volume over the week).

#### KASE Index shares



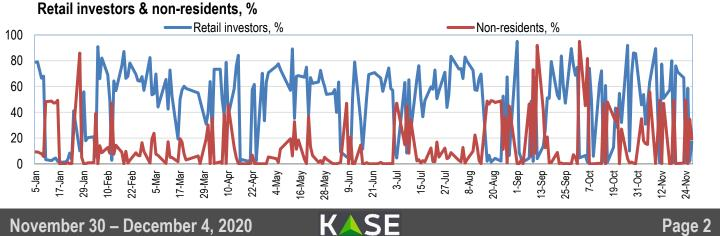
ex	04.12.2020		Tren	ds (%)
er	KASE Index	2 609,35	0,9	4,9
ith	First class of liquidity	Price	Δ7d	Δ1m
est ).2	Freedom Holding Corp.	18 660,0	22,0	56,4
	Sberbank Russia	1 427,9	9,5	19,0
	Aeroflot	425,0	5,4	16,8
	VTB Bank	0,2	5,0	10,5
00	Gazprom	1 050,4	3,0	18,6
	Kazakhtelecom, preferred shares	12 970,0	2,4	4,9
	Halyk Savings Bank of Kazakhstan	125,5	2,0	11,9
	Kazakhtelecom	26 492,0	1,4	4,3
00	KAZ Minerals	3 545,1	1,3	7,4
	Bank CenterCredit	215,9	0,9	1,0
	Kcell	2 740,0	0,4	0,7
)0	KEGOC	1 700,0	0,4	1,4
	KazTransOil	910,0	0,1	13,6
	NAC Kazatomprom	6 258,0	-0,2	2,6
	Bank of America Corporation	11 908,1	-2,2	12,6
)0	Not	. Indax stocks are hi	ablighted	n aroon

Note: Index stocks are highlighted in green

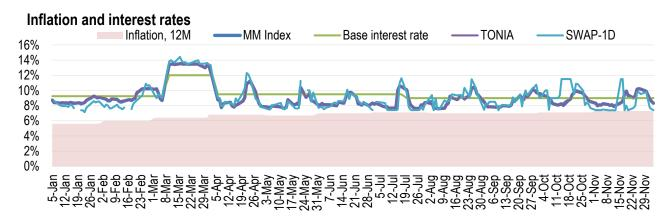
KASE index this week was once again marked by an update of its maximum value of 2020. The basis for the growth of shares from the index basket was the end of the reporting period of companies for the III quarter of 2020 and the rise in prices of risky assets.

Almost all shares of the representative list closed in the "green zone". The only exception were the common shares of Kazatomprom, whose price decreased by mere 0.24% – to KZT6,258.00. At Friday's auctions, stocks of the nuclear company were adjusted downwards from the local resistance level, which is also the highest value for the company's shares. Meanwhile, analysts at VTB Capital raised the target price for Kazatomprom's shares in 12 months to \$24 due to higher-than-expected financials for the third quarter of 2020.

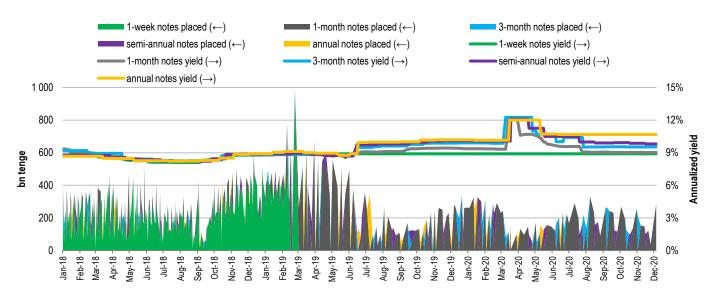
For the second week in a row, stocks of Halyk Bank have been among the growth leaders, going up in price by 2.02% to KZT125.48. Halyk Bank's securities were fixed above local resistance levels against the background of the US dollar's depreciation against the tenge.



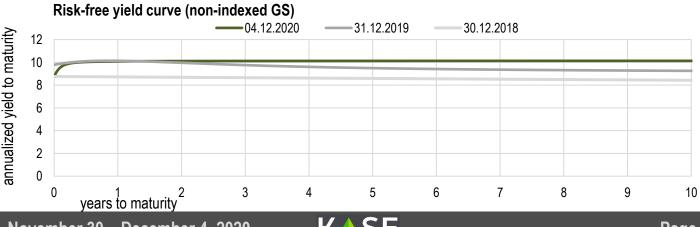
The yield on one-day repo transactions IN government securities decreased by 186 b.p. over the week to the level of 8.39% per annum. The rate of borrowing tenge secured by US dollars decreased by 212 b.p. and amounted to 7.41% per annum. The average volume of tenge liquidity borrowed for one day amounted to KZT332.3 bn (+ 7.3% on the same indicator of the previous week) over the week.



#### Main Features of National Bank Notes Placements



\* weighted average yield on all currency swap transactions with the US dollar.



As a result of the week, the exchange rate of the US dollar rate against the tenge decreased by KZT3.08 (-0.73%) to KZT420.79. The total trading volume over the week amounted to \$442.2 mln (-31.0% on the same indicator last week). The total number of transactions for purchase and sale of the US dollar was 1,414 (-628 on the previous week). The maximum price was KZT425.45 per US dollar, the minimum – KZT420.50.

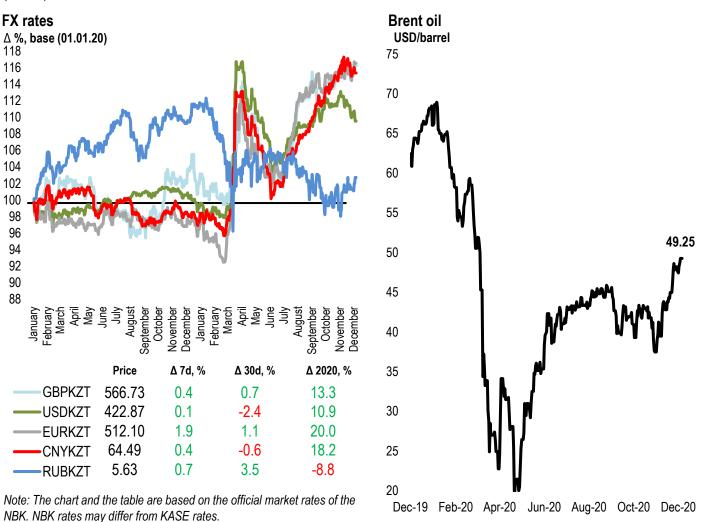
The tenge strengthens its positions against the US dollar amid rising oil prices. On Thursday, an OPEC+ meeting was held, following which the alliance countries decided to increase the oil production starting from January 2021. The OPEC+ countries thought that the oil market was stable, but still fragile, as a result of which the oil production would not increase by 2 million bpd, as originally planned, but only by 0.5 million bd. In addition, Kazakhstan's Ministry of Energy said that countries participating in the OPEC+ agreement have agreed to hold monthly ministerial meetings starting from January 2021 to review the current state of the oil market and to adjust the further level of restrictions.

At the same time, the risks of an increase in supplies from Libya and a potential increase in production in Iran in the event of an improvement in relations with the United States remain, which may put pressure on oil prices.

Meanwhile, the latest data from the US Department of Energy showed a decrease in US oil reserves by 679 thousand barrels over the past week. Meanwhile, the UK is the first country to approve the COVID-19 vaccine from Pfizer and BioNTech. The country's Ministry of Health said the vaccine will become available in the UK from next week.

The price of February futures for Brent oil on the London stock exchange ICE Futures by 15:30 o'clock, Nur-Sultan time, on Friday increased by 1.8% – to \$49.60 per barrel. The exchange rate of the US dollar against the Russian ruble on the Moscow Stock Exchange by this time decreased by 0.2% – to 74.2912 rubles.

The exchange rate of the Russian ruble rose by KZT0.0682 (+1.22%) to KZT5.6584. The Chinese yuan depreciated by KZT 0.0164 (-0.03%) to KZT64.4836.



KASE

November 30 – December 4, 2020

	EQUITIES MARKET	MON	NEY	MAR	KET	FX I	MARKET	GLOE	BAL N	IARK	ETS 👆
Global indices Commodities market				et	04.12.2020						
	Name	Value –			nd %	Futures	Name	Price		end %	
-			7d	1m	1y	7d			7d	1m	1y
	S&P 500	3 699,12	1,7	7,4	18,7	1,7	Oil (Brent)	49,25	2,2	19,5	-22,3
	Dow Jones	30 218,26	1,0	8,5	9,2	1,1	Oil (WTI)	46,26	1,6	18,2	-20,8
	RTS	1 357,39	4,2	22,5	-5,1	4,1	Natural gas	2,58		-15,5	6,1
	MICEX	2 285,53	0,0	0,0	0,0	4,1	Copper	351,40	3,4	13,1	32,7
	Hang Seng	26 835,92	-0,2	7,8	2,4		lron	980,00	· · · · ·	10,5	47,8
	SS CSI 300	5 065,92	1,7	5,2	30,6		Gold	1 838,86		-3,4	24,3
	Euro Stoxx 50	3 539,27	0,3	12,0	-3,0		Silver	24,20	7,3	1,3	42,9
	FTSEuroFirst	3 934,50	0,9	12,4	-8,6		Wheat	566,50	-5,0	-6,5	6,5
*	FTSE 100	6 550,23	2,9	11,3		2,8					
•	KASE	2 609,35	0,9	4,9	13,3						
Economic calendar					Currency	Foreca	ast	Р	revious		
12/	08 Short-term	energy outlo	ok fr	om El	A		USD				
12/	10 Great Britai	n: GDP (m/r	n)				GBP				1.1%
12/	10 Statement of	on the ECB i	mone	etary p	olicy		EUR				
12/	10 EU: decisio	EU: decision on interest rate (Dec)					EUR				0.00%
12/	10 US: base co	onsumer prie	ce ind	dex (C	PI) (n	n/m) (Nov)	USD	0.1%	6		0.2%
12/	10 US: Numb benefits	er of initia	l cla	ims	for u	nemploym	ent USD	725	K		712K
B - billions											


Note: the calendar contains the most significant economic events of the current week according to KASE analysts opinion

M – millions K – thousands

Kazakhstan statistics	Value	As of	Beginning 2019
Annual inflation	7.1%	08/01/20	5.3%
Gross international reserves of NBK, USD bn	31,561	06/01/20	30,927
Reserve money, KZT bn	8,428.3	06/01/20	5,995.7
Money supply, KZT bn	22,438.2	06/01/20	20,813.4
Kazakhstan credit ratings	Rating	Date	Previous
S&P Global	BBB- stable	09/10/18	BBB- stable
Moody's	Baa3 stable	07/26/17	Baa3 stable
<b>Fitch</b> Ratings	BBB stable	09/28/18	BBB stable

November 30 – December 4, 2020

# **CONTACT INFORMATION**



The information contained therein was gathered by the employees of Kazakhstan Stock Exchange JSC (KASE). KASE does not guarantee the completeness and accuracy of the information contained in this report, as well as its reliability. Neither KASE, nor any of the employees are liable for any direct or indirect loss (damage) arising from the use of this report or information / analysis presented therein. KASE does not assume any responsibility to update this report on a regular basis or notify of all changes that have occurred.

KASE draws investors' attention to the following factors:

- return on investment in financial instruments depends on a variety of market and non-market factors. In particular, the actual income of an investor may change depending on the fluctuations in interest rates, changes in taxation, FX movements, changes in quotations of securities, market indexes, changes in production and financial performance of companies, and other factors;
- previous results do not necessarily affect the future results with the future estimations based on the assumptions that may not materialize. The value of any investment or income may go down and up, as a result the investors might not receive the entire invested amount back. For the investments in non-universally recognized markets, the investors may experience various difficulties, including selling them or obtaining the reliable information about their value or the risks involved;
- 3. report does not take into account the individual financial characteristics and aims of those receiving it.

KASE recommends that the investors independently evaluate the feasibility of certain investments and strategies and encourages the investors to use the services of financial consultants.

KASE reserves all rights for the report. This analytical material can be copied and/or distributed in full or in part upon written permission of KASE