KASE WEEKLY

10–14 August, 2020

KASE NEWS

- Adil Mukhamejanov elected Deputy Chairman of KASE Management Board
- ▲ From August 12, current code of akimdik of Nur-Sultan changed from "AS" to "NS" on KASE
- ▲ From August 13 international discount bonds US9127963T44 (US_03_2101) of United States Department of the Treasury included in List T+ and Collateral List T+
- ▲ From August 13 trading in bonds KZ2C00004349 (KZIKb29) of Mortgage organization "Kazakhstan Mortgage Company" opens on KASE
- International bonds US912796TD16 (US_01_2008) of United States Department of Treasury <u>removed</u> from KASE official list due to circulation term expiry
- 17 issues of bonds of local executive authorities <u>included</u> in Government Securities sector of KASE Official List as of August 14
- From August 14 bonds KZ2P00006877 (MFOKb1) of Microfinance Organization OnlineKazFinance included in KASE official list by category "bonds" of alternative market

ISSUER NEWS AND ANNOUNCEMENTS

- ▲ KazAgroFinance on August 13 raises KZT635.2 mln on KASE by placing bonds KZ2C00006781 (KAFIb10)
- Baiterek Development <u>raises</u> KZT200.0 bn on KASE by placing bonds KZ2C00006815 (BTDVb5) with YTM of 6.0200 % APR on August 14
- ▲ Local administrations of 14 regions, cities of Nur-Sultan, Almaty and Shymkent raise KZT200.0 bn on KASE on August 14
- ▲ KazTransGas says Fitch Ratings affirmed ratings of the company, outlook "Stable"
- ▲ Halyk Savings Bank of Kazakhstan 1H & 2Q 2020 Results Conference Call helded on August 17
- KazAzot pays dividends on ordinary shares KZ1C00001395 (KZAZ) for 2019

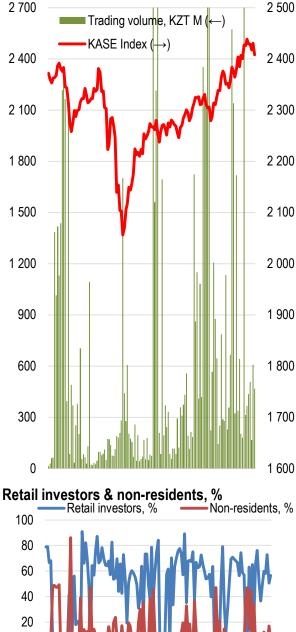
EQUITIES MARKET

FX MARKET

GLOBAL MARKETS

KASE Index dropped by 0.6% to 2,427.03 points over the week. The largest number of transactions among index shares – 872 – was made with KazTransOil's ordinary shares. The largest volume of trading was with securities of KAZ Minerals – KZT180.0 million (40.7% of the total volume of trading for the week).

KASE Index shares



| 03 | 14.08.2020 | Trends (%) | | |
|------------------|----------------------------------|------------|------|-------|
| | KASE Index | 2 427,03 | 0,6 | 0,0 |
| de | First class of liquidity | Price | ∆ 7d | Δ1m |
| est als of | Sberbank Russia | 1 390,5 | 7,4 | 13,6 |
| | KazTransOil | 800,0 | 4,2 | -4,2 |
| | Aeroflot | 496,0 | 3,9 | 4,1 |
| | KAZ Minerals | 2 949,9 | 1,2 | 10,3 |
| | Bank CenterCredit | 230,7 | 1,0 | 0,9 |
| | Halyk Savings Bank of Kazakhstan | 113,7 | 0,8 | -10,9 |
| 500 | Gazprom | 1 150,0 | 0,3 | -2,8 |
| | Bank of America Corporation | 11 198,0 | 0,0 | 11,4 |
| 100 | VTB Bank | 0,2 | 0,0 | 10,0 |
| | Kazakhtelecom | 26 701,0 | -0,0 | 5,5 |
| | Kazakhtelecom, preferred shares | 12 495,0 | -0,0 | 2,0 |
| 300 | NAC Kazatomprom | 5 927,0 | -0,1 | 5,3 |
| | KEGOC | 1 700,0 | -0,3 | -0,4 |
| 200 | Kcell | 2 530,0 | -0,4 | 0,8 |
| | Freedom Holding Corp. | 9 000,0 | -1,1 | 11,1 |
| | | | | |

Note: Index stocks are highlighted in green

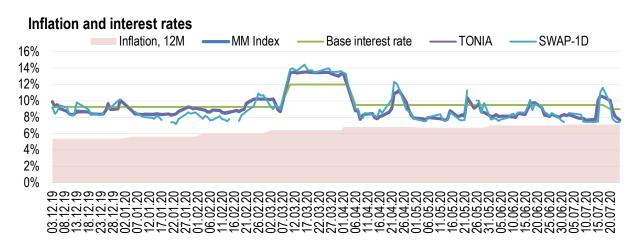
Five of eight shares of the KASE representative list closed at the end of the week in the red zone. Ordinary shares of KazTransOil grew most of all (+1.4% to KZT799.99) amid slight increase in oil prices this week. The most fall was seen on ordinary shares of KAZ Minerals closing the week at KZT2,949.90 (-3.22% at the end of the week). The price of the copper futures contract on the COMEX exchange over the week adjusted up by 1.5%, but since the second half of July it does not show attempts to reach new highs. The company's securities on the London Stock Exchange were trading at 563.40 British pence per share or KZT3,085.91 at the official rate of the National Bank as of August 14. This week, analysts of Halyk Finance lowered the recommendation from "Buy" to "Hold" as they did not observe any fundamental drivers of further growth of share prices. In the latest report KAZ Minerals: Production Results for Six Months of 2020 analysts note that the lockdown measures due to COVID-19 have not had a significant impact on production performance and it is likely that KAZ Minerals will be able to fulfill operating plans announced for the current year. The need to develop the capital-intensive Baimskaya field will put pressure on the company's financial indicators and significantly increase debt load.



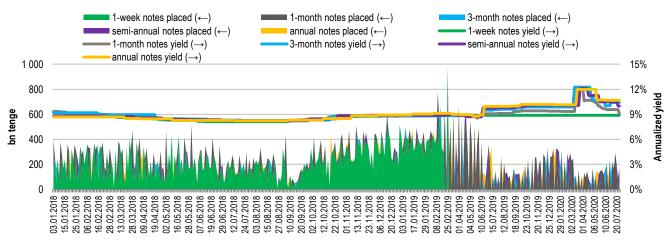
0

The yield of one-day repo transactions with government securities rose by 138 bps to 9.03% APR over the week amid slight weakening of the national currency. SWAP 1D USD rate was up 203 bps to 9.50% APR. The average amount of tenge liquidity raised for one day was KZT90.6 bn (-12.9% to last week).

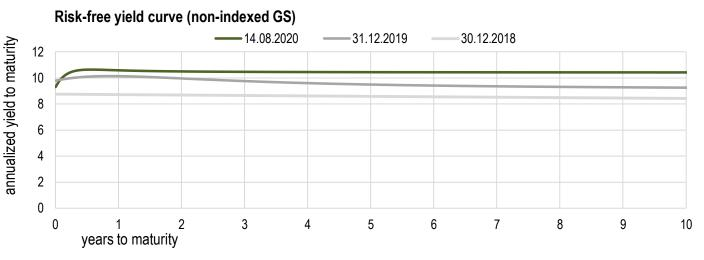
MONEY MARKET



Main Features of National Bank Notes Placements



* weighted average yield on all currency swap transactions with the US dollar.





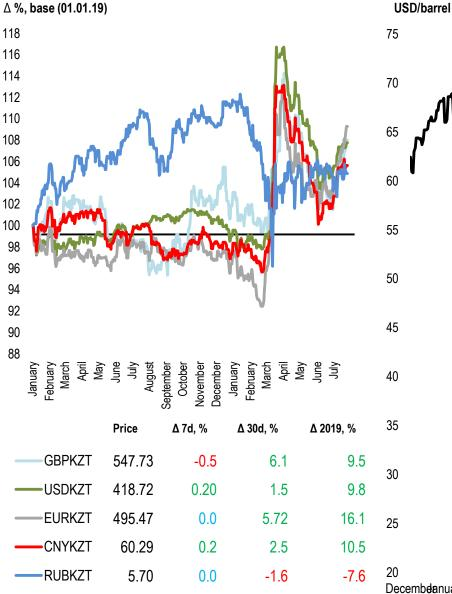
Brent oil

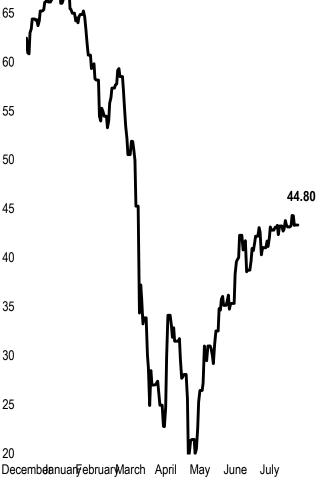
The tenge weakened against the US dollar by KZT0.85 to KZT419.02 by the end of the week. Total trading volume was US \$479.1 mln, which is by 25.2% less than the volume of the previous week.

Total number of transactions for buying and selling the U.S. dollar was 2,692 (-115 compared to the last week). The maximum transaction price this week is KZT419.18 per U.S. dollar, the minimum price is KZT417.90.

The tenge weakens against the US dollar despite rising oil prices and the strengthening of the Russian ruble during trading on the Moscow Exchange during the week. Oil prices this week were above US \$45 per barrel amid the decline in U.S. oil reserve. According to the U.S. Department of Energy, oil reserves for the week ended August 7th decreased by 4.5 million barrels. However, prices are holding back the deterioration of OPEC's forecast for global oil demand growth in 2020. Also, the pressure on the oil market is exerted by the forecast of oil demand from the International Energy Agency, which also lowered the estimate of global demand for "black gold" in 2020-2021. Meanwhile, the Russian ruble has strengthened by 0.47% to RUB73.3694 against the US dollar by 15:00 Nur-Sultan time. The Russian ruble rose by KZT0.0507 to KZT5.7595. The euro dropped by KZT3.16 to KZT492.14 against the tenge. The Chinese yuan rose by KZT0.3172 to KZ60.3722.

FX rates △ %, base (01.01.19)





Note: The chart and the table are based on the official market rates of the NBK. NBK rates may differ from KASE rates.



MONEY MARKET

FX MARKET


GLOBAL MARKET

| Global indices | | | | | | | | ities market | 14.08.2020 | | | |
|---|-------------------------------|---|------------|--------------|-------------------|------------|------------------|--------------|------------|-------------|-----------------------------------|-------------|
| Name | | Value- | 7-1 | Trend % | | Futures Na | Na | ame | Price | | end % | , |
| <u> </u> | S&P 500 | 3 372,85 | 7d 0,4 | 1m 4,5 | <u>1y</u> 18,4 | 7d | Oil | | 44,80 | 7d -0,4 | 1m 2,3 | 1y -23,1 |
| 0000 | Dow Jones | 27 931,02 | 0,4 0,5 | 4,5 3,9 | 9,2 | 0,5 1,7 | | | 44,00 | -0,4 0,2 | 2,3 | -23,1 |
| | RTS | 1 323,80 | 4,4 | 8,6 | 5,9 | · · · · | Natural ga | IS | 2,36 | 9,4 | 32,5 | 5,6 |
| | MICEX | 2 285,53 | 0,0 | 0,0 | 0,0 | | Copper | | 285,90 | -0,1 | -0,4 | 10,2 |
| | lang Seng | 25 183,01 | 3,3 | -1,2 | -1,2 | | Iron | | 901,50 | 4,8 | 3,6 | 24,3 |
| - | SS CSI 300 | 4 704,63 | -0,4 | -0,8 | 27,4 | · · · · | Gold | | 1 945,12 | -4,2 | 7,4 | 27,7 |
| 1.1.1.1 | Euro Stoxx 50 FTSEuroFirst | 3 305,05 2 655 50 | 1,4 | -2,2 | 0,7 | | Silver | | 26,09 | · · · · | 32,5 | 51,6 |
| | TSEUROFIRST | 3 655,50 6 090,04 | 1,1 0,7 | -3,0 -3,2 | -6,4 -13,8 | ו,5 1,5 | Wheat | | 500,00 | 1,8 | -9,2 | 6,6 |
| | (ASE | 2 427,03 | 0,7 0,6 | | 12,0 | ٦,٦ | | | | | | |
| <u> </u> | iomic calenda | | ,- | 1- | ,- | | | Currency | Fore | ecast | F | Previous |
| 08/19 | | ain: Consume | r price | e inde | x (CPI |) (YoY) (J | uly) | GBP | | 6% | | 0.6% |
| 08/19 European Union: Consumer price | | | | orice i | ndex (| CPI) (YoY |) (Julv) | EUR | | 4% | | 0.4% |
| 08/19 | | de oil reserves | | | | , (| , , - , , | USD | 0. | - , • | | -4.512M |
| | | | | | | | | | | | | |
| 08/20 | | Base lending rate of NBK Publication of the minutes of ECB meeting on monetary | | | | | | CNY | | | | 3.85% |
| 08/20 | Publication policy | n of the minu | ites o | f ECI | 3 mee | ting on m | onetary | EUR | | | | |
| 08/20 | USA: nun benefits | nber of initia | ıl app | olicati | ons fo | or unempl | oyment | USD | 89 | 93K | | 963K |
| 08/20 | Russia: G | DP (monthly) | (YoY) |) | | | | RUB | | | | -6.4% |
| Note: the calendar contains the most significant economic events of the current week according to KASE analysts opinion | | | | | | | | | | M – | billions millions thousands | |
| Kazakhstan statistics | | | | | | | Value | As | of | Begiı | nning 2019 | |
| Annual inflation | | | | | | | 7.1% | 08/0 | 1/20 | | 5.3% | |
| Gross international reserves of NBK, USD bn | | | | | | | 31,561 | 06/0 | 1/20 | | 30,927 | |
| Reserve money, KZT bn | | | | | | 8,428.3 | 06/0 | 1/20 | | 5,995.7 | | |
| Money supply, KZT bn | | | | | | | 22,438.2 | 06/0 | 1/20 | | 20,813.4 | |
| Kazakhstan credit ratings | | | | | | | | Rating | D |)ate | | Previous |
| S&P Global | | | | | | | | BBB- stable | 9/ | 10/18 | BBB | - stable |
| Moody's | | | | | | | Baa3 stable | • 07/ | 26/17 | Baa3 stable | | |
| Fitch Ratings | | | | | | | BBB stable | 09/ | 28/18 | BBB | stable | |
| | | | | | | | | | | | | |

10–14 August, 2020



CONTACT INFORMATION



The information contained therein was gathered by the employees of Kazakhstan Stock Exchange JSC (KASE). KASE does not guarantee the completeness and accuracy of the information contained in this report, as well as its reliability. Neither KASE, nor any of the employees are liable for any direct or indirect loss (damage) arising from the use of this report or information / analysis presented therein. KASE does not assume any responsibility to update this report on a regular basis or notify of all changes that have occurred.

KASE draws investors' attention to the following factors:

- 1. return on investment in financial instruments depends on a variety of market and non-market factors. In particular, the actual income of an investor may change depending on the fluctuations in interest rates, changes in taxation, FX movements, changes in quotations of securities, market indexes, changes in production and financial performance of companies, and other factors;
- previous results do not necessarily affect the future results with the future estimations based on the assumptions that may not materialize. The value of any investment or income may go down and up, as a result the investors might not receive the entire invested amount back. For the investments in non-universally recognized markets, the investors may experience various difficulties, including selling them or obtaining the reliable information about their value or the risks involved;
- 3. report does not take into account the individual financial characteristics and aims of those receiving it.

KASE recommends that the investors independently evaluate the feasibility of certain investments and strategies and encourages the investors to use the services of financial consultants.

KASE reserves all rights for the report. This analytical material can be copied and/or distributed in full or in part upon written permission of KASE